## Chapter: 2803 Higher Council for the Rights of Persons with Disabilities

Creation:	The Higher Council for the Rights of Persons with Disabilities was established under Disabled Persons Rights Law No. (31) for the year 2007. It was called " The Higher Council for Disabled Persons Affairs". In 2017, the Persons with Disabilities Rights Law No. (20) for the year 2017 was issued and by which the name of the Council was modified to "the Higher Council for the Rights of Persons with Disabilities" forming the institutional and legal umbrella for disabled persons in the Kingdom.
Vision :	" A community in which handicapped persons enjoying a sustainable decent life with effective participation based on fairness and equality".
Mission:	"Policy-making, planning, coordination, follow up and support for all exerted activities to serve the persons with disabilities by adopting the approach of management, partnership, good governance, accountability and transparency."

Legal Framework Law on the Rights of Persons with Disabilities No. (20) for the year 2017.

## Tasks of the Ministry / Department:

- Suggest the general policy for the rights of persons with disabilities and reach them to different services and submit it to the cabinet for approval after the Board of Trustees approval, it shall provide the necessary plans and programs for their implementation
- Propose laws and regulations related to the council's tasks.
- Provide technical support for government ministries and entities and national institutions in setting their strategies, plans and programs to ensure their coverage of handicapped persons rights
- Coordinate with government ministries and entities and national institutions to identify the roles and specializations in the field of disability and methods of information and expertise exchange to realize integrated efforts
- Follow up and monitor related authorities application of the provisions of this law and relevant national strategies and persons with disabilities rights agreement
- Monitor the conditions of persons with disability and their rights on the national level and verify the individual and institutional complaints related to discrimination according to disability
- Issue the standards stipulated in this law and hold training thereof and control the adherence of authorities concerned with their application
- Conduct comprehensive and specialized studies and surveys of persons with disabilities and evaluate provided services and their accessibility in coordination with concerned authorities
- Conclude agreements and memos of understanding with government and non-government authorities and follow up their implementation
- Form permanent and temporary committees and approve the results of their work and identify the bonuses of their members as per the effective legislations

## Ministry/Department Contribution to the Achievement of the National Objectives:

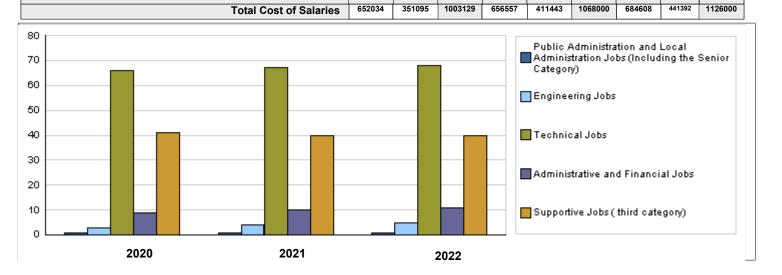
- Respect the rights of persons with disabilities and their inherited dignity and their freedom of choice and individual independence
- Involving persons with disabilities and their organizations in drawing up policies, plans and programs and decision making
- Non-discrimination against persons with disabilities according to disability, or as a result to it.
- Inclusion of persons with disabilities and accepting them in all spheres of life, as part of human diversity
- Including the rights and issues of persons with disabilities in the national plans, programs, strategies and policies and in the general budget of the state.
- Equality between man and woman with disabilities in terms of rights and duties
- Equal opportunities for persons with disabilities
- Guarantee the rights of children with disabilities and develop their capacities and improve their skills and promote their integration and participation in society
- Ensure the provision of easy and rational arrangements and accessibility and comprehensive design for persons with disabilities as considered the necessary requirements for them to practice their rights and freedoms

## Major Issues and Challenges which face the Ministry / Department:

- Technical challenges: lack of qualified staff to implement the obligations of the law, and the need to attract specialized expertise to implement these obligations.
- Challenges in communication and coordination: partners resistance to accept the transfer of services files provided by the council, the obstacles to coordination with the main partners and the extent of their response to preparing and developing work plans and their implementation and providing the necessary financial allocations in coordination with the council.
- Financial challenges: the limited financial resources necessary to implement the obligations and functions stipulated in the law, the linkage of financing projects with donors in preparing the ten-year priority plans for the work of the Council, and the linkage of coordination with donors with the foundations and instructions of the Ministry of Planning and International Cooperation.

## CHAPTER : 2803 Higher Council for the Rights of Persons with Disabilities

Strate	gic	Objectiv	ves and Performa	nce Ir	ndicato	rs of th	e Minis	stry / D	epart	ment	t	
				Base	Value	Actual Value	Target Value	Preliminar Self Evaluatior		Tar	get Valu	Ð
Strategic Objective		Perform	ance Indicator	year	Value	2020	2021	2021	202	22	2023	2024
1 - To monitor the conditions and rights of	a	ind violatior		2018	75	250	250	190	20		200	200
persons with disabilities on the national level		riolations	lealt complaints and / or	2018	75	250	250	190	19		190	190
	p ti	lans with pa	of achieved executive artners in implementing f law No.(20) for the	2018	0	%40	%10	%10	%1	0	%10	%10
2 - Provide facilitative arrangements to ensure accessability to persons with disabilities	rrangements to ensure infrastructu ccessability to persons with disabil		of achievement in the e to issue ID for persons ies ( e-systems,	2018	%30	%30	%100	%80	%10	00	-	-
	2   a p	<ul> <li>instructions)</li> <li>Percentage of providing arrangements in BRT stations and parks as per the special building code</li> </ul>		2018	0	%20	%40	%80	80 %100		-	-
	3 Number of in programs in		mplemented training the field of persons with ccessibility	2018	10	13	10	15	15	5	15	15
3 - Develop accreditation standards to ensure the quality of services	p	repared to	accredited residents grant accreditation for ation institutions	2018	13	18	15	18	15	5	15	15
provided for persons with disabilities	0	btain accre		2018	0	3	5	5	5		5	5
	fi		raining programs in the lards issued by the	2018	6	1	3	2	3		3	3
4 - To raise awareness of rights approach	tı		accredited manual for nalists on rights	2018	4	1	5	1	5		5	5
	fo		raining programs held s in the field of rights	2018	10	6	10	13	10	)	10	10
			Number of Staff o	of the	Ministr	y / Dep	artmer	nt		-		
Group			Job		2020			2021			Prelimin 2022	-
•				Male	Female	Total	Male	Female	Total	Male	e Female	Total
Public Administration and L Administration Jobs (Includi Category)		Senior	Secretary General	1	0	1	1	0	1	1	0	1
Engineering Jobs			Civil Engineer, softwares, electricity	2	1	3	3	1	4	4	1	5
Technical Jobs	Technical Jobs Manag Specia		Manager, Legal, Specialist, Programmer	44	22	66	41	26	67	41	27	68
	Accountant Administrat		Section Head, Accountant, Administrative	7	2	9	6	4	10	7	4	11
Supportive Jobs ( third cate	gory)		Typist, Telephone Operator, Office Boy, Driver	24	17	41	24	16	40	23	17	40



. Driver

Total

	Key Information of the Ministry / Department										
No.	Description	2018	2019	2020	2021	2022					
1	The North Liaison Office based in Irbid governorate.	1	1	1	1	1					
2	The South Liaison Office based in Karak governorate.	1	1	1	1	1					
3	The Center Liaison Office based in Amman.	1	1	1	1	1					

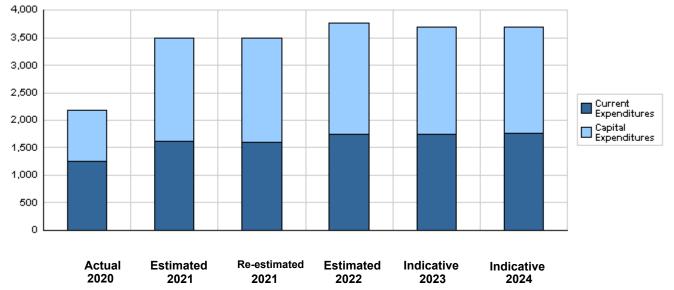
## Overall Summary of Expenditures for Chapter 2803- Higher Council for the Rights of Persons with Disabilities

## for the Years 2020 - 2024

			1	[	1	r	
		Actual	Estimated	Re-estimated	Estimated	Ind	icative
	Description	2020	2021	2021	2022	2023	2024
Group		Current E	Expenditures		,		
2111	Salaries, Wages and Allowances	855,763	888,500	886,000	966,000	979,000	992,000
2121	Social Security Contributions	147,366	182,500	182,000	160,000	148,000	150,000
2211	Use of Goods and Services	165,845	239,000	239,000	261,000	262,000	263,000
2821	Other Current Expenditures	83,969	301,000	301,000	350,000	350,000	350,000
	Total current expenditures	1,252,943	1,611,000	1,608,000	1,737,000	1,739,000	1,755,000
		Capital E	xpenditures	1		1	
2211	Use of Goods and Services	405,164	1,242,000	1,242,000	1,223,000	1,303,000	1,303,000
2822	Other Capital Expenditures	86,775	195,000	195,000	290,000	220,000	195,000
3112	Devices, Machinery and Equipment	16,290	27,000	27,000	107,000	27,000	27,000
3113	Other Fixed Assets	15,000	20,000	20,000	0	0	0
3141	Lands	404,058	405,000	405,000	405,000	405,000	405,000
	Total capital expenditures	927,287	1,889,000	1,889,000	2,025,000	1,955,000	1,930,000
	Treasury	927,287	1,889,000	1,889,000	2,025,000	1,955,000	1,930,000
	Total current and capital expenditures	2,180,230	3,500,000	3,497,000	3,762,000	3,694,000	3,685,000

(Thousands of JDs)

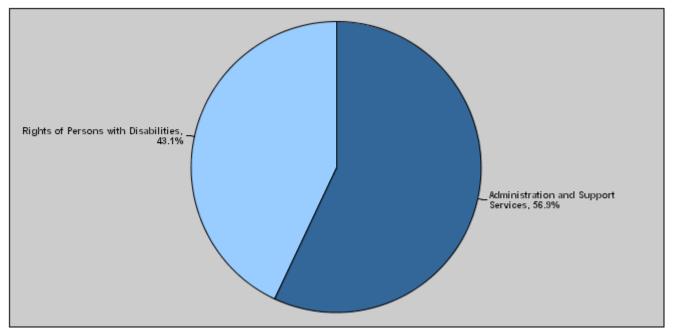
Graph of the current and capital expenditures for the years 2020 - 2024



## Budget of Chapter 2803 - Higher Council for the Rights of Persons with Disabilities For the Year 2022 Distributed According to Program

				(In JDs)
Prog.	Description	Current	Capital	Total
-		Expenditures	Expenditures	Expenditures
6301	Administration and Support Services	1,737,000	405,000	2,142,000
6303	Rights of Persons with Disabilities	0	1,620,000	1,620,000
	Total	1,737,000	2,025,000	3,762,000

## Total Expenditures for the Year 2022 Distributed According to Programs



## Estimated Allocations for Females distributed according to Programs for the Years 2020 - 2024

	Program	2020	2021	2022	2023	2024
6301	Administration and Support Services	413000	529000	532000	565000	571000
	Total	413000	529000	532000	565000	571000

# Budget Chapter 2803 - Higher Council for the Rights of Persons with Disabilities Distributed According to the Program

#### 6301 Administration and Support Services Program

#### Objective of the program :

Support the Council's directorates and units in realizing their goals.

The strategic objective related to the program :

To enhance the institutional capacities of the Higher Council for Persons with Disabilities rights

Directorates associated with the program :

- Financial Affairs & Supplies Directorate.

- Admininstrative Affairs Directorate.

- E-transformation Unit.
- Internal Control Unit.

Services provided by the program :

- Provide appropriate work environement.

- Develop and modernize the computerized systems.

- Staff training.

Staff working in the program :

The program is implemented through a functional staff in 2021 estimated with (109) staff, including (64) males and (45) females .

		Key Perfo	rmanc	e Indica	tors for P	rogra	am				
	Performance Measurement Indicator		Base	Value	Actual value		get lue	Preliminary S Evaluation		Target V	alue
			Year		2020	20	21	2021	2022	2023	2024
	training programs to build their capacities.			22	50	10	00	100	100	100	100
2 Nur	mber of complaints and/ or violations d	ealt with	2018	1	3	2	2	2	2	2	2
	Appropriations Of Adm	inistration and Su	pport Sei	vices Progr	am  as Per Ac	tivities	and Pr	ojects.			(In JDs)
		Actual	Es	timated	Re-estin	nated	Es	stimated		Indicativ	e
	Activities and Projects	2020	:	2021	2021	1		2022	2023		2024
Current I	Expenditures	1,252,943	1,611	1,000	1,608,000	)	1,73	7,000	1,739,000	1,7	55,000
601	Administrative and support services	1,252,943	1,611	1,000	1,608,000	)	1,73	7,000	1,739,000	1,7	55,000
Capital E	xpenditures	419,058	425,0	000	425,000		405,	000	405,000	405	5,000
001	Purchase of a building for the Higher Council for the Rights of Persons with Disabilities	419,058	425,0	000	425,000		405,	000	405,000	40	5,000
	Program / Treasury	419,058	425,0	000	425,000		405,	000	405,000	405	5,000
	Total Program	1,672,001	2,036	6,000	2,033,000	)	2,14	2,000	2,144,000	2,1	60,000

Program

### 6303 Rights of Persons with Disabilities Program

#### Objective of the program :

Respect the rights, inherent dignity, freedom of choice and individual independence of handicapped persons.

#### The strategic objective related to the program :

To monitor the conditions and rights of persons with disabilities on the national level

#### Directorates associated with the program :

- Independent Living Directorate.
- Integral Education Directorate.
- Accreditation Directorate.
- Monitoring & Tracking Directorate.
- Policies and Institutional Development Directorate.
- Communication and Media Unit.
- International Cooperation Unit.
- Liaison Offices.

#### Services provided by the program :

- Develop the policies relating to the persons with disabilities.
- Prepare a report of the position of persons with disabilities in Jordan.
- Qualify valuers for accrediting persons with disabilities institutions.
- Prepare standards for educational diagnosis of persons with disabilities
- Prepare and follow up the implementation of independent living plan and accommodation system allowances.
- Build the journalists capacities to handle the disability issues.

#### Staff working in the program :

The program is implemented through a functional staff in 2021 estimated with (13) staff, including (11) males and (2) females .

		Key Perfo	rmanc	e Indica	tors for P	rogra	m				
	Performance Measurement Indicator	t	Base	Value	Actual value	Targ Valu		iminary Se valuation	lf	Target V	alue
			Year		2020	202	21	2021	2022	2023	2024
1	Number of held training programs for jou field of law approach.	rnalists in the	2018	4	5	5		1	5	5	5
2	Number of held training awareness programs in the field of persons with disabilities rights law		2018	10	10	10		15	10	10	10
3	Number of training courses in the field of issued standards		2018	6	1	3		1	3	3	3
4	Number of held training programs in the with disabilities accessibility	-	2018	10	6	10		10	10	10	10
5	Number of accredited residents prepared accreditation to special education institut		2018	13	15	15	<b>j</b>	0	15	15	15
	Appropriations Of Ri	ghts of Persons wi	th Disabil	ities Progra	m as Per Activ	vities an	d Projects.				(In JDs)
		Actual	Es	timated	Re-estin	nated	Estim	ated		Indicativ	e
	Activities and Projects	2020		2021	2021	1	202	2	2023		2024
Curre	ent Expenditures	0	0		0	(	0	0	)	0	
Capit	al Expenditures	508,229	1,464	4,000	1,464,000	)	1,620,00	0 1	,550,000	1,5	25,000
00	7 Promoting the rights of persons with disabilities	508,229	1,464	4,000	1,464,000	)	1,500,00	0 1	,500,000	1,5	00,000
70	1 Conducting survey for status of disability in Kora province / Irbid governorate	0	0		0		120,000	Ę	50,000	25,	000
	Program / Treasury	508,229	1,464	4,000	1,464,000	)	1,620,00	0 1	,550,000	1,5	25,000
	Total Program	508,229	1,464	4,000	1,464,000	)	1,620,00	0 1	,550,000	1,5	25,000

# Capital Expenditures Distributed According to Governorates

Ch	apter: 2803 Higher Council for the Rights of Per	sons with Disabilitie	es s	( In JDs
		Estimated	Indicative	Indicative
	Governorate	2022	2023	2024
21	Irbid Governorate	120,000	50,000	25,000
22	Mafraq Governorate	0	0	0
23	Jerash Governorate	0	0	0
24	Ajloun Governorate	0	0	0
31	The Capital Governorate	0	0	0
32	Balqa' Governorate	0	0	0
33	Zarqa Governorate	0	0	0
34	Ma'daba Governorate	0	0	0
41	Karak Governorate	0	0	0
42	Ma'an Governorate	0	0	0
43	Tafileh Governorate	0	0	0
44	Aqaba Governorate	0	0	0
	Tota	al 120,000	50,000	25,000

## Chapter: 2803 Higher Council for the Rights of Persons with Disabilities

Curre	nt Act	ivities Appropriations According to Pro	gram					
			Actual	Estimated	Re-estimated	Estimated	Indicative	Indicative
Prog.		Activites	2020	2021	2021	2022	2023	2024
6301	601	Administrative and support services	1252943	1611000	1608000	1737000	1739000	1755000
		Total of Program	1252943	1611000	1608000	1737000	1739000	1755000
		Total	1252943	1611000	1608000	1737000	1739000	1755000

Capita	al Pro	jects Appropriations According to Prog	ram					
			Actual	Estimated	Re-estimated	Estimated	Indicative	Indicative
Prog.		Projects	2020	2021	2021	2022	2023	2024
6301	001	Purchase of a building for the Higher Council for the Rights of Persons with Disabilities	419058	425000	425000	405000	405000	405000
		Total of Program	419058	425000	425000	405000	405000	405000
6303	007	Promoting the rights of persons with disabilities	508229	1464000	1464000	1500000	1500000	1500000
	701	Conducting survey for status of disability in Kora province / Irbid governorate	0	0	0	120000	50000	25000
		Total of Program	508229	1464000	1464000	1620000	1550000	1525000
		Total	927287	1889000	1889000	2025000	1955000	1930000

# Overall Summary of Current Expenditures for the Years 2020 - 2024

Group	ltem	Description	Actual	Estimated	Re-estimated		Indicative	Indicative
			2020	2021	2021	2022	2023	2024
21		Compensations of Employees						
2111		Salaries, Wages and Allowances						
	102	Unclassified Employees	157214	156000	154000	157000	159000	161000
	103	Comprehensive Contract Employees	105879	120000	120000	124000	126000	128000
	105	Personal Cost of Living Allowance	162018	152000	152000	165000	167000	169000
	106	Family Cost of Living Allowance	13051	13000	13000	16000	17000	17000
	110	Overtime Allowance	0	0	0	15000	15000	15000
	111	Additional Allowance	131477	159000	159000	166000	168000	170000
	112	Other Allowances	88179	89500	89000	90000	90000	90000
	113	Transportation Allowance	17810	20000	20000		22000	23000
	114	Transport Allowance	12130	19000	19000		21000	22000
	116	Employees' Bonuses	106995	100000	100000	115000	115000	115000
	120	Contract Employees	61010	60000	60000	77000	79000	82000
		Total	855763	888500	886000	966000	979000	992000
2121		Social Security Contributions						
	301	Social Security	147366	182500	182000	160000	148000	150000
		Total	147366	182500	182000	160000	148000	150000
22		Use of Goods and Services						
2211		Use of Goods and Services						
	201	Rents	51114	36000	36000	36000	36000	36000
	202	Telecommunications Services	8305	14000	14000	9000	9000	9000
	203	Water	664	5000	5000	5000	5000	5000
	204	Electricity	25021	79000	79000	88000	89000	90000
	205	Fuels	23513	29000	29000	19000	19000	19000
	206	Maintenance of Machines, furniture and accessories	2050	5000	5000	5000	5000	5000
	207	Maintenance of vehicles, equipment and accessories	7595	6000	6000	6000	6000	6000
	208	Repair and maintenance of buildings and accessories	3677	5000	5000	6000	6000	6000
	209		3197	10000	10000	8000	8000	8000
	211	Cleaning services and supplies including cleaning contracts	18637	13000	13000	25000	25000	25000
	212	Insurance	2722	5000	5000	5000	5000	5000
	213	Official Travel Missions	9315	18000	18000	25000	25000	25000
	214	Goods and services expenses	10035	14000	14000	24000	24000	24000
			165845	239000	239000	261000	262000	263000
28		Other Expenditures						
2821		Other Current Expenditures						
	303	Scientific scholarships and training courses	0	8000	8000	10000	10000	10000
	305	Non-Employees' Bonuses	83969	293000	293000	340000	340000	340000
		Total	83969	301000	301000	350000	350000	350000
		Total of Chapter		1611000	1608000	1737000	1739000	1755000

## Current Expenditures According to Program and Activities for the Years 2020 - 2024

Chapter : 2	803 - Higher Council for the R	ights of Pe	ersons with Disabilities
Drogram : 6	301 - Administration and Supr	ort Sorvic	206

Progra	am :	6301 - Administration and Suppor	t Services					•
Activit	ty :	601 - Administrative and supp	ort service	s				
Group	ltem	Description	Actual 2020	Estimated 2021	Re-estimated 2021	Estimated 2022	Indicative 2023	Indicative 2024
21		Compensations of Employees						
2111		Salaries, Wages and Allowances						
	102	Unclassified Employees	157214	156000	154000	157000	159000	161000
	103	Comprehensive Contract Employees	105879		120000	124000	126000	128000
	105	Personal Cost of Living Allowance	162018	152000		165000	167000	169000
	106	Family Cost of Living Allowance	13051	13000		16000	17000	17000
	110	Overtime Allowance	0	0		15000	15000	15000
	111	Additional Allowance	131477	159000		166000	168000	170000
	112 113	Other Allowances Transportation Allowance	88179 17810	89500 20000		90000 21000	90000	90000 23000
	113	Transport Allowance	12130					23000
	116	Employees' Bonuses	106995			115000	115000	115000
	120	Contract Employees	61010					82000
		Total	855763	888500	886000	966000	979000	992000
2121		Social Security Contributions						
	301	Social Security	147366	182500	182000	160000	148000	150000
	001	Total	147366	182500	182000	160000	148000	150000
22		Use of Goods and Services						
		Use of Goods and Services						
2211								
	201	Rents	51114			36000	36000	36000
	202 203	Telecommunications Services Water	8305			9000 5000		9000 5000
	203	Electricity	664 25021	5000 79000		88000	5000 89000	90000
	204	Fuels	23513			19000	19000	19000
	200	001 Heating	13915			10000	10000	10000
		002 Saloon vehicles	9598	11000		9000	9000	9000
	206	Maintenance of Machines, furniture and accessories	2050	5000	5000	5000	5000	5000
		Maintenance of vehicles, equipment and accessories	7595				6000	6000
		accessories	3677			6000		6000
	209	Stationery, Publications and Office Supplies					8000	8000
	211	Cleaning services and supplies including cleaning contracts	18637	13000	13000	25000	25000	25000
	212	Insurance	2722	5000	5000	5000	5000	5000
	213	Official Travel Missions	9315					25000
	214	Goods and services expenses	10035	14000				24000
		001 Events and hospitality	1075	3000	3000	3000	3000	3000
		008 Advertisements and subscriptions	5259	5000	5000	5000	5000	5000
		013 Services, security and guarding contracts	2751	4000	4000	4000	4000	4000
		121 Administrative expenses	950	2000	2000	2000	2000	2000
		164 Tips for the distinguished handicapped persons	0	0	0	10000	10000	10000
		Total	165845	239000	239000	261000	262000	263000
28		Other Expenditures						
2821		Other Current Expenditures		+				
2021	303	Scientific scholarships and training course	<b>a</b> n	8000	8000	10000	10000	10000
	305	Non-Employees' Bonuses	au 83969			340000	340000	340000
	305	000 Non-employees' bonuses	83969	293000	293000	100000	100000	100000
		015 Purchasing signal sign language interpreter services		0	0	240000	240000	240000
	L	Total	83969	301000	301000	350000	350000	350000
		Total of Activity	1252943	1611000		1737000	1739000	1755000
		Total of Program	1252943	1611000	1608000	1737000	1739000	1755000
		Total of Chapter	1252943	1611000	1608000	1737000	1739000	1755000

# Overall Summary of Capital Expenditures for the Years 2020 - 2024

Group	ltem	Description	Actual 2020	Estimated 2021	Re-estimated 2021	Estimated 2022	Indicative 2023	Indicative 2024
		Expenditures						
22		Use of Goods and Services						
2211		Use of Goods and Services						
	510	Buildings and facilities repair and maintenance	61494	80000	80000	25000	25000	25000
	512	Operating and Sustaining Expenditures	343670	1162000	1162000	1198000	1278000	1278000
	1	Total	405164	1242000	1242000	1223000	1303000	1303000
28		Other Expenditures						
2822		Other Capital Expenditures						
	504	Studies, Research and Consultations	86775	195000	195000	290000	220000	195000
	1	Total	86775	195000	195000	290000	220000	195000
		Fixed Assets						
31		Non-financial Assets						
3112		Devices, Machinery and Equipment						
	505	Equipment, Machines and Devices	16290	27000	27000	27000	27000	27000
	506	Vehicles and Equipment	0	0	0	80000	0	0
		Total	16290	27000	27000	107000	27000	27000
3113		Other Fixed Assets						
	511	Equipping and furnishing	15000	20000	20000	0	0	0
	1	Total	15000	20000	20000	0	0	0
3141		Lands						
	507	Lands	404058	405000	405000	405000	405000	405000
		Total	404058	405000	405000	405000	405000	405000
		Total of Chapter	927287	1889000	1889000	2025000	1955000	1930000

## Capital Expenditures According to Program and Projects for the Years 2020 - 2024

Chapter: 2803 Higher Council for the Rights of Persons with Disabilities

Pro	ogram	6301 Administration and Support Servi	ces					
Pr	roject	001 Purchase of a building for the Hig	her Council f	or the Rights	of Persons	with Disabilit	ies	
Fund	Sourc	e102001 Capital (Treasury)						
Group	item	Description	Actual 2020	Estimated 2021	Re-estimated 2021	Estimated 2022	Indicative 2023	Indicative 2024
31		Non-financial Assets						
3113		Other Fixed Assets						
	511	Equipping and furnishing						
	006	Furnishing and equipping the buildings and facilities	15000	20000	20000	0	0	0
		Total of Item	15000	20000	20000	0	0	0
3141		Lands						
	507	Lands						
	002	Purchasing buildings	404058	405000	405000	405000	405000	405000
		Total of Item	404058	405000	405000	405000	405000	405000
		Total of Project / Treasury	419058	425000	425000	405000	405000	405000
		Total of Program	419058	425000	425000	405000	405000	405000

## Capital Expenditures According to Program and Projects for the Years 2020 - 2024

Chapter: 2803 Higher Council for the Rights of Persons with Disabilities

	ogram							( IN JL
	oject		th disabilitio	es				
und	Sourc	e102001 Capital (Treasury)						
Group	item	Description	Actual 2020	Estimated 2021	Re-estimated	Estimated	Indicative 2023	Indicati 2024
22		Use of Goods and Services						
2211		Use of Goods and Services						
	510	Buildings and facilities repair and maintenance						
	009	Buildings repair and renovation	61494	80000	80000	25000	25000	25000
		Total of Item	61494	80000	80000	25000	25000	25000
	512	Operating and Sustaining Expenditures						
	006	Devices, tools and equipment maintenance	4218	5000	5000	5000	5000	5000
	008	Qualification and training expenses	19894	0	0	0	0	0
	011	Capacity building expenses	5328	0	0	0	0	0
	015	Operating systems and software	17797	18000	18000	15000	15000	15000
	017	Promotion, advertising and awareness	12548	65000	65000	45000	45000	45000
	032	Conferences, celebrations and workshops	3064	26000	26000	26000	26000	26000
	034	Support to existing and new initiatives	18860	530000	530000	850000	930000	930000
	035	Technical and administrative support	26983	0	0	0	0	0
	036	Computerization and automation operations	29517	35000	35000	35000	35000	35000
	102	expenses Support to sport activities of the persons with disabilities	40000	40000	40000	40000	40000	40000
	104	Support speech training	5988	12000	12000	12000	12000	12000
	115	Purchasing services of sign language	82298	0	0	0	0	0
	153	interpreters Support the implementation of strategic plans	77175	431000	431000	170000	170000	170000
		Total of Item	343670	1162000	1162000	1198000	1278000	1278000
20		Other Expenditures	545070	1102000	1102000	1130000	12/0000	1270000
28		-						
2822	504	Other Capital Expenditures Studies, Research and Consultations						
	007	Institutional work development studies	13379	35000	35000	25000	25000	25000
	009	Statistical surveys studies	3030	35000	35000	25000	25000	25000
	013	Legal consultations		45000	45000	40000	40000	40000
	013	Purchasing consultation services	8105			80000	80000	
	027	-	62261	80000 195000	80000			80000
		Total of Item	86775	195000	195000	170000	170000	170000
31		Non-financial Assets						
3112	505	Devices, Machinery and Equipment Equipment, Machines and Devices						
	505					4.5000	1.5000	
	001	Computers and accessories	14472	15000	15000	15000	15000	15000
	003	Office supplies and equipment	1818	12000	12000	12000	12000	12000
		Total of Item	16290	27000	27000	27000	27000	27000
	506	Vehicles and Equipment			-		-	-
	001	Saloon cars	0	0	0	80000	0	0
		Total of Item	0	0	0	80000	0	0
		Total of Project / Treasury	508229	1464000	1464000	1500000	1500000	1500000
Pr	oject	701 Conducting survey for status of dis	sability in K	ora province	/ Irbid gover	norate		
	-	ce102001 Capital (Treasury)						
		Description	Actual	Estimated	Re-estimated	Estimated	Indicative	Indicat
iroup	item		2020	2021	2021	2022	2023	2024
28		Other Expenditures						
2822		Other Capital Expenditures						
	504	Studies, Research and Consultations						
	009	Statistical surveys studies	0	0	0	120000	50000	25000
		Total of Item	0	0	0	120000	50000	25000
		Total of Project / Treasury	0	0	0	120000	50000	25000
		Total of Program	508229	1464000	1464000	1620000	1550000	1525000