Chapter: 1603 Investment Commission

Creation: The Investment Commisson was established as per investment law No. (30) of 2014 due to the

cancellation of Jordan Investment Board, changing the name of the Development Zones and Free Zones Commission and transferring the marketing and promotion program in the Jordan Enterprise

Development Corporation to it under the Restructuring of Institutions and Government

Departments Law, No. (17) for the year 2014.

Vision: Excellence in stimulating investments and contributing to economic growth through the value of

investments which is calculated in economic growth rate and dublicating the value of investment

by measuring the change rate in investment size.

Mission: A government commission which stimulates and encourages investments in the Kingdom through

keeping up with and developing the infrastructure and promoting investment opportunities and exports to increase the effectiveness of local and foreign investments and ensure the financial

sustainability.

Legal Framework: Investment Law no.(30) for the year 2014 and Law No. (17) for 2014 Government Departments

and Institutions Restructure Law.

Tasks of the Ministry / Department:

 Regulate and develop the provisions of developmental areas and free zones in the kingdom to serve the national economy and monitor their application.

- _ Set, implement and promote plans and programs to stimulate local and foreign investments
- Introduce the investment opportunities in the kingdom, provide data and information for investors, issue manuals and prepare related studies
- Establish commmercial centers and representation offices, holding exhibitions, opening markets, organizing commercial delegations to promote and market the national products and develop the national exports and encourage investment
- Take the appropriate decisions on the local and foreign private and public institutions requests to establish commercial and industrial exhibitions in the Kingdom and control them, provided that the president of the Commission shall identify the terms, conditions and provisions as per instructions issued for this end

Ministry/Department Contribution to the Achievement of the National Objectives:

- Create attractive investment environment capable to attract foreign capitals and encourge local investments.
- _ Improve the level of services provided for citizens and fairness in their distribution

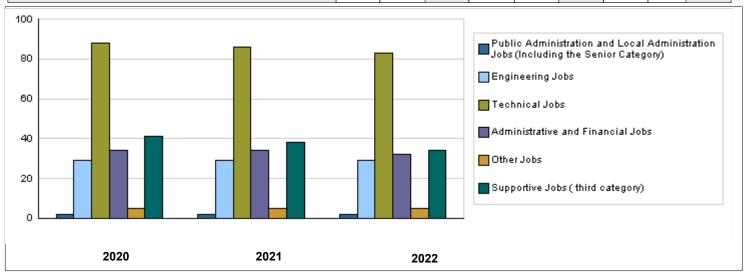
Major Issues and Challenges which face the Ministry / Department:

- _ The Commission is subject to government regulations and is not entirely independent which make it weak in its rapid response to work requirements.
- Limited financial resources which affect the potential for achieving the required level for attracting, encouraging and sustaining investments
- _ Unify the definitions of investment indicators and rates of their measurement, the need for large effort to provide investmetn-related data reaching the level of decision management
- Interference of procedures and correlation of investor services with a big number of partners
- **_** The overlapping of the Commission tasks related to exports promotion with number of other institutions

CHAPTER: 1603 Investment Commission

Strate	Strategic Objectives and Performance Indicators of the Ministry / Department											
Strategic Objective		Performance Indicator	Base year	Value	Actual Value	Target Value	Preliminary Self Evaluation		arget Valu			
		T OTTOTTINGTOO THATOURO	you		2020	2021	2021	2022	2023	2024		
1 - To enhance the institutional capacity towards excellence		Percentage of Commission's services automation project achivement	2016	60%	74%	100%	85%	-	-	-		
	2	Percentage of achievement in electronic transformation projects	2016	35%	81%	80%	85%	-	-	-		
2 - To increase the effectiveness of	1	Jordan's rank in business practice easiness report	2016	110/189	75/189	75/189	73/189	-	-	-		
investment environment	2	Jordan's rank in the global competitiveness report	2016	64/140	70/140	65/140	70/140	-	-	-		
	3	Volume of investments benefiting from investment law (billion JDs)	2016	1.5	0.6	1.2	0.5	-	-	-		
		Required time for investor in the window to end registration and licensing process (working days)	2016	5	4	2	2.5	-	-	-		
3 - To promote and	1	Number of targeted markets	2016	5	3	15	7	-	-	-		
develop the national exports	2	Percentage of increase in customer satisfaction	2016	10%	5%	5%	10%	-	-	-		

Number of Staff of the Ministry / Department											
Group	Job		2020			2021			Preliminary 2022		
·		Male	Female	Total	Male	Female	Total	Male	Female	Total	
Public Administration and Local Administration Jobs (Including the Senior Category)	Supervisory and Leadership Jobs	2	0	2	2	0	2	2	0	2	
Engineering Jobs	Engineer	13	16	29	13	16	29	13	16	29	
Technical Jobs	Technical Jobs	63	25	88	64	22	86	61	22	83	
Administrative and Financial Jobs	Administrative and Financial Jobs	18	16	34	18	16	34	16	16	32	
Other Jobs	Other Jobs	1	4	5	1	4	5	1	4	5	
Supportive Jobs (third category)	Support Employee (Driver, Office Boy)	36	5	41	34	4	38	30	4	34	
	Total	133	66	199	132	62	194	123	62	185	
	Total Cost of Salaries	1911818	948721	2860539	1924887	904113	2829000	0	0	0	



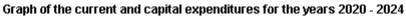
	Key Information of the Ministry / Department							
No.	Description							
NO.	•							
1	Promoting Jordan as per sectors and implement promotional and advertisment campagins in coordination with public and private sectors							
2	Modernize promotional programs for the local investors, prepare reports on the interests of potential investors and introduce privilages and business environement.							
3	Organizing induction programs and site visits for foreign investors and delegations coming to the Kingdom online.							
4	Prepares reports on economic and investment relations between Jordan and a number of Arab and European countries and some countries of investment significance							
5	Study the competitive advantage of the Governorates.							
6	Establish database for strategic projects which is investment opportunities for VIP investors							
7	Preparing a (Country Report) including the countries of the European Union, Russia, China, India, USA, the Arab Gulf states, Maghreb, Africa, Turkey and some East Asian countries.							

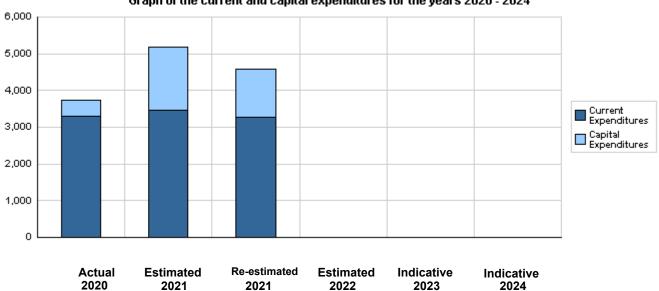
Overall Summary of Expenditures for Chapter 1603- Investment Commission for the Years 2020 - 2024

(In JDs)

		Actual	Estimated	Re-estimated	Estimated	Ind	icative
	Description	2020	2021	2021	2022	2023	2024
Group		Current I	Expenditures		<u> </u>		
2111	Salaries, Wages and Allowances	2,566,329	2,695,000	2,550,000	0	0	0
2121	Social Security Contributions	294,210	314,000	279,000	0	0	0
2211	Use of Goods and Services	268,002	275,000	273,000	0	0	0
2821	Other Current Expenditures	169,262	180,000	180,000	0	0	0
	Total current expenditures	3,297,803	3,464,000	3,282,000	0	0	0
		Capital E	xpenditures				
2211	Use of Goods and Services	374,779	1,598,000	1,205,000	0	0	0
2822	Other Capital Expenditures	56,417	40,000	35,000	0	0	0
3112	Devices, Machinery and Equipment	15,884	90,000	55,000	0	0	0
	Total capital expenditures	447,080	1,728,000	1,295,000	0	0	0
	Treasury	447,080	1,728,000	1,295,000	0	0	0
	Total current and capital expenditures	3,744,883	5,192,000	4,577,000	0	0	0

(Thousands of JDs)





Budget Chapter 1603 - Investment Commission Distributed According to the Program

6581 Administration and Support Services Program

Objective of the program:

To improve the administrative capacities, update the Commission's regulations and instructions, and update the strategic and action plan to ensure effective and distinguished implementation to realize the Commisson's goals and implement its tasks.

The strategic objective related to the program:

To enhance the institutional capacity towards excellence

Directorates associated with the program:

HR Directorate
Administrative Affairs Directorate
Internal Control Directorate
Institutional Development and Strategic Planning Unit
Electronic Government and IT Unit
Financial Affairs Directorate
Legal Affairs Directorate
Public Relations and Media Unit
Offices Unit

Total Program

3,441,330

Services provided by the program:

Provide the financial and administrative support for all the Ministry's programs, projects and activities.

Staff working in the program:

The program is implemented through a functional staff in 2021 estimated with (64) staff, including (48) males and (16) females .

	Key Performance Indicators for Program										
	Performance Measurement Indicator			Actual value	Target Value	Preliminary Self Evaluation	•	Target Value			
		Year		2020	2021	2021	2022	2023	2024		
1 1	ercentage of achievement of Commission's services utomation project	2016	60%	74%	100%	85%	-	-	-		
2 Pe	ercentage of achievement in e- transformation projects	2016	35%	81%	80%	85%	-	-	-		

(In JDs)

0

Appropriations Of Administration and Support Services Program as Per Activities and Projects.

Indicative Actual Estimated Re-estimated **Estimated Activities and Projects** 2020 2021 2022 2023 2024 2021 Current Expenditures 3,297,803 3,464,000 3,282,000 0 0 0 3,464,000 3,282,000 601 **Administrative and Support** 3,297,803 0 0 0 Services Capital Expenditures 143,527 250,000 180,000 0 0 0 Development of the investment 0 0 0 001 143,527 250,000 180,000 environment Program / Treasury 143,527 250,000 180,000 0

3,462,000

0

0

3,714,000

Budget Chapter 1603 - Investment Commission Distributed According to the Program

6582 Investment Program

Objective of the program:

Realize the infrastructure development results as per the international standards depending on international classifications to become satisfied that Jordan is among countries with stimulating investment environement.

The strategic objective related to the program :

To increase the effectiveness of investment environment

Directorates associated with the program:

- Investment Window Directorate
- Investment Promotion Directorate
- Studies and Polices Directorate
- Investor Services Directorate
- Facilitations and Incentives Directorate
- Urban Planning for Developmental and Free Zones Directorate
- Licenses and Control Directorate

Services provided by the program:

- Develop and implement plans for stimulating and promoting local and foreign investments,
- Organize promotional and introductory programs for local and foreign investors.
- Provide sufficient information on the kingdom's investment opportunities.
- Register and license economic activities covered by the Investment Commission Law inside and outside the developmental areas through the investment window.
- Contribute to updating the the Commission's services manual.

Staff working in the program:

The program is implemented through a functional staff in 2021 estimated with (110) staff, including (69) males and (41) females .

	Key Performance Indicators for Program										
	Indicator		Performance Measurement Indicator		Value	Actual value	Target Value	Preliminary Self Evaluation	•	alue	
			Tuius	2020	2021	2021	2022	2023	2024		
1	Jordan's rank in Ease of Doing Business report	2016	110/189	75/189	75/189	73/189	-	-	-		
2	Jordan's rank in the global competitiveness report	2016	64/140	70/140	65/140	70/140	-	-	-		
3	Volume of investments benefiting from investment law (billion JD)	2016	1.5	0.6	1.2	0.5	-	-	-		
4	Needed time for investor in the window to end registration and licensing process (working days)	n 2016	5	4	2	2.5	-	-	-		

Appropriations Of Investment Program as Per Activities and Projects.

(In JDs)

		Actual	Estimated	Re-estimated	Estimated	Indic	cative
Activities and Projects		2020	2021	2021	2022	2023	2024
Current E	Expenditures	0	0	0	0	0	0
Capital E	Capital Expenditures		20,000	15,000	0	0	0
004 National Investment Strategy		15,000	20,000	15,000	0	0	0
	Program / Treasury		20,000	15,000	0	0	0
Total Program		15,000	20,000	15,000	0	0	0

Budget Chapter 1603 - Investment Commission Distributed According to the Program

6583 Exports Promotion Program

Objective of the program:

Raise the Commisson's promotional system efficiency in attracting domestic and foreign investment through the adoption of new promotion mechnisms such as the electronic promotion.

The strategic objective related to the program:

To promote and develop the national exports

Directorates associated with the program:

Exports Promotion and Exhibitions Directorate

Services provided by the program:

- Support the promotion of exports and contributing to opening new export markets and increasing the Jordanian exports share in the international markets.
- Hold exhibitions and Regulate commercial delegates to promote the national products.
- Decide on requets of private and public local and foreign institutions to establish and control commercial and industrial exhibitions in the Kingdom.
- Contribute to updating services manual provided by the Commission.

Staff working in the program:

The program is implemented through a functional staff in 2021 estimated with (20) staff, including (15) males and (5) females .

	Key Performance Indicators for Program										
	Performance Measurement Indicator	Base Year	Value	Actual value	Target Value	Preliminary Self Evaluation		Target Va	alue		
				2020	2021	2021	2022	2023	2024		
1	1 Number of targeted markets		5	3	15	7	-	-	-		
2	Percentage of increase in customer satisfaction degree	2016	10%	5%	5%	10%	-	-	-		

Appropriations Of Exports Promotion Program as Per Activities and Projects. (In										
		Actual	Estimated	Re-estimated	Estimated	Indi	cative			
Activities and Projects		2020	2021	2021	2022	2023	2024			
Current E	Expenditures	0	0	0	0	0	0			
Capital E	xpenditures	288,553	1,458,000	1,100,000	0	0	0			
001	Investment Promotion	206,420	350,000	300,000	0	0	0			
002	002 Exhibitions and exports promotion		1,108,000	800,000	0	0	0			
	Program / Treasury		1,458,000	1,100,000	0	0	0			
	Total Program		1,458,000	1,100,000	0	0	0			

Chapter: 1603 Investment Commission

(In JDs)

Curre	Current Activities Appropriations According to Program										
			Actual	Estimated	Re-estimated	Estimated	Indicative	Indicative			
Prog.		Activites	2020	2021	2021	2022	2023	2024			
6581	601	Administrative and Support Services	3297803	3464000	3282000	0	0	0			
		Total of Program	3297803	3464000	3282000	0	0	0			
		Total	3297803	3464000	3282000	0	0	0			

Capita	Capital Projects Appropriations According to Program											
			Actual	Estimated	Re-estimated	Estimated	Indicative	Indicative				
Prog.		Projects	2020	2021	2021	2022	2023	2024				
6581	001	Development of the investment environment	143527	250000	180000	0	0	0				
		Total of Program	143527	250000	180000	0	0	0				
6582	004	National Investment Strategy	15000	20000	15000	0	0	0				
		Total of Program	15000	20000	15000	0	0	0				
6583	001	Investment Promotion	206420	350000	300000	0	0	0				
	002	Exhibitions and exports promotion	82133	1108000	800000	0	0	0				
		Total of Program	288553	1458000	1100000	0	0	0				
		Total	447080	1728000	1295000	0	0	0				

Overall Summary of Current Expenditures for the Years 2020 - 2024

Group	Item	Description	Actual	Estimated	Re-estimated	Estimated		Indicative
			2020	2021	2021	2022	2023	2024
21		Compensations of Employees						
2111		Salaries, Wages and Allowances						
	102	Unclassified Employees	326726	323000	315000	0	0	0
	103	Comprehensive Contract Employees	592643	588000	550000	0	0	0
	105	Personal Cost of Living Allowance	197792	205000	190000	0	0	0
	106	Family Cost of Living Allowance	23707	25000	24000	0	0	0
	111	Additional Allowance	281035	350000	310000	0	0	0
	112	Other Allowances	486299	520000	485000	0	0	0
	113	Transportation Allowance	55917	64000	62000	0	0	0
	114	Transport Allowance	12190	14000	14000	0	0	0
	116	Employees' Bonuses	540655	560000	560000	0	0	0
	120	Contract Employees	49365	46000	40000	0	0	0
		Total	2566329	2695000	2550000	0	0	0
2121		Social Security Contributions						
	301	Social Security	294210	314000	279000	0	0	0
			294210			0	-	0
			234210	314000	273000	0	•	
22		Use of Goods and Services						
2211		Use of Goods and Services						
	201	Rents	8670	9000	9000	0	0	0
	202	Telecommunications Services	11188	10000	10000	0	0	0
	203	Water	3419	5000	5000	0	0	0
	204	Electricity	130928	120000	120000	0	0	0
	205	Fuels	7400	11000	11000	0	_	0
	206	Maintenance of Machines, furniture and accessories	4974	5000	5000	0	0	0
	207	Maintenance of vehicles, equipment and accessories	2881	5000	4000	0	0	0
	208	Repair and maintenance of buildings and accessories	2990	8000	8000	0	0	0
	209	Stationery, Publications and Office Supplies	12663	11000	11000	0	0	0
	211	Cleaning services and supplies including cleaning contracts	46953	45000	45000	0	0	0
	212	Insurance	4520	8000	8000	0	0	0
	213	Official Travel Missions	1473	4000	3000	0	0	0
	214	Goods and services expenses	29943	34000	34000	0	0	0
		Total	268002	275000	273000	0	0	0
28		Other Expenditures						
2821		Other Current Expenditures		1				
	303	Scientific scholarships and training courses	3154	5000	5000	0	0	0
	305	Non-Employees' Bonuses	166108		175000	0	_	0
	303	• •					-	
			169262			0		0
		Total of Chapter	3297803	3464000	3282000	0	0	0

Current Expenditures According to Program and Activities for the Years 2020 - 2024

		6594 Administration and Suppor	t Comileon					(In JDS
		6581 - Administration and Suppor						
Activi	ty :	601 - Administrative and Sup	port Servic	es				
Group	Item	Description	Actual 2020	Estimated 2021	Re-estimated 2021	Estimated 2022	Indicative 2023	Indicativ 2024
21		Compensations of Employees						
2111		Salaries, Wages and Allowances						
	102	Unclassified Employees	326726	323000	315000	0	0	0
	102	Comprehensive Contract Employees	592643	588000	550000	-	0	0
	105	Personal Cost of Living Allowance	197792	205000	190000	-	0	0
	106	Family Cost of Living Allowance	23707	25000	24000		0	0
	111	Additional Allowance	281035	350000	310000		0	0
	112			520000	485000		-	0
	112		486299 55917	64000	62000		0	0
	114	Transport Allowance	12190	14000	14000	-	0	0
	116	Employees' Bonuses	540655	560000	560000	0	0	0
	120	Contract Employees	49365	46000	40000		0	0
		Total	2566329	2695000	2550000	0	0	0
2121		Social Security Contributions				-	-	
	301	Social Security	294210	314000	279000	0	0	0
	301	Total	294210	314000	279000		0	0
22	I	Use of Goods and Services	234210	314000	279000	U	U .	U
		Use of Goods and Services						
2211								
	201	Rents	8670	9000	9000	-	0	0
	202	Telecommunications Services	11188	10000	10000	-	0	0
	203	Water	3419	5000	5000	-	0	0
	204	Electricity	130928	120000	120000	~	0	0
	205	Fuels 001 Heating	7400	11000	11000	-	-	0
		•	0	2000	2000	0	0	0
		002 Saloon vehicles	7400	9000	9000	-	0	0
	206	Maintenance of Machines, furniture and accessories	4974	5000	5000	0	0	0
	207	Maintenance of vehicles, equipment and accessories	2881	5000	4000	0	0	0
		Repair and maintenance of buildings and accessories	2990	8000	8000		0	0
		Stationery, Publications and Office Supplies		11000	11000	-	0	0
		Cleaning services and supplies including cleaning contracts	46953	45000	45000			0
	212		4520	8000	8000	-	0	0
	213	Official Travel Missions	1473	4000		-	0	0
	214	Goods and services expenses 001 Events and hospitality	29943	34000	34000	-	0	0
		' '	9543	10000	10000	~	0	0
			20400	24000	24000	0	0	0
		Total	268002	275000	273000	0	0	0
28		Other Expenditures						
2821		Other Current Expenditures						
	303	Scientific scholarships and training course	\$3154	5000	5000	0	0	0
	305	Non-Employees' Bonuses	166108	175000	175000	-		0
		Total	169262	180000	180000	-	0	0
		Total of Activity	3297803	3464000	3282000	0	0	0
		Total of Program	3297803	3464000	3282000	0	0	0
		Total of Chapter	3297803	3464000		0	0	0

Overall Summary of Capital Expenditures for the Years 2020 - 2024

					_			(0 = 0)
Group	oup Item Description		Actual 2020	Estimated 2021	Re-estimated 2021	Estimated 2022	Indicative 2023	Indicative 2024
		Expenditures						
22		Use of Goods and Services						
2211		Use of Goods and Services						
	510 Buildings and facilities repair and maintenance		8497	10000	10000	0	0	0
	512	Operating and Sustaining Expenditures	366282	1588000	1195000	0	0	0
		Total	374779	1598000	1205000	0	0	0
28		Other Expenditures						
2822		Other Capital Expenditures						
	504	Studies, Research and Consultations	56417	40000	35000	0	0	0
		Total	56417	40000	35000	0	0	0
		Fixed Assets						
31		Non-financial Assets						
3112		Devices, Machinery and Equipment						
	505	Equipment, Machines and Devices	15884	90000	55000	0	0	0
		Total	15884	90000	55000	0	0	0
		Total of Chapter	447080	1728000	1295000	0	0	0

Capital Expenditures According to Program and Projects for the Years 2020 - 2024

Pro	gram	6581 Administration and Support Service	es					
Pr	oject	001 Development of the investment en	vironment					
		e102001 Capital (Treasury)						
Group	item	Description	Actual 2020	Estimated 2021	Re-estimated	Estimated 2022	Indicative 2023	Indicative 2024
22		Use of Goods and Services						
2211		Use of Goods and Services						
	510	Buildings and facilities repair and maintenance						
	009	Buildings repair and renovation	8497	10000	10000	0	0	0
		Total of Item	8497	10000	10000	0	0	0
	512	Operating and Sustaining Expenditures						
	800	Qualification and training expenses	42903	35000	15000	0	0	0
	015	Operating systems and software	34826	95000	80000	0	0	0
		Total of Item	77729	130000	95000	0	0	0
28		Other Expenditures						
2822		Other Capital Expenditures						
	504	Studies, Research and Consultations						
	012	Economic studies	35000	0	0	0	0	0
	013	Legal consultations	6417	10000	10000	0	0	0
	015	Studies, consultations and engineering diagram	ıs <mark>0</mark>	10000	10000	0	0	0
		Total of Item	41417	20000	20000	0	0	0
31		Non-financial Assets						
3112		Devices, Machinery and Equipment						
	505	Equipment, Machines and Devices						
	001	Computers and accessories	9505	40000	20000	0	0	0
	003	Office supplies and equipment	6379	10000	10000	0	0	0
	068	Solar cells generating the electric energy	0	40000	25000	0	0	0
		Total of Item	15884	90000	55000	0	0	0
		Total of Project / Treasury	143527	250000	180000	0	0	0
		Total of Program	143527	250000	180000	0	0	0
					_			

Capital Expenditures According to Program and Projects for the Years 2020 - 2024

Program		6582 Inves	tment						
Project		004 Natio	onal Investment Strategy						
Fund :	Sourc	e102001	Capital (Treasury)						
Group	item		Description	Actual 2020	Estimated 2021	Re-estimated 2021	Estimated 2022	Indicative 2023	Indicative 2024
28		Other Expend	itures						
2822		Other Capital Expenditures							
	504	504 Studies, Research and Consultations							
	012	012 Economic studies		15000	20000	15000	0	0	0
	Total of Item				20000	15000	0	0	0
			Total of Project / Treasury	15000	20000	15000	0	0	0
			Total of Program	15000	20000	15000	0	0	0

Capital Expenditures According to Program and Projects for the Years 2020 - 2024

Chapter: 1603 Investment Commission (In JDs)
Program 6583 Exports Promotion

Pro	gran	ր 6583 Expo	rts Promotion						
Pr	ojec	t 001 Inves	stment Promotion						
Fund	Sourc	ce102001	Capital (Treasury)						
Group	item		Description	Actual 2020	Estimated 2021	Re-estimated 2021	Estimated 2022	Indicative 2023	Indicative 2024
22		Use of Goods	and Services						
2211		Use of Goods	and Services						
	512	Operating and	Sustaining Expenditures						
	017	Promotion, ad	vertising and awareness	68828	100000	100000	0	0	0
	032	Conferences,	celebrations and workshops	137592	250000	200000	0	0	0
			Total of Item	206420	350000	300000	0	0	0
		•	Total of Project / Treasury	206420	350000	300000	0	0	0
Pr	ojec	t 002 Exhi	bitions and exports promotion						
		ce102001	Capital (Treasury)						
Group	item		Description	Actual 2020	Estimated 2021	Re-estimated 2021	Estimated 2022	Indicative 2023	Indicative 2024
22		Use of Goods	and Services						
2211		Use of Goods	and Services						
	512	Operating and	Sustaining Expenditures						
	032	Conferences,	celebrations and workshops	18476	350000	250000	0	0	0
	151	Expo Dubai		63657	758000	550000	0	0	0
	Total of Item			82133	1108000	800000	0	0	0
	Total of Project / Treasury			82133	1108000	800000	0	0	0
			Total of Program	288553	1458000	1100000	0	0	0
			Total of Chapter	447080	1728000	1295000	0	0	0