#### Chapter: 3201 Ministry of Digital Economy and Entrepreneurship

Creation:

The Post and Telegraph Department was established in 1921 to provide telegraph (post) services to the Emirate of Transjordan. In 1951, a specialized ministry for communications was established. In 1971, the Telecommunications Corporation was founded, and the name of the Ministry of Communication was changed to the Ministry of Post and Communication under Law No. (13) for the year 1995. In 2002, this law was amended by the amendment law of Post and Communication Law No. (8) for the year 2002, on the basis of which the name of the Ministry of Post and Communication was changed to the Ministry of Information and Communications Technology. In 2019, the name of the Ministry of Information and Communications Technology was changed to the Ministry of Digital **Economy and Entrepreneurship.** 

Vision:

A secure and inclusive digital economy that achieves sustainable economic and social development

Mission:

Promote digital economy and entrepreneurship on the national level through a comprehensive process that supports the development of digital skills, digital services, digital assets, digital and social entrepreneurship, and the enabling environment, in partnership with public and private sectors and civil society organizations.

Legal Framework: Telecommunications Law No. (13) for the year 1995, and amendments thereto, and Postal Services Law No. (34) for the year 2007.

#### Tasks of the Ministry / Department:

- \_ Prepare the public policy to develop the digital infrastructure and to the telecommunications and IT sectors in the Kingdom in coordination with the relevant authorities and developing strategic plans and necessary programs to implement the public policy, including programs to build and provide the digital skills and human resources needed to support and revitalize the digital economy and entrepreneurship.
- \_ Follow up the implementation of Jordan's commitments within the international agreements in the fields of the digital economy and entrepreneurship
- \_ Encourage investment in Jordanian entrepreneurial companies, removing obstacles in front of them, and working to find sources to finance investment in entrepreneurial projects in coordination with all relevant authorities.
- \_ Encourage and develop advanced educational and training programs in the field of digital economy and entrepreneurship, including programs related to commerce, electronic transactions and use of the Internet in cooperation with the relevant educational institutions.
- Implement the national programs designated to the ministry (e-government program and the fibre optics network program), preparing and following up the implementation of the transformation strategy for online payment of government payments and receipts.
- Managing and registering the domains of internet which known as (.jo), and determining the services charge that the ministry collects for that.

#### Ministry/Department Contribution to the Achievement of the National Objectives:

- \_ Improve the level of services provided for citizens and fairness in their distribution
- \_ Create an investment environment capable of attracting foreign capitals and encourging local investments
- \_ build a generation capable of innovation and creativity with high productivity

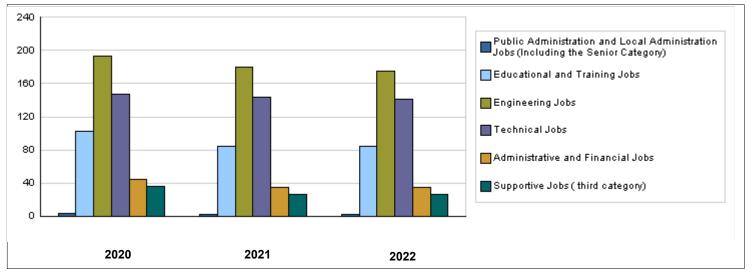
#### Major Issues and Challenges which face the Ministry / Department:

- \_ Weakness of education outputs and low competencies of fresh graduates.
- \_ Lack of expertise in the current and emerging digital technology field.
- \_ Limit of use the electronic services and online payment channels.
- Weakness of technological readiness for number of government institutions.
- Instability or clarity of laws and legislations regulating the digital economy and entrepreneurship
- Disparity of efforts exerted to achieve economic and social development among governorates of the Kingdom
- Decline in economic growth rates and limited financial resources.

### **CHAPTER: 3201 Ministry of Digital Economy and Entrepreneurship**

Otrosto nio Obio etimo			Base	Value	Actual Value	Target Value	Preliminary Self Evaluation	Ta	arget Valu	е
Strategic Objective		Performance Indicator	year		2020	2021	2021	2022	2023	2024
1 - Jordanians possess the skills necessary To participate in the digital economy and entrepreneurship	1	Value of Knowledge Index of the Global digital competitiveness Ranking Report	2019	54.48	54	70.48	-	60	63	66
2 - Integrated and reliable digital government services and systems that raise the efficiency of the government apparatus.	1	Value of Online Service Index of the United Nations E-Government Survey (measures every two years)	2020	0.36	0.36	-	-	0.5	-	0.6
3 - An advanced digital infrastructure that is easily accessible and used by individuals and companies.	1	Value of Accessible Technology Index (Access) from the Network Readiness Index report	2019	52.78	52.99	58.78	-	58.78	61.78	64.78
4 - The efficient and effective use of data by the government	1	E-Participation Index of the United Nations E-Government Survey (measures every two years)	2020	0.33	0.33	-	-	0.50	-	0.60
	2	Open Government Data (OGD) Index (measures every two years)	2020	0.57	0.57	-	-	0.62	-	0.72
5 - Laws and regulations comply with goals of supporting and developing the digital economy and entrepreneurship	1	Value of Regulation and Law Index from the Network Readiness Index report	2019	52.78	65.63	58.78	-	71.63	74.63	77.63
6 - Confidence in digital infrastructure and its	1	Readiness Index report	2019	53.08	28.77	59.08	-	59.08	62.08	65.08
ability to confront cybersecurity risks		Value of The Global Cybersecurity Index (GCI)	2018	0.560	0.71	1	-	1	1	1
7 - Open markets suitable to entrepreneurship and stimulating the investment and innovation		Value of The Global Entrepreneurship Index (GEI)	2019	29.40	-	35.40	-	38.40	41.40	44.40

	Number of Staff	of the	Ministr	y / Dep	oartme	nt				
Group	Job	Mala	2020 Male Female Total			2021	Tatal	Preliminary 2022 Male Female Total		
		waie	Female	Total	Male	Female	Total	Male	remale	. • • • •
Public Administration and Local Administration Jobs (Including the Senior Category)	Leadership jobs	4	0	4	3	0	3	3	0	3
Educational and Training Jobs	Section Head, trainer, coordinator	42	61	103	38	47	85	38	47	85
Engineering Jobs	Engineer	120	73	193	113	67	180	109	66	175
Technical Jobs	Programmers	103	44	147	100	43	143	98	43	141
Administrative and Financial Jobs	Accountant and Administrative Officer	25	20	45	20	15	35	20	15	35
Supportive Jobs (third category)	Support jobs	34	2	36	24	2	26	24	2	26
	Total	328	200	528	298	174	472	292	173	465
	Total Cost of Salaries	2588223	1578185	4166408	2584140	1508860	4093000	3060662	1813338	4874000



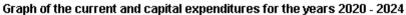
	Key Information of the Ministry / Department											
No.	Description	2018	2019	2020	2021	2022						
1	Number of launched E-services at the national level (cumulative)	165	295	378	413	545						
2	Number of government institutions, health centers, and knowledge stations connected to the fiber optic network (cumulative)	1548	1653	1877	1865	2431						

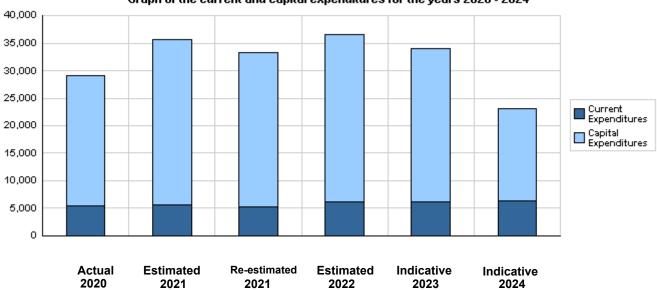
# Overall Summary of Expenditures for Chapter 3201- Ministry of Digital Economy and Entrepreneurship for the Years 2020 - 2024

(In JDs)

		Actual	Estimated	Re-estimated	Estimated	Indi	cative	
	Description	2020	2021	2021	2022	2023	2024	
Group		Current E	xpenditures					
2111	Salaries, Wages and Allowances	3,710,761	3,822,000	3,659,000	4,346,000	4,403,000	4,461,000	
2121	Social Security Contributions	455,647	560,000	434,000	528,000	536,000	544,000	
2211	Use of Goods and Services	1,221,052	1,132,000	1,123,000	1,167,000	1,247,000	1,252,000	
2821	Other Current Expenditures	38,898	50,000	50,000	50,000	50,000	50,000	
	Total current expenditures	5,426,358	5,564,000	5,266,000	6,091,000	6,236,000	6,307,000	
Capital Expenditures								
2111	Salaries, Wages and Allowances	182,868	775,000	775,000	775,000	775,000	775,000	
2211	Use of Goods and Services	13,674,571	11,635,000	10,615,000	16,745,000	15,045,000	15,045,000	
2511	Subsidies to Public Corporations	0	250,000	250,000	0	0	0	
2822	Other Capital Expenditures	677,094	855,000	855,000	430,000	430,000	430,000	
3111	Buildings and Constructions	5,100,000	9,710,000	9,710,000	6,900,000	4,900,000	0	
3112	Devices, Machinery and Equipment	3,958,181	6,785,000	5,755,000	5,570,000	6,570,000	470,000	
	Total capital expenditures	23,592,714	30,010,000	27,960,000	30,420,000	27,720,000	16,720,000	
	Treasury	23,592,714	26,660,000	26,610,000	28,920,000	26,220,000	15,220,000	
	Loans	0	3,350,000	1,350,000	1,500,000	1,500,000	1,500,000	
	Total current and capital expenditures	29,019,072	35,574,000	33,226,000	36,511,000	33,956,000	23,027,000	

#### (Thousands of JDs)



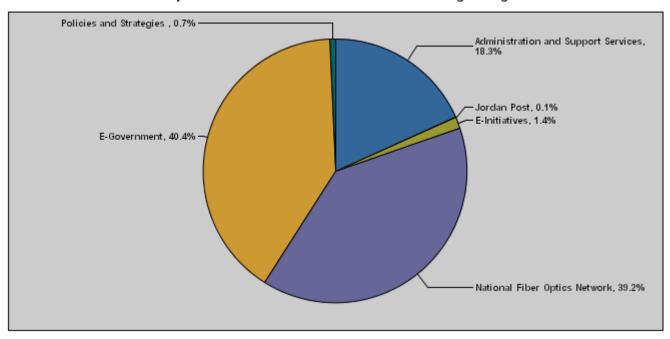


# Budget of Chapter 3201 - Ministry of Digital Economy and Entrepreneurship For the Year 2022 Distributed According to Program

(In JDs)

Prog.	Description	Current	Capital	Total
· ·	·	Expenditures	Expenditures	Expenditures
5501	Administration and Support Services	6,091,000	590,000	6,681,000
5505	Jordan Post	0	30,000	30,000
5510	E-Initiatives	0	500,000	500,000
5515	National Fiber Optics Network	0	14,300,000	14,300,000
5520	E-Government	0	14,750,000	14,750,000
5525	Policies and Strategies	0	250,000	250,000
	Total	6,091,000	30,420,000	36,511,000

#### Total Expenditures for the Year 2022 Distributed According to Programs



#### Estimated Allocations for Females distributed according to Programs for the Years 2020 - 2024

	Program	2020	2021	2022	2023	2024
5501	Administration and Support Services	2008000	1948000	2281000	2307000	2334000
5505	Jordan Post	10000	104000	11000	11000	11000
5510	E-Initiatives	276000	185000	185000	185000	185000
5515	National Fiber Optics Network	4166000	5472000	5291000	4921000	851000
5520	E-Government	3901000	3189000	5457000	4828000	4828000
5525	Policies and Strategies	148000	93000	93000	93000	93000
	Total	10509000	10991000	13318000	12345000	8302000

#### 5501 Administration and Support Services Program

#### Objective of the program:

This program aims to improve the administrative capabilities of all units in the Ministry of Digital Economy and Entrepreneurship, and to develop the Ministry's projects management.

#### The strategic objective related to the program:

Jordanians possess the skills necessary to participate in the digital economy and entrepreneurship.

#### Directorates associated with the program:

- Administrative Affairs Directorate
- Financial Affairs Directorate
- Institutional Performance Development Directorate

#### Services provided by the program:

Provide the necessary financial and administrative services to sustain the program, determine the training requirements of the Ministry's staff, prepare training plans, apply the training programs for staff in the Ministry, cash flow management of the Ministry's projects and programs taking into consideration the adopted annual plan in the Ministry, as per the general budget law, where the financial appropriations re-distributed as per the priorities of Ministry.

#### Staff working in the program:

The program is implemented through a functional staff in 2021 estimated with (472) staff, including (298) males and (174) females.

	Key Performance Indicators for Program											
	Performance Measurement Indicator		Base	Value	Actual value	Target Value	Preliminary Self Evaluation		Γarget Va	lue		
			Year		2020	2021	2021	2022	2023	2024		
Ī	1	Average of general satisfaction of the employees	2015	%71	%87	%75	-	%75	%75	%75		
r	2	Percentage of the Ministry's expenditures	2015	%83	%97	%85	%81	%85	%85	%85		
ľ	3	Percentage of the Ministry's completion of its annual plan	2015	%79.5	%83	%85	%39	%85	%85	%85		
Γ	4	Percentage of reduction in energy consumption	2015	%5	%2	%5	%7-	%5	%5	%5		

Appropriations Of Administration and Support Services Program as Per Activities and Projects.

	•••				•		•
		Actual	Estimated	Re-estimated	Estimated	Indi	cative
	Activities and Projects	2020	2021	2021	2022	2023	2024
Current	Expenditures	5,426,358	5,564,000	5,266,000	6,091,000	6,236,000	6,307,000
601	Administrative and Support Services	2,253,037	2,614,000	2,451,000	3,171,000	3,234,000	3,278,000
603	Administration of the e-government operations center	3,173,321	2,950,000	2,815,000	2,920,000	3,002,000	3,029,000
Capital E	Expenditures	615,255	650,000	600,000	590,000	590,000	590,000
001	Sustaining and Operating the Ministry's Services	517,428	530,000	500,000	490,000	490,000	490,000
002	Contract of Purchasing New Software Licenses	97,827	120,000	100,000	100,000	100,000	100,000
	Program / Treasury	615,255	650,000	600,000	590,000	590,000	590,000
	Total Program	6,041,613	6,214,000	5,866,000	6,681,000	6,826,000	6,897,000

#### 5505 Jordan Post Program

#### Objective of the program:

This program aims to issue distinguished postage stamps with the name of the Hashemite Kingdom of Jordan dealing with various topics related to Jordan or important international concerns

#### The strategic objective related to the program:

Laws and regulations comply with goals of supporting and developing the digital economy and entrepreneurship

#### Directorates associated with the program :

**Policies & Information Directorate** 

#### Services provided by the program:

- Preparing the public policy for issuing the stamps.
- Preparing the annual plan for issuing the stamps, clarifying their objectives and content, and determining their suitability and the number of issues thereof.
- Lay down the technical foundations and specifications for the designs of the post stamps to be issued.
- Providing the public postal operator with the final designs of stamps for printing.
- Evaluation of stamp designs.
- Study and evaluate the suggestions received regarding stamps.

#### Staff working in the program:

The program is implemented through the Ministry's staff.

Key Performance Indicators for Program											
Performance Measurement Indicator	Base	value	Actual value	Target Value	Preliminary Self Evaluation		Target Va	alue			
	Year		2020	2021	2021	2022	2023	2024			
1 Number of versions designs of issued stamps	2015	8	10	9	4	9	9	9			

Appropriations Of Jordan Post Program as Per Activities and Projects.

			_				, ,	
		Actual	Estimated	Re-estimated	Estimated	Indicative		
Activities and Projects		2020	2021	2021	2022	2023	2024	
Current	Expenditures	0	0	0	0	0	0	
Capital	Expenditures	27,798	280,000	280,000	30,000	30,000	30,000	
001	Jordan Post Program Administration	27,798	280,000	280,000	30,000	30,000	30,000	
	Program / Treasury	27,798	280,000	280,000	30,000	30,000	30,000	
	Total Program	27,798	280,000	280,000	30,000	30,000	30,000	

#### 5510 E-Initiatives Program

#### Objective of the program:

This program aims to enable the investment environment and entrepreneurship, by adopting strategies, policies and programs that support and attract investment and entrepreneurship in the digital economy, develop the skills of graduates to prepare them for labor market, in addition to encourage the continued growth of investments in sector and support entrepreneurs to be able to achieve sustainable social development goals and create jobs.

#### The strategic objective related to the program:

- Jordanians possess the skills necessary to participate in the digital economy and entrepreneurship
- Open markets suitable to entrepreneurship and stimulating the investment and innovation

#### Directorates associated with the program:

**Investment and Entrepreneurship Directorate** 

#### Services provided by the program:

Empowering, developing, and implementing the investment strategies, policies and procedures and international representation in the digital economy sector and ensuring their implementation in order to provide an attractive environment for investors, developing skills for ICT graduates and supporting entrepreneurs, and empowering women in the sector and implement strategies, policies and procedures related to community entrepreneurship.

#### Staff working in the program:

The program is implemented through the Ministry's staff.

Key Performance Indicators for Program											
Performance Measurement Indicator		Base Value	Actual value	Target Value	Preliminary Self Evaluation	•	Target Value				
	Year		2020	2021	2021	2022	2023	2024			
Number of graduates benefiting from the Communications and IT sector training and habilitation program annually	2015	625	435	500	500	500	500	500			

(In JDs)

Appropriations Of E-Initiatives Program as Per Activities and Projects.

Estimated Re-estimated **Estimated** Indicative Actual **Activities and Projects** 2020 2021 2021 2022 2023 2024 Current Expenditures 0 0 n 0 Capital Expenditures 745,736 500,000 500,000 500,000 500,000 500,000 001 Supporting existing initiatives and 500,000 500,000 745,736 500,000 500,000 500,000 launching an initiative each year 745,736 500,000 500,000 500,000 500,000 500,000 Program / Treasury Total Program 745,736 500,000 500,000 500,000 500,000 500,000

#### **National Fiber Optics Network Program**

#### Objective of the program:

This program aims to provide the fundamental structure to connect educational, health, and government institutions with high-speed fiber-optic network to provide these entities with communications services such as an infrastructure to provide educational, health services and other government services to contribute in development of the Jordanian education system, the Jordanian social system and the Jordanian health system, as well as improving government services through E-government.

#### The strategic objective related to the program :

- An advanced digital infrastructure that is easily accessible and used by individuals and companies.
- Integrated and reliable digital government services and systems that raise the efficiency of the government apparatus.
- Confidence in digital infrastructure and its ability to confront cybersecurity risks
- The efficient and effective use of data by the government

#### Directorates associated with the program:

**Fibre-optic Network Directorate** 

#### Services provided by the program:

" Contributing to increase in the use of IT and communication for educational purposes in universities, schools, community colleges and government learning centers throughout the Kingdom and enhancing the use of information technology by establishing new services and support the establishment of a safe government network by securing a high-speed fiber-optic connection to help provide better service to the citizen and the government, and linking public hospitals and health centers with 'Hakeem' system for electronic procedures to raise the efficiency of applying the health system."

#### Staff working in the program:

The program is implemented through the Ministry's staff.

	Key Performance Indicators for Program											
Performance Measurement Indicator			Value	Actual value	Target Value	Preliminary Self Evaluation	Target Value					
		Year		2020	2021	2021	2022	2023	2024			
1	Number of government educational institutions, health centers, government institutions and knowledge stations connected to the fiber optics network (cumulative)	2015	968	1877	2541	1865	2431	3154	4283			

(In JDs) Appropriations Of National Fiber Optics Network Program as Per Activities and Projects.

		Actual	Estimated	Re-estimated	Estimated	Indi	cative
	Activities and Projects	2020	2021	2021	2022	2023	2024
Current	Expenditures	0	0	0	0	0	0
Capital I	Capital Expenditures		17,710,000	17,710,000	14,300,000	13,300,000	2,300,000
002	Completion of the Government Educational Network and	2,336,773	2,300,000	2,300,000	2,300,000	2,300,000	2,300,000
003	Government Sites  Connecting the fiber optic network	8.923.561	15,410,000	15,410,000	12,000,000	11,000,000	0
300	Program / Treasury		17,710,000	17,710,000	14,300,000	13,300,000	2,300,000
Total Program		11,260,334	17,710,000	17,710,000	14,300,000	13,300,000	2,300,000

#### 5520 E-Government Program

#### Objective of the program:

This program aims to carry out the concept of E-government transactions, digital transformation, and the program is a part of the development initiatives and projects adopted by the Kingdom to achieve sustainable development and development in all aspects of life. The program seeks to provide E-government services with a high degree of customer satisfaction, and to support and disseminate the use of E-government services by improving the quality and accuracy of services and reducing the time required to deliver service to the beneficiaries, and improving the user journey, the program also worked to develop the necessary infrastructure for participation and delivery of government services

#### The strategic objective related to the program:

- Integrated and reliable digital government services and systems that raise the efficiency of the government apparatus.
- An advanced digital infrastructure that is easily accessible and used by individuals and companies.
- Confidence in digital infrastructure and its ability to confront cybersecurity risks.
- Jordanians possess the skills necessary to participate in the digital economy and entrepreneurship.

#### Directorates associated with the program:

**E-government Directorate** 

#### Services provided by the program:

- Building and automating the government services.
- Re-engineering government services procedures efficiently and effectively.
- Ensuring the quality of electronic services.
- Facilitate the use of electronic services and the user's journey.
- Define, find and develop a safe and appropriate technological infrastructure.
- Developing the service delivery channels.
- Building and developing human capacities.
- Awareness and promotion.

#### Staff working in the program:

The program is implemented through the Ministry's staff.

	Key Performance Indicators for Program										
	Performance Measurement Indicator	Base	value	Actual value	Target Value	Preliminary Self Evaluation	-	Target Va	lue		
		Year		2020	2021	2021	2022	2023	2024		
1	Number of E-services launched at the national level (cumulative).	2017	97	378	470	413	545	620	695		
2	Number of trainees within the knowledge stations	2016	10000	3786	5000	2500	8000	12000	15000		
3	Number of incubated projects within the Business	0	-	-	-	-	10	10	10		

Appropriations Of E-Government Program as Per Activities and Projects.

		Actual	Estimated	Re-estimated	Estimated	Ind	licative
	Activities and Projects	2020	2021	2021	2022	2023	2024
Current	Expenditures	0	0	0	0	0	0
Capital E	xpenditures	10,543,652	10,620,000	8,620,000	14,750,000	13,050,000	13,050,000
010	Short Message Service	153,906	450,000	450,000	400,000	400,000	400,000
016	E-government processes management / sustainability of e- government processes center (previously)	399,898	700,000	700,000	1,000,000	1,000,000	1,000,000
017	E-government sustainability administration/ E-government application administration, control and assessment (formerly)	997,025	800,000	800,000	1,000,000	1,100,000	1,100,000
023	National Communication and E- booths Center/ Execution of Joint Services to Support E-services (formerly).	392,854	0	0	400,000	400,000	400,000
028	Development of Knowledge Stations Program	182,868	200,000	200,000	200,000	200,000	200,000
031	Secured government network	100,000	0	0	0	0	0
039	Development of the infrastructure supporting the e- government	2,349,830	2,200,000	2,200,000	1,800,000	2,000,000	2,000,000
041	Re-engineering procedures and developing e-services	749,663	270,000	270,000	0	0	0
042	Technical and consultation services	199,395	150,000	150,000	150,000	150,000	150,000
043	Recovering from disasters and work continuity plan	149,673	0	0	0	0	0
045	Government correspondence system	297,752	50,000	50,000	0	0	0
047	Development of open data platform	9,420	0	0	0	0	0

### Budget Chapter 3201 - Ministry of Digital Economy and Entrepreneurship Distributed According to the Program

5520	E-Government Program						
	Appropriati	ons Of E-Governm	ent Program as Per	Activities and Project	s.		(In JDs)
		Actual	Estimated	Re-estimated	Estimated	Ind	licative
	Activities and Projects	2020	2021	2021	2022	2023	2024
							1
Capital E	Expenditures	10,543,652	10,620,000	8,620,000	14,750,000	13,050,000	13,050,000
048	Identity administration system	500,000	0	0	0	0	0
049	Develop terminal interconnection and comprehensive interconnection	99,623	0	0	0	0	0
051	E-transformation in government ministries and departments	3,961,745	2,300,000	2,300,000	2,300,000	2,300,000	2,300,000
052	Youth, technology and jobs/ World Bank	0	3,500,000	1,500,000	1,500,000	1,500,000	1,500,000
053	Digitalizing the high priority services	0	0	0	4,000,000	4,000,000	4,000,000
054	Develop the necessary infrastructure of the national data which contribute to the digital transformation	0	0	0	700,000	0	0
055	Broadband national networks	0	0	0	1,300,000	0	0
	Program / Treasury	10,543,652	7,270,000	7,270,000	13,250,000	11,550,000	11,550,000
	Program / Loans	0	3,350,000	1,350,000	1,500,000	1,500,000	1,500,000
	Total Program	10,543,652	10,620,000	8,620,000	14,750,000	13,050,000	13,050,000

#### 5525 Policies and Strategies Program

#### Objective of the program:

This program aims to establish, manage and operate a national information system, prepare strategies and policies related to the digital economy in line with global trends and national priorities, ensure their implementation, and make sure the provision of a digital infrastructure and an efficient, robust and resilient legislative environment based on ensuring the availability of information and data and facilitate their fast and high quality exchange to serve policy and decision makers in national institutions to achieve sustainable economic development while ensuring the protection of personal data.

#### The strategic objective related to the program:

- Laws and regulations comply with goals of supporting and developing the digital economy and entrepreneurship
- The efficient and effective use of data by the government

#### Directorates associated with the program:

**Policies and Strategies Directorate** 

#### Services provided by the program:

Preparing the general policy to develop the digital infrastructure and the telecommunications and IT sectors in the Kingdom, building, managing and operating the national information system through benefit from the available sectoral databases, preparing and following up the implementation of the necessary legal and regulatory frameworks to ensure the protection of personal information

#### Staff working in the program:

The program is implemented through the Ministry's staff.

	Key Performance Indicators for Program										
	Performance Measurement Indicator	Base	value	Actual value	Target Value	Preliminary Self Evaluation	•	Target Va	alue		
		Year		2020	2021	2021	2022	2023	2024		
1	Number of policies, laws and bylaws reviewed annually	2015	1	3	2	2	2	1	1		
2	Number of surveys implemented	2015	3	0	2	0	3	2	3		

Appropriations Of Policies and Strategies Program as Per Activities and Projects.

		Actual	Estimated	Re-estimated	Estimated	Indic	cative
	Activities and Projects	2020	2021	2021	2022	2023	2024
Current	Expenditures	0	0	0	0	0	0
Capital E	Capital Expenditures		250,000	250,000	250,000	250,000	250,000
006	Setting up a mechanism for following up commitments and rights arising from international agreements	149,999	150,000	150,000	150,000	150,000	150,000
009	Annual surveys for Telecommunication and Information Technology Sector and Post	100,000	100,000	100,000	100,000	100,000	100,000
015	Review of the government general policies and e- government	149,940	0	0	0	0	0
	Program / Treasury		250,000	250,000	250,000	250,000	250,000
	Total Program	399,939	250,000	250,000	250,000	250,000	250,000

# Chapter: 3201 Ministry of Digital Economy and Entrepreneurship

Curre	Current Activities Appropriations According to Program										
			Actual	Estimated	Re-estimated	Estimated	Indicative	Indicative			
Prog.		Activites	2020	2021	2021	2022	2023	2024			
5501	601	Administrative and Support Services	2253037	2614000	2451000	3171000	3234000	3278000			
	603	Administration of the e-government operations center	3173321	2950000	2815000	2920000	3002000	3029000			
		Total of Program	5426358	5564000	5266000	6091000	6236000	6307000			
		Total	5426358	5564000	5266000	6091000	6236000	6307000			

		lotai	5426358	5564000	5266000	6091000	6236000	6307000
Capita	al Pro	jects Appropriations According to Prog	ram					
			Actual	Estimated	Re-estimated	Estimated	Indicative	Indicative
Prog.		Projects	2020	2021	2021	2022	2023	2024
5501	001	Sustaining and Operating the Ministry's Services	517428	530000	500000	490000	490000	490000
	002	Contract of Purchasing New Software Licenses	97827	120000	100000	100000	100000	100000
		Total of Program	615255	650000	600000	590000	590000	590000
5510	001	Supporting existing initiatives and launching an initiative each year	745736	500000	500000	500000	500000	500000
		Total of Program	745736	500000	500000	500000	500000	500000
5520	010	Short Message Service	153906	450000	450000	400000	400000	400000
	016	E-government processes management / sustainability of e-government processes center (previously)	399898	700000	700000	1000000	ted Indicative 2 2023 490000 100000 590000 500000 400000 1000000 11000000 0 2000000 0 2000000 0 150000 0 2300000 0 150000 0 150000 0 13050000 0 11000000 0 11000000 0 150000 0 150000 0 150000 0 150000	1000000
	017	government application administration, control and assessment (formerly)	997025	800000	800000	1000000	1100000	1100000
	023	National Communication and E-booths Center/ Execution of Joint Services to Support E-services (formerly).	392854	0	0	400000	400000	400000
	028	Development of Knowledge Stations Program	182868	200000	200000	200000	200000	200000
	031	Secured government network	100000	0	0	0	0	0
_	039	government	2349830	2200000	2200000	1800000		2000000
	041	Re-engineering procedures and developing e- services	749663	270000	270000	0		0
	042	Technical and consultation services	199395	150000	150000	150000		150000
	043	Recovering from disasters and work continuity plan		0	0	0		0
	045	Government correspondence system	297752	50000	50000	0		0
	047	Development of open data platform	9420	0	0	0		0
	048	Identity administration system	500000	0	0	0		0
	049	Develop terminal interconnection and comprehensive interconnection	99623	0	0	0		0
	051	E-transformation in government ministries and departments	3961745	2300000	2300000	2300000		2300000
	052	Youth, technology and jobs/ World Bank	0	3500000	1500000	1500000		1500000
	053	Digitalizing the high priority services	0	0	0	4000000		4000000
•	054 055	Develop the necessary infrastructure of the national data which contribute to the digital transformation  Broadband national networks	0	0	0	700000 1300000		0
	000	Total of Program	-	10620000	8620000	14750000		13050000
5515	002	Completion of the Government Educational Network		2300000	2300000	2300000		2300000
-	003	and Government Sites  Connecting the fiber optic network	8923561	15410000	15410000	12000000	11000000	0
ļ		Total of Program		17710000	17710000	14300000		2300000
5505	001	_	27798	280000	280000	30000		30000
		Total of Program	27798	280000	280000	30000	30000	30000
5525	006	Setting up a mechanism for following up commitments and rights arising from international agreements	149999	150000	150000	150000		150000
	009	Annual surveys for Telecommunication and Information Technology Sector and Post	100000	100000	100000	100000	100000	100000
	015	Review of the government general policies and e- government	149940	0	0	0		0
		Total of Program	399939	250000	250000	250000	250000	250000
		Total	23592714	30010000	27960000	30420000	27720000	16720000

### Overall Summary of Current Expenditures for the Years 2020 - 2024

Chapt		3201 Ministry of Digital Economy a	nd Entrepre	neurship				( In JDs
Group	Item	Description	Actual	Estimated	Re-estimated	Estimated	Indicative	Indicative
			2020	2021	2021	2022	2023	2024
21		Compensations of Employees						
2111		Salaries, Wages and Allowances						
	101	Classified Employees	16095	12000	12000	12000	12000	12000
	102	Unclassified Employees	653507	530000	520000	530000	547000	564000
	103	Comprehensive Contract Employees	1061710	1100000	1030000	1610000	1635000	1660000
	105	Personal Cost of Living Allowance	530981	495000	495000	501000	506000	511000
	106	Family Cost of Living Allowance	38537	42000	42000	44000	46000	48000
	110	Overtime Allowance	17615	32000	32000	32000	32000	32000
	111	Additional Allowance	624606	746000	673000	717000	718000	724000
	112	Other Allowances	109970		110000	110000	110000	110000
	113	Transportation Allowance	94903		95000	100000	100000	100000
	114	Transport Allowance	19648	20000	20000	30000	30000	30000
	115	Field Visit Allowance	677	5000	5000	5000	5000	5000
	116	Employees' Bonuses	382573	495000	495000	495000	495000	495000
	120	Contract Employees	159939	140000	130000	160000	167000	170000
		Total	3710761	3822000	3659000	4346000	4403000	4461000
2121		Social Security Contributions						
	301	Social Security	455647	560000	434000	528000	536000	544000
		Total	455647	560000	434000	528000	536000	544000
22		Use of Goods and Services						
2211		Use of Goods and Services						
	201	Rents	108000	121000	121000	80000	80000	80000
	202	Telecommunications Services	319877		244000	30000	30000	300000
	202	Water	7906		8000	8000	8000	8000
	204	Electricity	561133		484000	510000		580000
	205	Fuels	13415		25000	20000	20000	20000
	206	Maintenance of Machines, furniture and	37108		37000	30000	30000	30000
	200	accessories					30000	
	207	Maintenance of vehicles, equipment and accessories	7645	12000	12000	12000	12000	12000
	208	Repair and maintenance of buildings and	9605	12000	12000	12000	12000	12000
		accessories Stationery, Publications and Office Supplies	10000	40000	10000	40000	40000	40000
	209	Substances and raw materials (medicines,	10266		16000 2000	10000	10000	10000 2000
	210	clothes, food, films, etc)	1906		2000	2000	2000	2000
	211	Cleaning services and supplies including	63446	68000	68000	90000	90000	90000
	212	Insurance	8962	9000	9000	9000	9000	9000
	213	Official Travel Missions	13930		20000	20000	20000	20000
	214	Goods and services expenses	57853		65000	64000	79000	79000
		Total	1221052		1123000	1167000	1247000	1252000
28		Other Expenditures						
2821		Other Current Expenditures		+				
-041	202	Scientific scholarships and training courses	E200	10000	10000	10000	10000	10000
	303	Non-Employees' Bonuses	33608					
	305	· ·			40000	40000		40000
			38898		50000	50000	50000	50000
		Total of Chapter	5426358	5564000	5266000	6091000	6236000	6307000

### Current Expenditures According to Program and Activities for the Years 2020 - 2024

Chapter : 3201 - Ministry of Digital Economy and Entrepreneurship

		5501 - Administration and Suppor		, p. c				(IN JUS
		• • • • • • • • • • • • • • • • • • • •						
Activi	ty:			_	15	I =		1
Group	Item	Description	Actual 2020	Estimated 2021	Re-estimated 2021	Estimated 2022	Indicative 2023	Indicativ 2024
21		Compensations of Employees						
2111		Salaries, Wages and Allowances						
	101	Classified Employees	16095	12000	12000	12000	12000	12000
	102	Unclassified Employees	192991				227000	234000
	103	Comprehensive Contract Employees	734859	750000	680000		1210000	1230000
	105	Personal Cost of Living Allowance	224602		253000	263000	266000	269000
	106	Family Cost of Living Allowance	19270	20000	20000	22000	24000	26000
	110	Overtime Allowance	9150	17000	17000	17000	17000	17000
	111	Additional Allowance	208206	312000			353000	354000
	113	Transportation Allowance	29997	30000			35000	35000
	114	Transport Allowance	19648	20000	20000		30000	30000
	115	Field Visit Allowance	677				5000	5000
	116	Employees' Bonuses	259996				349000	349000
	120	Contract Employees	99939	80000	70000		107000	110000
		Total	1815430	2058000	1978000	2595000	2635000	2671000
2121		Social Security Contributions						
	301	Social Security	216694	300000	224000	300000	308000	316000
		Total	216694	300000	224000	300000	308000	316000
22		Use of Goods and Services						
2211		Use of Goods and Services						
2211	202	Telecommunications Services	13703	16000	16000	16000	16000	16000
	202	Water	3946		4000		4000	4000
	204	Electricity	24994				23000	23000
	205	Fuels	10095	20000	17000		12000	12000
		001 Heating	962				2000	2000
		002 Saloon vehicles	3816				5000	5000
		003 Transport vehicles and heavy equipment	5317	7000		5000	5000	5000
	206	Maintenance of Machines, furniture and accessories	5785	6000			6000	6000
	207	Maintenance of vehicles, equipment and accessories	5396	6000	6000	6000	6000	6000
		Repair and maintenance of buildings and accessories	5889				6000	6000
	209	Stationery, Publications and Office Supplies		6000	6000		6000	6000
		Cleaning services and supplies including cleaning contracts	46541	50000			72000	72000
	212	Insurance Official Travel Missions	3964 10853	4000			4000	4000
	213	Goods and services expenses		20000			16000	16000
	214	013 Services, security and guarding contracts	48069 48069	50000			75000 75000	75000 75000
				50000				
20		Other Evnenditures	183915	211000	204000	231000	246000	246000
28		Other Expenditures						
2821		Other Current Expenditures						
	303	Scientific scholarships and training course					5000	5000
	305	Non-Employees' Bonuses	33608				40000	40000
		Total	36998	45000			45000	45000
		Total of Activity	2253037	2614000	2451000	3171000	3234000	3278000

### Current Expenditures According to Program and Activities for the Years 2020 - 2024

Chapter : 3201 - Ministry of Digital Economy and Entrepreneurship

-		3201 - Ministry of Digital Economy		p				(In JDS
		5501 - Administration and Suppor						
Activi	ty:	603 - Administration of the e-	governmen	t operations	center			
Group	Item	Description	Actual 2020	Estimated 2021	Re-estimated 2021	Estimated 2022	Indicative 2023	Indicative 2024
21		Compensations of Employees						
2111		Salaries, Wages and Allowances						
	102	Unclassified Employees	460516	320000	310000	310000	320000	330000
	103		326851		350000		425000	430000
	105	Personal Cost of Living Allowance	306379	242000	242000	238000	240000	242000
	106	Family Cost of Living Allowance	19267				22000	22000
	110	Overtime Allowance	8465	15000			15000	15000
	111	Additional Allowance	416400					370000
	112	Other Allowances	109970				110000	110000
	113	Transportation Allowance Employees' Bonuses	64906				65000	65000
	116 120	Contract Employees	122577 60000		146000 60000		146000 60000	146000 60000
	120							
1404		Social Security Contributions	1895331	1764000	1681000	1751000	1768000	1790000
2121		,						000000
	301		238953				228000	228000
			238953	260000	210000	228000	228000	228000
22		Use of Goods and Services						
211		Use of Goods and Services						
	201	Rents	108000				80000	80000
	202	Telecommunications Services	306174					284000
	203	Water	3960				4000	4000
	204 205	Electricity Fuels	536139		461000		552000	557000
	205	001 Heating	3320 0				8000 1000	8000 1000
		002 Saloon vehicles	3320		7000		7000	7000
	206	Maintenance of Machines, furniture and	31323	31000	31000		24000	24000
		accessories  Maintenance of vehicles, equipment and	2249		6000		6000	6000
		accessories  Repair and maintenance of buildings and	3716		6000			6000
		accessories		0000	0000	0000	0000	0000
	209			10000	10000	4000	4000	4000
	210	Substances and raw materials (medicines, clothes, food, films, etc)		2000			2000	2000
		cleaning contracts	16905	18000	18000		18000	18000
		Insurance Official Travel Missions	4998	5000	5000		5000	5000
	213 214	Official Travel Missions Goods and services expenses	3077 9784	4000 15000			4000 4000	4000 4000
	<b>4</b> 14	001 Events and hospitality	9784 3222					4000 4000
		121 Administrative expenses	6562				0	0
		Total	1037137	921000			1001000	1006000
28		Other Expenditures	103/13/	32 1000	3 13000	330000	1001000	1000000
2821		Other Current Expenditures						
	303	Scientific scholarships and training course						5000
			1900					5000
			3173321	2950000			3002000	3029000
		Total of Program	5426358	5564000			6236000	6307000
		Total of Chapter	5426358	5564000	5266000	6091000	6236000	6307000

# Overall Summary of Capital Expenditures for the Years 2020 - 2024

Jiiapu	o	3201 Million y of Digital Econor	, =	op. 00a. 0p				פסניווו)
Group	Item	Description	Actual 2020	Estimated 2021	Re-estimated 2021	Estimated 2022	Indicative 2023	Indicative 2024
		Expenditures						
21		Compensations of Employees						
2111		Salaries, Wages and Allowances						
	501	Salaries	0	575000	575000	575000	575000	575000
	502	Wages	182868	200000	200000	200000	200000	200000
		Total	182868	775000	775000	775000	775000	775000
22		Use of Goods and Services						
2211		Use of Goods and Services						
	510	Buildings and facilities repair and maintenance	109038	115000	115000	115000	115000	115000
	512	Operating and Sustaining Expenditures	13565533	11520000	10500000	16630000	14930000	14930000
		Total	13674571	11635000	10615000	16745000	15045000	15045000
25		Subsidies						
2511		Subsidies to Public Corporations						
	520	Subsidies to non-financial public corporations/capital	0	250000	250000	0	0	0
		Total	0	250000	250000	0	0	0
28		Other Expenditures						
2822		Other Capital Expenditures						
	504	Studies, Research and Consultations	677094	855000	855000	430000	430000	430000
		Total	677094	855000	855000	430000	430000	430000
		Fixed Assets						
31		Non-financial Assets						
3111		Buildings and Constructions						
	508	Works and Constructions	5100000	9710000	9710000	6900000	4900000	0
		Total	5100000	9710000	9710000	6900000	4900000	0
3112		Devices, Machinery and Equipment						
	505	Equipment, Machines and Devices	3958181	6785000	5755000	5570000	6570000	470000
		Total	3958181	6785000	5755000	5570000	6570000	470000
		Total of Chapter	23592714	30010000	27960000	30420000	27720000	16720000

	ipici .								( 050 )
Pro	gram	5501 Adm	inistration and Support Servic	es					
Pr	oject	001 Sust	aining and Operating the Minis	stry's Service	es				
Fund 9	Sourc	e102001	Capital (Treasury)						
Group	item		Description	Actual 2020	Estimated 2021	Re-estimated 2021	Estimated 2022	Indicative 2023	Indicative 2024
22		Use of Goods	and Services						
2211		Use of Goods							
	510		I facilities repair and maintenance						
	800			109038	115000	115000	115000	115000	115000
			Total of Item	109038	115000	115000	115000	115000	115000
	512	_	d Sustaining Expenditures						
	006	17 Promotion, advertising and awareness			0	0	0	0	0
	017				145000	145000	145000	145000	145000
	032	Conferences,	celebrations and workshops	10182	35000	35000	35000	35000	35000
			Total of Item	173809	180000	180000	180000	180000	180000
28		Other Expend	ditures						
2822		Other Capital	<u>'</u>						
	504	,	earch and Consultations						
	007	Institutional w	vork development studies	199961	150000	150000	150000	150000	150000
			Total of Item	199961	150000	150000	150000	150000	150000
31		Non-financial	Assets						
3112		•	ninery and Equipment						
	505		lachines and Devices						
	001	-	nd accessories	30000	80000	50000	40000		40000
	003	Office supplie	es and equipment	4620	5000	5000	5000	5000	5000
			Total of Item	34620	85000		45000		45000
			Total of Project / Treasury	517428	530000	500000	490000	490000	490000
Pr	oject	002 Cont	tract of Purchasing New Softw	are Licenses	-				
Fund 9	Sourc	e102001	Capital (Treasury)						
Group	item		Description	Actual 2020	Estimated 2021	Re-estimated 2021	Estimated 2022	Indicative 2023	Indicative 2024
22			and Services						
2211		Use of Goods							
	512		d Sustaining Expenditures						
	016	Software licer		97827	120000	100000	100000	100000	100000
			Total of Item	97827	120000	100000	100000		100000
			Total of Project / Treasury	97827	120000	100000	100000	100000	100000
			Total of Program	615255	650000	600000	590000	590000	590000

	Apto.							(
Pro	ogran	5505 Jordan Post						
Pr	ojec	001 Jordan Post Program Administrati	ion					
Fund	Sour	e 102001 Capital (Treasury)						
Group	item	Description	Actual 2020	Estimated 2021	Re-estimated 2021	Estimated 2022	Indicative 2023	Indicative 2024
25		Subsidies						
2511		Subsidies to Public Corporations						
	520	Subsidies to non-financial public corporations/capital						
	051	Jordan Post Company	0	250000	250000	0	0	0
		Total of Item	0	250000	250000	0	0	0
28		Other Expenditures						
2822		Other Capital Expenditures						
	504	Studies, Research and Consultations						
	025	Preparing designs for the postal stamps and albums	27798	30000	30000	30000	30000	30000
		Total of Item	27798	30000	30000	30000	30000	30000
		Total of Project / Treasury	27798	280000	280000	30000	30000	30000
		Total of Program	27798	280000	280000	30000	30000	30000

Dre		5510 E-Initiatives						
FIC	gram	5516 E-midatives						
Pr	oject	001 Supporting existing initiatives an	d launching a	n initiative ea	ich year			
Fund :	Sourc	e102001 Capital (Treasury)						
Group	item	Description	Actual 2020	Estimated 2021	Re-estimated 2021	Estimated 2022	Indicative 2023	Indicative 2024
22		Use of Goods and Services						
2211		Use of Goods and Services						
	512	Operating and Sustaining Expenditures						
	034	Support to existing and new initiatives	345736	200000	200000	200000	200000	200000
	046 Initiative for training IT graduates		400000	300000	300000	300000	300000	300000
		Total of Item	745736	500000	500000	500000	500000	500000
		Total of Project / Treasury	745736	500000	500000	500000	500000	500000
		Total of Program	745736	500000	500000	500000	500000	500000

	ipter .		itiepreneurs	,,,,p				( ווו טעס
Pro	gram	5515 National Fiber Optics Network						
Pr	oject	002 Completion of the Government Edu	cational Ne	twork and Go	vernment Si	tes		
		e 102001 Capital (Treasury)						
		Description	Actual	Estimated	Re-estimated	Estimated	Indicative	Indicative
Group	item	2000p	2020	2021	2021	2022	2023	2024
22		Use of Goods and Services						
2211		Use of Goods and Services						
	512	Operating and Sustaining Expenditures						
	013	Services contracts	1130792	1150000	1150000	1150000	1150000	1150000
	023	Operation contracts	1205981	1150000	1150000	1150000	1150000	1150000
		Total of Item	2336773	2300000	2300000	2300000	2300000	2300000
		Total of Project / Treasury	2336773	2300000	2300000	2300000	2300000	2300000
Dr	oject	<u> </u>						
		ee102001 Capital (Treasury)						
i dila	Jourc	1 1 1 1 1 1 1 1 1 1 1 1 1 1 1 1 1 1 1 1	Astual	Cation at a d	Po-ostimated	Estimated	Indiantiva	la dia ativa
Group	item	Description	Actual 2020	2021	2021	2022	2023	Indicative 2024
31		Non-financial Assets						
3111		Buildings and Constructions						
	508	Works and Constructions						
	037	Implementation of civil works and installation of cables	5100000	9710000	9710000	6900000	4900000	0
		Total of Item	5100000	9710000	9710000	6900000	4900000	0
3112		Devices, Machinery and Equipment						
	505	Equipment, Machines and Devices						
	020	Engineering fittings	1453561	1600000	1600000	2100000	2900000	0
	058	Supplying and operating optical fibers and equipment	2370000	4100000			0_0000	0
		Total of Item	3823561	5700000	5700000	5100000	6100000	0
		Total of Project / Treasury	8923561	15410000	15410000	12000000	11000000	0
		Total of Program	11260334	17710000	17710000	14300000	13300000	2300000

Ministry of Digital Economy and Entrepreneurship (In JDs) Program 5520 E-Government **Short Message Service Project** Fund Source 102001 Capital (Treasury) Estimated Re-estimated Estimated Indicative Indicative Description Actual Group item Use of Goods and Services Use of Goods and Services **Operating and Sustaining Expenditures** Services contracts Total of Item Total of Project / Treasury E-government processes management / sustainability of e-government processes center (previously) **Project** Fund Source 102001 Capital (Treasury) Estimated Re-estimated Estimated Indicative Indicative Description Actual Group item Use of Goods and Services Use of Goods and Services **Operating and Sustaining Expenditures** Devices, tools and equipment maintenance **Total of Item** Total of Project / Treasury E-government sustainability administration/ E-government application administration, control and **Project** assessment (formerly) Fund Source 102001 Capital (Treasury) Description Estimated Re-estimated Estimated Indicative Indicative **Actual** Group item Use of Goods and Services Use of Goods and Services **Operating and Sustaining Expenditures** Devices, tools and equipment maintenance Operating systems and software Total of Item Total of Project / Treasury National Communication and E-booths Center/ Execution of Joint Services to Support E-services (formerly). **Proiect** Fund Source 102001 Capital (Treasury) Estimated Re-estimated Estimated Description Indicative Indicative Actual Group item Use of Goods and Services Use of Goods and Services **Operating and Sustaining Expenditures** Devices, tools and equipment maintenance Total of Item Total of Project / Treasury **Development of Knowledge Stations Program Proiect** Fund Source 102001 Capital (Treasury) Actual Estimated Re-estimated Estimated Indicative Description Indicative Group item Compensations of Employees Salaries, Wages and Allowances Wages Wages Total of Item Total of Project / Treasury

Ministry of Digital Economy and Entrepreneurship (In JDs) 5520 E-Government Program Secured government network 031 **Project** Fund Source 102001 Capital (Treasury) Estimated Re-estimated Estimated Indicative Indicative Description Actual Group item 2020 2021 2021 2022 2023 2024 Non-financial Assets 31 3112 Devices, Machinery and Equipment 505 **Equipment, Machines and Devices** 001 Computers and accessories 100000 Total of Item 100000 0 0 100000 Total of Project / Treasury 0 0 Development of the infrastructure supporting the e-government 039 **Project** Fund Source 102001 Capital (Treasury) Description Actual Estimated Re-estimated Indicative Indicative Group item 2020 2021 2021 2022 2023 2024 Use of Goods and Services 22 Use of Goods and Services 2211 512 **Operating and Sustaining Expenditures** Operating systems and software 015 2200000 1800000 2000000 2000000 2349830 2200000 2349830 2200000 2200000 1800000 2000000 2000000 Total of Item 1800000 2000000 2000000 2200000 2200000 Total of Project / Treasury 2349830 Re-engineering procedures and developing e-services 041 **Project** Fund Source 102001 Capital (Treasury) Estimated Re-estimated Estimated Indicative Indicative Description **Actual** Group item 2020 2021 2021 2022 2023 2024 22 Use of Goods and Services 2211 Use of Goods and Services 512 **Operating and Sustaining Expenditures** 015 Operating systems and software 270000 270000 749663 0 0 Total of Item 749663 270000 270000 0 749663 270000 270000 0 0 Total of Project / Treasury **Technical and consultation services** 042 **Project** Fund Source 102001 Capital (Treasury) Estimated Re-estimated Estimated Indicative Description Actual Indicative Group item 2020 2021 2022 2023 2024 2021 28 Other Expenditures Other Capital Expenditures 2822 504 Studies, Research and Consultations 014 Studies, researches and design 199395 150000 150000 150000 150000 150000 199395 150000 150000 150000 150000 150000 Total of Item 199395 150000 150000 150000 150000 150000 **Total of Project / Treasury** Recovering from disasters and work continuity plan 043 **Project** Fund Source 102001 Capital (Treasury) Description Actual Estimated Re-estimated Estimated Indicative Indicative Group item 2020 2021 2021 2022 2023 2024 Use of Goods and Services 22 2211 Use of Goods and Services 512 **Operating and Sustaining Expenditures** 015 Operating systems and software 149673 Total of Item 149673 0 0 0 Total of Project / Treasury 149673

Ministry of Digital Economy and Entrepreneurship (In JDs) 5520 E-Government Program Government correspondence system 045 **Project** Fund Source 102001 Capital (Treasury) Estimated Re-estimated Estimated Indicative Indicative Description Actual Group item 2020 2021 2021 2022 2023 2024 Use of Goods and Services 22 Use of Goods and Services 2211 512 **Operating and Sustaining Expenditures** 015 Operating systems and software 297752 50000 50000 Total of Item 297752 50000 50000 0 0 297752 50000 50000 Total of Project / Treasury 0 0 0 Development of open data platform 047 **Project** Fund Source 102001 Capital (Treasury) Estimated Re-estimated Estimated Indicative Indicative Description **Actual** 2022 Group item 2020 2021 2021 2023 2024 Use of Goods and Services 22 Use of Goods and Services 2211 512 **Operating and Sustaining Expenditures** Operating systems and software 015 9420 0 0 9420 **Total of Item** 0 0 0 9420 0 0 0 Total of Project / Treasury 0 048 Identity administration system **Project** Fund Source 102001 Capital (Treasury) Estimated Re-estimated Estimated Indicative Indicative Description **Actual** Group item 2020 2021 2021 2022 2023 2024 22 Use of Goods and Services 2211 Use of Goods and Services 512 **Operating and Sustaining Expenditures** 015 Operating systems and software 500000 0 Total of Item 500000 500000 0 Total of Project / Treasury 0 Develop terminal interconnection and comprehensive interconnection 049 **Project** Fund Source 102001 Capital (Treasury) Estimated Re-estimated Estimated Indicative Description Actual Indicative 2020 Group item 2021 2023 2024 2021 22 Use of Goods and Services 2211 Use of Goods and Services 512 **Operating and Sustaining Expenditures** 015 Operating systems and software 99623 0 0 99623 Total of Item n n 99623 **Total of Project / Treasury** E-transformation in government ministries and departments 051 **Proiect** Fund Source 102001 Capital (Treasury) Description Actual Estimated Re-estimated Estimated Indicative Indicative Group item 2020 2021 2021 2022 2023 2024 Use of Goods and Services 22 2211 Use of Goods and Services 512 **Operating and Sustaining Expenditures** 015 Operating systems and software 3961745 2300000 2300000 2300000 2300000 2300000 Total of Item 3961745 2300000 2300000 2300000 2300000 2300000 2300000 Total of Project / Treasury 3961745 2300000 2300000 2300000 2300000

Cha	pter		intre	epreneurs	ship				(In JDs
Pro	gram	5520 E-Government							
Pr	oject	052 Youth, technology and jobs/ World	d Ba	ınk					
Fund 9	Sourc	e102001 Capital (Treasury)							
Group	item	Description		Actual 2020	Estimated 2021	Re-estimated 2021	Estimated 2022	Indicative 2023	Indicative 2024
22		Use of Goods and Services							
2211		Use of Goods and Services	$\top$						
	512	Operating and Sustaining Expenditures							
	015	Operating systems and software	0		150000	150000	0	0	0
		Total of Item	0		150000	150000	0	0	0
Fund 9	Sourc	e103004 World Bank Loan				'	'		•
Group	item	Description		Actual 2020	Estimated 2021	Re-estimated	Estimated 2022	Indicative 2023	Indicative 2024
21		Compensations of Employees							
2111		Salaries, Wages and Allowances							
	501	Salaries							
	001	Salaries	0		575000	575000	575000	575000	575000
		Total of Item	0		575000	575000	575000	575000	575000
22		Use of Goods and Services	т						
2211		Use of Goods and Services	_						
	512	Operating and Sustaining Expenditures							
	015	Operating systems and software	0		1350000	350000	500000	500000	500000
		Total of Item	0		1350000	350000	500000	500000	500000
28		Other Expenditures							
2822		Other Capital Expenditures	+						
	504	Studies, Research and Consultations	+						
	014	Studies, researches and design	0		425000	425000	0	0	0
		Total of Item	0		425000	425000	0	0	0
31		Non-financial Assets	T						
3112		Devices, Machinery and Equipment	+						
	505	Equipment, Machines and Devices	+						
	001	Computers and accessories	0		1000000	0	425000	425000	425000
		Total of Item	0		1000000	0	425000	425000	425000
		Total of Project / Treasury	0		150000	150000	0	0	0
		Total of Project / Loans			3350000	1350000	1500000	1500000	1500000
		Total of Project				1500000			1500000
Pr	oject	053 Digitalizing the high priority servic	es						I
		e102001 Capital (Treasury)				,			
Group	item	Description		Actual 2020	Estimated 2021	Re-estimated 2021	Estimated 2022	Indicative 2023	Indicative 2024
22		Use of Goods and Services							
2211		Use of Goods and Services							
	512	Operating and Sustaining Expenditures							
	015	Operating systems and software	0		0	0			4000000
		Total of Item	0		0	0			4000000
		Total of Project / Treasury	0		0	0	4000000	4000000	4000000

One	apter .							(111 003)
Pro	ogram	5520 E-Government						
Pr	oject	054 Develop the necessary infrastructu	ure of the nat	ional data wh	nich contribu	ite to the dig	ital transforr	mation
Fund	Sourc	e102001 Capital (Treasury)						
Group	item	Description	Actual 2020	Estimated 2021	Re-estimated 2021	Estimated 2022	Indicative 2023	Indicative 2024
22		Use of Goods and Services						
2211		Use of Goods and Services						
	512	Operating and Sustaining Expenditures						
	015	Operating systems and software	0	0	0	700000	0	0
		Total of Item	0	0	0	700000	0	0
		Total of Project / Treasury	0	0	D	700000	0	0
Pr	oject	055 Broadband national networks		_				
Fund	Sourc	e102001 Capital (Treasury)						
Group	item	Description	Actual 2020	Estimated 2021	Re-estimated 2021	Estimated 2022	Indicative 2023	Indicative 2024
22		Use of Goods and Services						
2211		Use of Goods and Services						
	512	Operating and Sustaining Expenditures						
	015	Operating systems and software	0	0	0	1300000	0	0
		Total of Item	0	0	0	1300000	0	0
		Total of Project / Treasury	0	0	0	1300000	0	0
		Total of Program	10543652	10620000	8620000	14750000	13050000	13050000

Cna	apter		tal Economy and El	iliepieneurs	шр				( In JDs
Pro	ogram	5525 Policies and Str	ategies						
Pr	oject	006 Setting up a me	chanism for followi	ng up comm	itments and i	rights arising	g from intern	ational agre	ements
Fund :	Sourc	e 102001 Capital (	Treasury)						
Group	item	Descrip	tion	Actual 2020	Estimated 2021	Re-estimated 2021	Estimated 2022	Indicative 2023	Indicative 2024
22		Use of Goods and Service	es						
2211		Use of Goods and Service							
	512	Operating and Sustaining	Expenditures						
	012	012 Subscriptions, insurances		149999	150000	150000	150000	150000	150000
	Total of Item		149999	150000	150000	150000	150000	150000	
		Total of Pr	oject / Treasury	149999	150000	150000	150000	150000	150000
Pr	oject	009 Annual surveys	for Telecommunica	ation and Info	ormation Tec	hnology Sec	tor and Post		
			Treasury)						
Group	item	Description		Actual 2020	Estimated 2021	Re-estimated	Estimated 2022	Indicative 2023	Indicative 2024
28		Other Expenditures							
2822		Other Capital Expenditure	s						
	504	Studies, Research and Cor							
	009	Statistical surveys studies		100000	100000	100000	100000	100000	100000
		-	Total of Item	100000	100000	100000	100000	100000	100000
		Total of Pr	oject / Treasury	100000	100000	100000	100000	100000	100000
Dr	oject		overnment general						
			Treasury)	policioo alla		••••			
ruliu .	Sourc	•	• • • • • • • • • • • • • • • • • • • •	A . ( )	F . (1 ( )	Do optimated	<b>F</b> .441	1. 1	1 12 42
Group	item	Descript	tion	Actual 2020	Estimated 2021	2021	Estimated 2022	2023	Indicative 2024
28		Other Expenditures							
2822		Other Capital Expenditure	S						
	504	Studies, Research and Co	nsultations						
	504 007		nsultations	149940		0		0	0
		Studies, Research and Co	nsultations	149940 149940				0	0
		Studies, Research and Collinstitutional work develope	nsultations ment studies		0		0		
		Studies, Research and Col Institutional work develope Total of Pr	nsultations ment studies Total of Item	149940	0	0	0	0	0
		Studies, Research and Col Institutional work developed Total of Pt	nsultations ment studies Total of Item roject / Treasury	149940 149940	0 0 250000	0 0 250000	0 0 250000	0	0
		Studies, Research and Con Institutional work developed Total of Pr	Total of Item roject / Treasury otal of Program	149940 149940 399939	0 0 250000 26660000	0 0 250000	0 0 250000	0 0 250000	0 0 250000