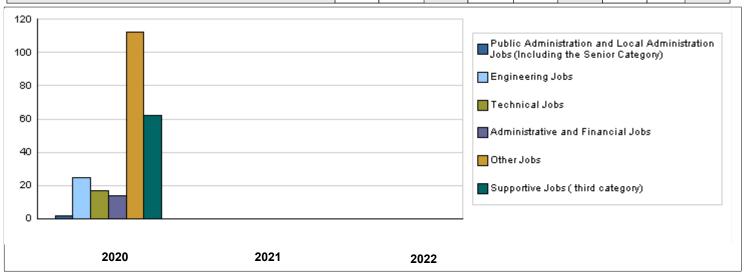
CHAPTER: 3103 Ministry of Transport/Meteorology Department

Strate	Strategic Objectives and Performance Indicators of the Ministry / Department											
Strategic Objective		Performance Indicator	Base year	Value	Actual Value 2020	Target Value 2021	Preliminary Self Evaluation	Ta 2022	arget Valu	e 2024		
1 - To contribute in protecting lives and properties.	l .	Accuracy and comprehensiveness of information provided to the beneficiaries	2015	80%	92%	-	-	-	-	-		
2 - To develop the	1	Number of annual training courses	2015	89	50	-	-	-	-	-		
department services and	2	Renew the quality certificate ISO	2015	1	1	-	-	-	-	-		
upgrade the institutional and individual	3	Number of meteorology stations	2015	37	65	-	-	-	-	-		
performance level	4	Degree of customer satisfaction	2015	91.3%	90%	-	-	-	-	-		
	5	Areas covered by weather stations of the Kingdom's total area.	2015	43%	75%	-	-	-	-	-		

Number of Staff of the Ministry / Department											
Group	Job		2020			2021		Pi	relimina 2022	_	
•		Male	Female	Total	Male	Female	Total	Male Female		Total	
Public Administration and Local Administration Jobs (Including the Senior Category)	Supervisory jobs	2	0	2	0	0	0	0	0	0	
Engineering Jobs	Engineer	23	2	25	0	0	0	0	0	0	
Technical Jobs	Technical jobs	12	5	17	0	0	0	0	0	0	
Administrative and Financial Jobs	Administrative and financial jobs	5	9	14	0	0	0	0	0	0	
Other Jobs	Meteorologist / Predictor	103	9	112	0	0	0	0	0	0	
Supportive Jobs (third category)	Support employee	59	3	62	0	0	0	0	0	0	
	Total	204	28	232	0	0	0	0	0	0	
	Total Cost of Salaries	1289990	177058	1467048	0	0	0	0	0	0	



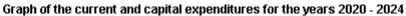
	Key Information of the Ministry / Department										
No.	Description	2018	2019	2020	2021	2022					
1	Issuing (3 weather forecasts bulletin daily) over the year	1095	1095	1095	0	0					
2	Issuing flight route maps/annually	34000	34500	35000	0	0					
3	Issuing special weather forecast bulletin for aviation purposes /annually	70080	70080	70080	0	0					
4	Launching air balloons/annually	730	730	730	0	0					

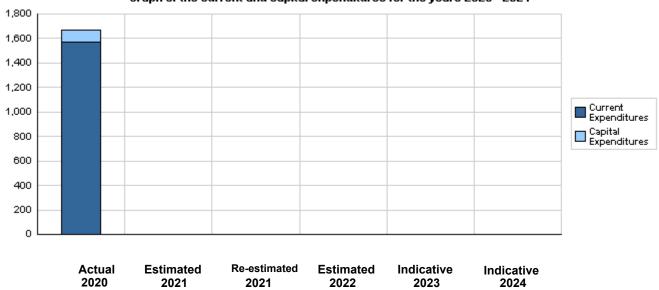
Overall Summary of Expenditures for Chapter 3103- Ministry of Transport/Meteorology Department for the Years 2020 - 2024

(In JDs)

		Actual	Estimated	Re-estimated	Estimated	Indic	ative
	Description	2020	2021	2021	2022	2023	2024
Group		Current Ex	penditures			ı	
2111	Salaries, Wages and Allowances	1,312,233	0	0	0	0	0
2121	Social Security Contributions	154,815	0	0	0	0	0
2211	Use of Goods and Services	102,049	0	0	0	0	0
	Total current expenditures	1,569,097	0	0	0	0	0
		Capital Ex	penditures				
2211	Use of Goods and Services	96,459	0	0	0	0	0
3112	Devices, Machinery and Equipment	6,743	0	0	0	0	0
	Total capital expenditures	103,202	0	0	0	0	0
	Treasury	103,202	0	0	0	0	0
	Total current and capital expenditures	1,672,299	0	0	0	0	0

(Thousands of JDs)





Budget Chapter 3103 - Ministry of Transport/Meteorology Department Distributed According to the Program

5401 Administration and Support Services Program

Objective of the program:

The program aims to sustain and promote the administrative services, provide the suitable conditions for employees in the Department to perform their tasks optimally and improve the level of staff in terms of scientific and technical aspects.

The strategic objective related to the program :

To develop the department services and upgrade institutional and individual performance level.

Directorates associated with the program:

- Financial and Administrative Affairs Directorate
- Supply and Maintenance Directorate
- Internal Control Unit
- Human Resources Unit
- Quality Management and Institutional Development Unit

Services provided by the program:

- Provide the companies, private institutions and persons with weather information.
- Provide the necessary administrative and financial support to implement the Department's activities, projects and objectives.
- Supply the different sectors to climate and atmospheric information for multiple purposes by rules and bylaws.

Staff working in the program:

The program is implemented through a functional staff in 2021 estimated with (0) staff, including (0) males and (0) females.

	Key Performance Indicators for Program											
	Performance Measurement Indicator	Base Value Actual Target Preliminary Self Value Value Feature				Target Value						
		Year		2020	2021	2021	2022	2023	2024			
1	Number of annual training courses	2015	89	50	-	-	-	-	-			
2	Renewing of quality certificate ISO	2015	1	1	-	-	-	-				
3	Areas covered by meteorological stations of the Kingdom's total area.	2015	43%	75%	-	-	-	-	-			

	•••	• • • • • • • • • • • • • • • • • • • •			•		` ,
		Actual	Estimated	Re-estimated	Estimated	Indic	cative
	Activities and Projects	2020	2021	2021	2022	2023	2024
Current	Expenditures	590,338	0	0	0	0	0
601	Administrative and Support Services	590,338	0	0	0	0	0
Capital I	Expenditures	0	0	0	0	0	0
	Program / Treasury	0	0	0	0	0	0
	Total Program	590,338	0	0	0	0	0

Appropriations Of Administration and Support Services Program as Per Activities and Projects.

(In JDs)

Budget Chapter 3103 - Ministry of Transport/Meteorology Department Distributed According to the Program

5405 Forecasting and Meteorology Program

Objective of the program:

The program aims to develop meteorology means in terms of equipment and qualified and trained technical staff and to develop the scientific research center.

The strategic objective related to the program :

To contribute in protecting lives and properties.

<u>Directorates associated with the program:</u>

- Meteorological Stations Directorate
- IT Directorate
- Weather Forecasts Directorate
- International Communications Systems Directorate
- Applied Meteorology Directorate
- Training Center for Meteorological and Weather Forecast

Services provided by the program:

- Issuing weather forecasts bulletins.
- Issuing warning weather forecasts bulletins for weather and climate.

Staff working in the program:

The program is implemented through a functional staff in 2021 estimated with (0) staff, including (0) males and (0) females .

	Key Performance Indicators for Program											
	Performance Measurement Indicator	Base	Value	Actual value	Target Value	Preliminary Self Evaluation						
		Year		2020	2021	2021	2022	2023	2024			
1	Number of meteorological stations	2015	37	65	-	-	-	-	-			
2	Accuracy and comprehensive of information submitted to beneficiaries	2015	80%	92%	-	-	-	-	-			
3	Degree of customer satisfaction	2015	91.3%	90%	-	-	-	-	-			

(In JDs)

Appropriations Of Forecasting and Meteorology Program as Per Activities and Projects.

		Actual	Estimated	Re-estimated	Estimated	Estimated Indicat		
	Activities and Projects	2020	2021	2021	2022	2023	2024	
Current Expenditures		978,759	0	0	0	0	0	
601 Meteorology		978,759	0	0	0	0	0	
Capital E	Expenditures	103,202	0	0	0	0	0	
001 Modernizing and developing the meteorology project		103,202	0	0	0	0	0	
	Program / Treasury	103,202	0	0	0	0	0	
	Total Program	1,081,961	0	0	0	0	0	

Chapter: 3103 Ministry of Transport/Meteorology Department

(In JDs)

Curre	Current Activities Appropriations According to Program										
			Actual	Estimated	Re-estimated	Estimated	Indicative	Indicative			
Prog.		Activites	2020	2021	2021	2022	2023	2024			
5405	601	Meteorology	978759	0	0	0	0	0			
		Total of Program	978759	0	0	0	0	0			
5401	601	Administrative and Support Services	590338	0	0	0	0	0			
		Total of Program	590338	0	0	0	0	0			
		Total	1569097	0	0	0	0	0			

Capita	Capital Projects Appropriations According to Program										
			Actual	Estimated	Re-estimated	Estimated	Indicative	Indicative			
Prog.		Projects	2020	2021	2021	2022	2023	2024			
5405	001	Modernizing and developing the meteorology project	103202	0	0	0	0	0			
		Total of Program	103202	0	0	0	0	0			
		Total	103202	0	0	0	0	0			

Overall Summary of Current Expenditures for the Years 2020 - 2024

Chapter: 3103 Ministry of Transport/Meteorology Department (In JDs)

Group	Item	Description	Actual	Estimated	Re-estimated	Estimated		Indicative
			2020	2021	2021	2022	2023	2024
21		Compensations of Employees						
2111		Salaries, Wages and Allowances						
	101	Classified Employees	12086	0	0	0	0	0
	102	Unclassified Employees	309625	0	0	0	0	0
	103	Comprehensive Contract Employees	15761	0	0	0	0	0
	105	Personal Cost of Living Allowance	290776	0	0	0	0	0
	106	Family Cost of Living Allowance	32965	0	0	0	0	0
	110	Overtime Allowance	57958	0	0	0	0	0
	111	Additional Allowance	210354	0	0	0	0	0
	113	Transportation Allowance	43190	0	0	0	0	0
	114	Transport Allowance	17520	0	0	0	0	0
	116	Employees' Bonuses	216065	0	0	0	0	0
	120	Contract Employees	105933	0	0	0	0	0
		Total	1312233	0	0	0	0	0
2121		Social Security Contributions						
	301	Social Security	154815	0	0	0	0	0
		Total	154815	0	0	0	0	0
22		Use of Goods and Services						
2211		Use of Goods and Services						
	202	Telecommunications Services	26000	0	0	0	0	0
	203	Water	2553	0	0	0	0	0
	204	Electricity	24257	0	0	0	0	0
	205	Fuels	10206	0	0	0	0	0
	206	Maintenance of Machines, furniture and accessories	955	0	0	0	0	0
	207	Maintenance of vehicles, equipment and accessories	6054	0	0	0	0	0
	209	Stationery, Publications and Office Supplies	1926	0	0	0	0	0
	211	Cleaning services and supplies including cleaning contracts	21365	0	0	0	0	0
	212	Insurance	1000	0	0	0	0	0
	213	Official Travel Missions	3976	0	0	0	0	0
	214	Goods and services expenses	3757	0	0	0	0	0
		Total	102049	0	0	0	0	0
		Total of Chapter	1569097	0	0	0	0	0

Current Expenditures According to Program and Activities for the Years 2020 - 2024

Chapter : 3103 - Ministry of Transport/Meteorology Department (In JDs)

Program: 5401 - Administration and Support Services Activity : 601 - Administrative and Support Services Description Estimated Re-estimated Estimated Indicative Indicative Item Group **Compensations of Employees** Salaries, Wages and Allowances 101 Classified Employees 102 Unclassified Employees 103 Comprehensive Contract Employees 105 Personal Cost of Living Allowance 106 Family Cost of Living Allowance Additional Allowance 113 Transportation Allowance 114 Transport Allowance 116 Employees' Bonuses 120 Contract Employees Total Social Security Contributions 301 Social Security Total **Use of Goods and Services** Use of Goods and Services 202 Telecommunications Services Water 204 Electricity Fuels 001 Heating 002 Saloon vehicles 003 Transport vehicles and heavy equipment Maintenance of Machines, furniture and accessories Maintenance of vehicles, equipment and accessories 209 Stationery, Publications and Office Supplies 1442 Cleaning services and supplies including cleaning contracts Insurance 213 Official Travel Missions Goods and services expenses 121 | Administrative expenses Total **Total of Activity Total of Program**

Current Expenditures According to Program and Activities for the Years 2020 - 2024

Chapter : 3103 - Ministry of Transport/Meteorology Department (In JDs)

Progra	am :	5405 - Forecasting and Meteorolo	av					(פתר ווו)
Activi								
Activi	· ,		A -41	F-4:	Re-estimated	F-4:41	l., .!!4!	11!4!
Group	Item	Description	Actual 2020	Estimated 2021	2021	Estimated 2022	Indicative 2023	Indicative 2024
21		Compensations of Employees						
2111		Salaries, Wages and Allowances						
	101	Classified Employees	9170	0	0	0	0	0
	102	Unclassified Employees	206433	0	0	0	0	0
	105	Personal Cost of Living Allowance	187566	0	0	0	0	0
		Family Cost of Living Allowance	18766	0	0	0	0	0
		Overtime Allowance	57958	0	0	0	0	0
	111	Additional Allowance	127586	0	0	0	0	0
	113	Transportation Allowance	26980	0	0	0	0	0
	114	Transport Allowance	10700	0	0	0	0	0
	116	Employees' Bonuses	144204	0	0	0	0	0
	120	Contract Employees	61989	0	0	0	0	0
		Total	851352	0	0		0	0
2121		Social Security Contributions						<u> </u>
	301	Social Security	97693	0	0	0	0	0
	301	Total	97693	0	0		ļ, -	0
	1		37033	U	U	U	U	U
22		Use of Goods and Services						
2211		Use of Goods and Services						
	202	Telecommunications Services	11000	0	0	0	0	0
	203	Water	1565	0	0	0	0	0
	204	Electricity	8668	0	0	0	0	0
	205	Fuels	2850	0	0	0	0	0
		001 Heating	1396	0	0	0	0	0
		002 Saloon vehicles	1454	0	0	0	0	0
	206	Maintenance of Machines, furniture and accessories	86		0		0	0
	207		463	0	0	0	0	0
	209	Stationery, Publications and Office Supplies	484	0	0	0	0	0
	211	Cleaning services and supplies including cleaning contracts	2311	0	0	0	0	0
	213	Official Travel Missions	938	0	0	0	0	0
	214	Goods and services expenses	1349	17	0	0	0	0
		121 Administrative expenses	1349	0	0	0	0	0
	,	Total	29714	0	0	0	0	0
		Total of Activity	978759	0	0	0	0	0
		Total of Program	978759	0	0	0	0	0
		Total of Chapter	1569097	0	0	0	0	0

Overall Summary of Capital Expenditures for the Years 2020 - 2024

Chapter :		3103 Ministry of Transport/Meteorology Department							
Group	Item	Description	Actual 2020	Estimated 2021	Re-estimated 2021	Estimated 2022	Indicative 2023	Indicative 2024	
		Expenditures							
22		Use of Goods and Services							
2211		Use of Goods and Services							
	510	Buildings and facilities repair and maintenanc	e 2035	0	0	0	0	0	
	512	Operating and Sustaining Expenditures	94424	0	0	0	0	0	
		Total	96459	0	0	0	0	0	
		Fixed Assets							
31		Non-financial Assets							
3112		Devices, Machinery and Equipment							
	505	Equipment, Machines and Devices	6743	0	0	0	0	0	
		Total	6743	0	0	0	0	0	
		Total of Chapter	103202	0	0	0	0	0	

Capital Expenditures According to Program and Projects for the Years 2020 - 2024

Chapter: 3103 Ministry of Transport/Meteorology Department (In JDs)

Pro	gram	5405 Forecasting and Meteorology										
Pr	oject	oject 001 Modernizing and developing the meteorology project										
Fund	Sourc	e102001 Capital (Treasury)										
Group	item	Description	Actual 2020	Estimated 2021	Re-estimated 2021	Estimated 2022	Indicative 2023	Indicative 2024				
22		Use of Goods and Services										
2211		Use of Goods and Services										
	510	Buildings and facilities repair and maintenar	nce									
	008	Buildings and facilities maintenance	2035	0	0	0	0	0				
		Total of Ite	m 2035	0	0	0	0	0				
	512	Operating and Sustaining Expenditures										
	800	Qualification and training expenses	17290	0	0	0	0	0				
	011	Capacity building expenses	18260	0	0	0	0	0				
	012	Subscriptions, insurances	8000	0	0	0	0	0				
	013	Services contracts	45622	0	0	0	0	0				
	035	Technical and administrative support	4752	0	0	0	0	0				
	036	Computerization and automation operations expenses	500	0	0	0	0	0				
		Total of Ite	m 94424	0	0	0	0	0				
31		Non-financial Assets										
3112		Devices, Machinery and Equipment										
	505	Equipment, Machines and Devices										
	001	Computers and accessories	2497	0	0	0	0	0				
	005	Meteorology devices	2761	0	0	0	0	0				
	023	Electrical devices and equipment	1485	0	0	0	0	0				
		Total of Ite	m 6743	0	0	0	0	0				
		Total of Project / Treasu	ry 103202	0	D	0	0	0				
Total of Program			m 103202	0	0	0	0	0				
		Total of Chapte	er 103202	0	0	0	0	0				