Chapter: 3001 Ministry of Culture

Creation:

The cultural work in Jordan started institutionally with the establishment of the Culture and Arts Directorate in 1966. It was affiliated then to the Ministry of Culture, Information, Antiquities and Tourism until 1976. Then cultural work was affiliated to the Ministry of Culture and Youth during the years (1976-1984). Therefore, the cultural work is related to the Ministry of Culture, the cultural work stabilized at the end with the issuance of Culture Welfare Law No. (36) for the year 2006, and amending Law No. (25) for the year 2008. A number of bylaws were issued under the law to regulate its work such as Full-time Creativity Bylaw, Culture and Heritage Dissemination Bylaw, and the State Encouragement and Appreciation Awards Bylaw in addition to a number of instructions related to the cultural cities, cultural and arts festivals, the Jordanian theatre festival and the theatre season.

Vision:

National open culture with a human dimension that embodies the values of knowledge, freedom, love, virtue and beauty and promotes public taste and contributes to building a national, allegiant and well-balanced character that we may be proud of worldwide

Mission:

Promoting the Jordanian cultural act and launching it in a free innovative space as well as building the capacities of local communities to manage and deploy the cultural act to affect the quality of human life, respect cultural diversity and reflect the values of dialogue and appreciating the other

Legal Framework

Culture Welfare Law No. (36) of 2006, and amendments thereto.

Tasks of the Ministry / Department:

- Draw up the general policies of the cultural work and direct its tracks in the various sectors on the Jordanian arena in line with the general policies of the Kingdom and the national interest.
- Introduce the Arab and Islamic civilization, disseminate its mission, highlight the role of Jordan in its process and provide opportunities for its meeting and interaction with other human civilizations.
- Deepen pride and loyalty to the national culture in the Kingdom and Arab Islamic civilization and enshrine it through reviewing, analyzing, documenting and disseminating the national, Arab and Islamic legacy in ideology, sciences, literatures and arts within the nation's frame of philosophy and values.
- Enhance interest in standard Arabic language and deploy it in the various fields of life.
- Sponsor, highlight and disseminate the intellectual, cultural, and artistic innovation.
- Establish the cultural, artistic and folklore centers and museums and theater groups.
- Honor writers and authors and encourage the various talents of intellectuals and artists in the Kingdom.
- Hold and organize the cultural and art festivals, events and activities.

Ministry/Department Contribution to the Achievement of the National Objectives:

- Develop a comprehensive national culture in the Kingdom.
- Provide an appropriate climate for innovation in the art and cultural fields.
- Strengthen ties and connections with the Arab and friendly cultural organizations and institutions.

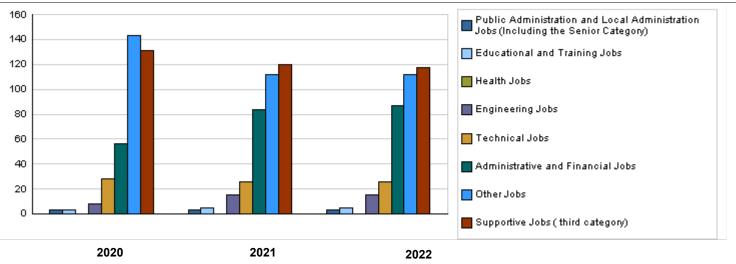
Major Issues and Challenges which face the Ministry / Department:

- Low infrastructure necessary for activating the cultural movement.
- Low coordination among the official cultural institutions and local society organizations.
- Low level of intelligentsia and innovators economically.
- **Low public awareness of cultural development importance.**
- Low private sector participation in financing cultural activities.
- **L**ow mechanism of assessing cultural policies, strategies and programs.

CHAPTER: 3001 Ministry of Culture

Strate	Strategic Objectives and Performance Indicators of the Ministry / Department											
Strategic Objective		Performance Indicator		Value	Actual Value	Target Value	Preliminary Self Evaluation		rget Valu	e		
Otrategie Objective		renormance mulcator	year		2020	2021	2021	2022	2023	2024		
1 - To disseminate the national and community	1	Number of cultural entities benefiting from support.	2009	327	950	1000	980	1000	1005	1010		
culture	2	Number of cultural entities concerned with children and women from entities benefiting from support.	2009	27	90	105	100	105	110	112		
2 - To establish, develop and update the cultural infrastructure		Number of cultural centers, houses and museums that are established or opened.	2009	6	10	12	11	12	12	12		
	2	Geographic distribution of cultural centers, houses and museums	2009	%25	%33	%40	%35	%40	%45	%50		

Number of Staff of the Ministry / Department												
Group	Job		2020			2021		Pr	elimina 2022	iry		
•		Male	Female	Total	Male	Female	Total	Male	Female	Total		
Public Administration and Local		0	0	0	0	0	0	0	0	0		
Administration Jobs (Including the Senior Category)		0	0	0	0	0	0	0	0	0		
Category)	Leadership jobs	3	0	3	3	0	3	3	0	3		
Educational and Training Jobs	Teaching and training jobs	1	2	3	2	3	5	2	3	5		
Health Jobs		0	0	0	0	0	0	0	0	0		
Engineering Jobs	Engineers	6	2	8	11	4	15	11	4	15		
Technical Jobs	Researcher and Associate Researcher	1	0	1	3	2	5	3	2	5		
	Cultural expert	0	0	0	0	0	0	0	0	0		
	Technicians	14	5	19	15	1	16	15	1	16		
	Programmers	7	1	8	2	3	5	2	3	5		
Administrative and Financial Jobs	Administrative and financial jobs	34	22	56	38	46	84	38	49	87		
Other Jobs	Other various jobs	75	68	143	52	60	112	52	60	112		
Supportive Jobs (third category)	Support jobs	104	27	131	103	17	120	103	14	117		
	Total	245	127	372	229	136	365	229	136	365		
	Total Cost of Salaries	1487157	770893	2258050	1643781	976219	2620000	1848940	1098060	2947000		



	Key Information of the Ministry / Department																
		base		Primary					E	stimat	ed	202	2				
No.	Description	year	Value	2021	Irbid	Mafraq	Jarsh	Ajloun	Amman	Balqa'	Zaraq'	Madaba	Karak	Ma'an	Tafila	Aqaba	Total
1	Number of cultural directorates	2008	12	12	1	1	1	1	4	1	1	1	1	1	1	1	15
2	Number of cultural centers	2009	5	5	1	0	0	0	1	0	2	0	0	1	0	0	5
3	Number of cultural festivals	2005	5	18	2	4	1	1	2	3	3	0	1	1	1	1	20
4	Number of published literary magazines	2005	12	18	0	0	0	0	18	0	0	0	0	0	0	0	18

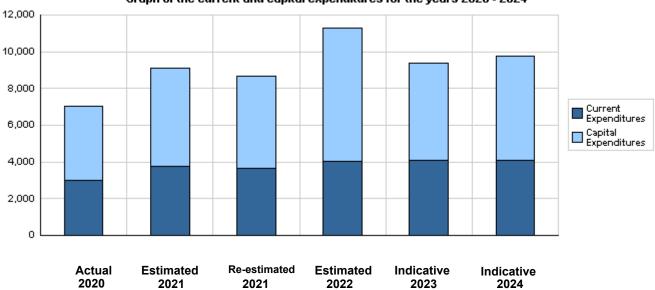
Overall Summary of Expenditures for Chapter 3001- Ministry of Culture for the Years 2020 - 2024

(In JDs)

		Actual	Estimated	Re-estimated	Estimated	Ind	icative					
	Description	2020	2021	2021	2022	2023	2024					
Group		Current E	Expenditures		l .	-						
2111	Salaries, Wages and Allowances	2,011,656	2,461,000	2,370,000	2,682,000	2,713,000	2,745,000					
2121	Social Security Contributions	246,394	250,000	250,000	265,000	270,000	280,000					
2211	Use of Goods and Services	752,777	872,100	853,000	883,000	900,000	893,000					
2511	Subsidies to Public Corporations	0	2,000	2,000	2,000	2,000	2,000					
2821	Other Current Expenditures	1,075	199,900	199,000	197,000	197,000	197,000					
	Total current expenditures	3,011,902	3,785,000	3,674,000	4,029,000	4,082,000	4,117,000					
Capital Expenditures												
2211	Use of Goods and Services	2,830,165	3,698,306	3,573,000	5,449,000	3,134,000	3,464,000					
2511	Subsidies to Public Corporations	22,500	22,000	22,000	42,000	122,000	187,000					
3111	Buildings and Constructions	1,071,574	1,515,694	1,335,000	1,640,000	1,930,000	1,750,000					
3112	Devices, Machinery and Equipment	72,291	73,000	73,000	75,000	75,000	75,000					
3113	Other Fixed Assets	0	0	0	50,000	50,000	150,000					
3122	Inventories	10,000	10,000	10,000	10,000	10,000	10,000					
	Total capital expenditures	4,006,530	5,319,000	5,013,000	7,266,000	5,321,000	5,636,000					
	Treasury	4,006,530	5,319,000	5,013,000	7,266,000	5,321,000	5,636,000					
	Total current and capital expenditures	7,018,432	9,104,000	8,687,000	11,295,000	9,403,000	9,753,000					

(Thousands of JDs)

Graph of the current and capital expenditures for the years 2020 - 2024

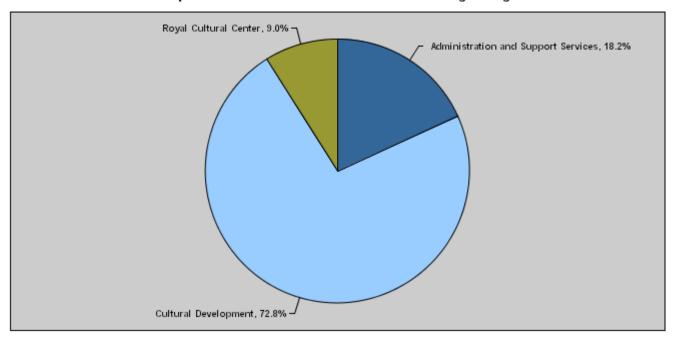


Budget of Chapter 3001 - Ministry of Culture For the Year 2022 Distributed According to Program

(In JDs)

				(/
Prog.	Description	Current	Capital	Total
	·	Expenditures	Expenditures	Expenditures
4901	Administration and Support Services	2,060,000	0	2,060,000
4905	Cultural Development	1,131,000	7,091,000	8,222,000
4910	Royal Cultural Center	838,000	175,000	1,013,000
	Total	4,029,000	7,266,000	11,295,000

Total Expenditures for the Year 2022 Distributed According to Programs



Estimated Allocations for Females distributed according to Programs for the Years 2020 - 2024

	Program	2020	2021	2022	2023	2024
4901	Administration and Support Services	551000	692300	762200	764000	767400
4905	Cultural Development	1897100	2351000	3297000	2524000	2656000
4910	Royal Cultural Center	259500	310000	336000	340000	343000
	Total	2707600	3353300	4395200	3628000	3766400

Budget Chapter 3001 - Ministry of Culture Distributed According to the Program

4901 Administration and Support Services Program

Objective of the program:

The program aims to regulate the financial and administrative affiars and preserve the continuity of the Ministry's work and its infrastructure through the optimal use for the resources and the Ministry's competences.

The strategic objective related to the program :

To disseminate the national and community culture.

Directorates associated with the program:

- 1- Administrative Affairs Directorate
- 2- Financial Affairs Directorate
- 3- Internal Control Unit
- 4- Legal Affairs Unit

Services provided by the program:

Regulating the financial and administrative affairs and preserving the continuity of the work of the Ministry and its infrastructure through the optimal use of the financial and administrative resources in the Ministry.

Staff working in the program:

The program is implemented through a functional staff in 2021 estimated with (150) staff, including (95) males and (55) females.

	Key Performance Indicators for Program											
	Performance Measurement Indicator		Value	Actual value	Target Value	Preliminary Self Evaluation		Target Va	alue			
		Year		2020	2021	2021	2022	2023	2024			
1	Degree of customer satisfaction	2009	%75	%95	%96	%94	%97	%97	%97			

Appropriations Of Administration and Support Services Program as Per Activities and Projects.												
		Actual	Estimated	Re-estimated	Estimated	Inc	dicative					
	Activities and Projects	2020	2021	2021	2022	2023	2024					
Current	Expenditures	1,489,388	1,926,000	1,870,000	2,060,000	2,064,000	2,074,000					
601	Administrative and Support Services	1,489,388	1,926,000	1,870,000	2,060,000	2,064,000	2,074,000					
Capital E	Expenditures	0	0	0	0	0	0					
	Program / Treasury	0	0	0	0	0	0					
	Total Program	1,489,388	1,926,000	1,870,000	2,060,000	2,064,000	2,074,000					

4905 Cultural Development Program

Objective of the program:

This program aims at preserving the cultural and artistic product as well as supporting the creativity intellectually, culturally and artistically.

The strategic objective related to the program:

To disseminate the national and community culture.

Directorates associated with the program:

- 1- Culture Directorates in the governorates
- 2- Martyr Wasfi Al-Tal Museum
- 3- Studies and Publication Directorate
- 4- Cultural Projects Unit
- 5- Buildings and Maintenance Directorate
- 6- Public Relations Directorate
- 7- Cultural Exchange Directorate
- 8- Cultural Organizations Directorate

Services provided by the program:

Artistic and cultural support and organization of cultural and literary activities

Staff working in the program:

governorate

719

in Balqa' governorate

Balqa' governorate

Festivals and cultural commissions 10,320

Maintenance of cultural facilities in 7,165

The program is implemented through a functional staff in 2021 estimated with (154) staff, including (93) males and (61) females.

	Key Performance Indicators for Program											
	Performance Measurement Indicator	Base Year	value	Actual value	Target Value	Preliminary Self Evaluation	Target Value					
				2020	2021	2021	2022	2023	2024			
1	Number of annual cultural activities and events	2009	282	3300	4000	3400	4010	4020	4020			
2	Number of annual cultural activities and events for children and women	2009	85	800	900	900	910	920	920			

	Appropriations	Of Cultural Devel	opment Program as I	Per Activities and Pro	jects.		(In JD
	Activities and Projects	Actual	Estimated	Re-estimated	Estimated	Inc	dicative
	Activities and Projects	2020	2021	2021	2022	2023	2024
urrent	Expenditures	904,047	1,076,500	1,039,500	1,131,000	1,163,000	1,178,000
601	Cultural development administration	904,047	1,074,500	1,037,500	1,129,000	1,161,000	1,176,000
602	Supporting cultural activities and innovation	0	2,000	2,000	2,000	2,000	2,000
apital I	Expenditures	3,838,813	5,144,000	4,838,000	7,091,000	5,146,000	5,461,000
009	Spreading cultural and arts product and supporting innovation	400,649	375,000	375,000	400,000	400,000	400,000
010	Youth and cultural events and activities	931,979	500,000	450,000	400,000	400,000	400,000
011	Jordan culture cities	358,125	260,000	260,000	260,000	260,000	260,000
015	Cultural and arts festivals and events	710,467	1,150,000	1,100,000	1,150,000	1,150,000	1,150,000
025	Cultural activities / Al-Hassan Cultural Center Karak	47,999	0	0	0	0	0
026	Establishing Ma'an Cultural Center / demands	0	924,000	924,000	2,000,000	0	0
027	Irbid the capital of Arab Culture for 2022		0	0	500,000	0	0
703	Establishing Ajloun Cultural Center / Ajloun Governorate	375,000	440,000	400,000	440,000	530,000	0
705	Establishing a Comprehansive Cultural Center / Ma'daba Governorate	0	25,694	25,000	50,000	450,000	900,000
707	Establishing Aqaba Cultural Center Aqaba Governorate	/0	0	0	250,000	350,000	600,000
708	Establishing a comprehensive cultural center / Tafila governorate	250	50,000	10,000	300,000	200,000	250,000
714	Various art and cultural activities and programs /Jerash governorate	23,539	0	0	0	0	0
715	Establishing a cultural center / Jerash governorate	696,324	1,000,000	900,000	600,000	400,000	0
716	Cultural and litrary festivals and events / Ajloun governorate	40,000	40,000	40,000	60,000	60,000	60,000
717	Cultural activities / Aqaba	15,999	10,000	10,000	25,000	50,000	100,000

40,000

55,000

35,000

55,000

55,000

60,000

70,000

70,000

90,000

80,000

Budget Chapter 3001 - Ministry of Culture Distributed According to the Program

4905	Cultural Development Progra	am					
	Appropriations	Of Cultural Devel	opment Program as I	Per Activities and Pro	jects.		(In JDs
	Activities and Projects	Actual 2020	Estimated 2021	Re-estimated 2021	Estimated 2022	2023	licative 2024
!4-1 F		0.000.040	E 444 000	4 000 000	7 004 000	TE 440 000	F 404 000
	Expenditures	3,838,813	5,144,000	4,838,000	7,091,000	5,146,000	5,461,000
720	Cultural and litrary festivals and events in Zarqa' governorate	74,505	30,000	30,000	80,000	80,000	80,000
721	Maintenance of cultural centers in Zarqa' governorate	37,500	55,000	40,000	92,000	100,000	200,000
723	Cultural and literary festivals and events in Ma'daba governorate	27,993	24,306	24,000	0	0	0
724	Complete maintenance works of Al- Hasan cultural center in Karak governorate	30,000	5,000	5,000	50,000	155,000	170,000
725	Cultural and youth activities and events / Al-Karak governorate	0	35,000	30,000	40,000	40,000	50,000
726	Support the cultural bodies and their projects/ Al-Karak governorate	0	0	0	20,000	100,000	165,000
727	Maintenance of His Highness Prince Al-Hussein Bin Abdullah II Cultural Center / Ma'an governorate	15,408	0	0	0	0	0
728	Cultural commissions and their projects in Ma'an Governorate	20,591	10,000	10,000	11,000	6,000	6,000
729	Cultural and youth activities and events / Ma'an governorate	0	0	0	5,000	10,000	10,000
731	Cultural activities / Tafila governorate	15,000	0	0	30,000	30,000	40,000
732	Holding cultural festivals and events in Irbid Governorate	0	85,000	85,000	63,000	85,000	100,000
733	Preparation and development of media programs and activities for media commissions / Ma'an Governorate	0	10,000	10,000	0	0	0
734	Cultural events, activities and projects / Mafraq Governorate	0	0	0	50,000	50,000	50,000
740	Al-Quwayrah cultural activities project (Al Thaqafeh district) / Aqaba Governorate	0	20,000	20,000	0	0	0
741	Equipments and supplies for the cultural center / Jerash Governorate	0	0	0	50,000	50,000	150,000
742	Cultural activities / Jerash governorates	0	0	0	50,000	50,000	150,000
	Program / Treasury	3,838,813	5,144,000	4,838,000	7,091,000	5,146,000	5,461,000
	Total Program	4,742,860	6,220,500	5,877,500	8,222,000	6,309,000	6,639,000

Budget Chapter 3001 - Ministry of Culture Distributed According to the Program

4910 Royal Cultural Center Program

Objective of the program:

The program aims to provide the suitable environment for cultural and artistic activities through organizing the events and activities of cultural, artistic and literary in addition for holding most of the plays and artistic events and cultural exhibitions in the Capital.

The strategic objective related to the program:

To establish, develop and update the cultural infrastructure.

Directorates associated with the program:

- 1- Administrative and Financial Affairs Directorate.
- 2- Activities Directorate

Services provided by the program:

Organize and manage the cultural, artistic and literary events, activities and exhibitions.

Staff working in the program:

The program is implemented through a functional staff in 2021 estimated with (61) staff, including (41) males and (20) females .

	Key Performance Indicators for Program											
	Performance Measurement Indicator	Base	Value	Actual value	Target Value	Preliminary Self Evaluation	•	Target Va	alue			
		Year		2020	2021	2021	2022	2023	2024			
1	Number of cultural activities	2009	110	421	421	420	425	430	435			
2	Number of children cultural activities	2009	33	141	141	140	145	150	155			

Appropriations Of Royal Cultural Center Program as Per Activities and Projects. (In JDs											
	Activities and Projects	Actual 2020	Estimated 2021	Re-estimated 2021	Estimated 2022	Indic 2023	2024				
Current	Expenditures	618,467	782,500	764,500	838,000	855,000	865,000				
601	Administration of cultural, literacy and art activities	618,467	782,500	764,500	838,000	855,000	865,000				
Capital I	Expenditures	167,717	175,000	175,000	175,000	175,000	175,000				
001	Royal Cultural Center Program Administration	167,717	175,000	175,000	175,000	175,000	175,000				
	Program / Treasury	167,717	175,000	175,000	175,000	175,000	175,000				
	Total Program	786,184	957,500	939,500	1,013,000	1,030,000	1,040,000				

Capital Expenditures Distributed According to Governorates

Chapter: 3001 Ministry of Culture (In JDs)

		Estimated	Indicative	Indicative
	Governorate	2022	2023	2024
21	Irbid Governorate	63,000	85,000	100,000
22	Mafraq Governorate	50,000	50,000	50,000
23	Jerash Governorate	700,000	500,000	300,000
24	Ajloun Governorate	500,000	590,000	60,000
31	The Capital Governorate	0	0	0
32	Balqa' Governorate	115,000	140,000	170,000
33	Zarqa Governorate	172,000	180,000	280,000
34	Ma'daba Governorate	50,000	450,000	900,000
41	Karak Governorate	110,000	295,000	385,000
42	Ma'an Governorate	16,000	16,000	16,000
43	Tafileh Governorate	330,000	230,000	290,000
44	Aqaba Governorate	275,000	400,000	700,000
	Total	2,381,000	2,936,000	3,251,000

Chapter: 3001 Ministry of Culture

(In JDs)

Curre	Current Activities Appropriations According to Program										
			Actual	Estimated	Re-estimated	Estimated	Indicative	Indicative			
Prog.		Activites		2021	2021	2022	2023	2024			
4901	601	Administrative and Support Services	1489388	1926000	1870000	2060000	2064000	2074000			
		Total of Program	1489388	1926000	1870000	2060000	2064000	2074000			
4905	601	Cultural development administration	904047	1074500	1037500	1129000	1161000	1176000			
	602	Supporting cultural activities and innovation	0	2000	2000	2000	2000	2000			
		Total of Program	904047	1076500	1039500	1131000	1163000	1178000			
4910	601	Administration of cultural, literacy and art activities	618467	782500	764500	838000	855000	865000			
		Total of Program	618467	782500	764500	838000	855000	865000			
		Total	3011902	3785000	3674000	4029000	4082000	4117000			

Capita	al Proj	ects Appropriations According to Prog	ram					
			Actual	Estimated	Re-estimated	Estimated	Indicative	Indicative
Prog.		Projects	2020	2021	2021	2022	2023	2024
4905	009	Spreading cultural and arts product and supporting innovation	400649	375000	375000	400000	400000	400000
	010	Youth and cultural events and activities	931979	500000	450000	400000	400000	400000
	011	Jordan culture cities	358125	260000	260000	260000	260000	260000
	015	Cultural and arts festivals and events	710467	1150000	1100000	1150000	1150000	1150000
	025	Cultural activities / Al-Hassan Cultural Center Karak	47999	0	0	0	0	0
	026	Establishing Ma'an Cultural Center / demands	0	924000	924000	2000000	0	0
	027	Irbid the capital of Arab Culture for 2022	0	0	0	500000	0	0
	703	Governorate	375000	440000		440000	530000	0
	705	Ma'daba Governorate	0			50000		900000
_	707	Governorate	0	0		250000	350000	600000
	708	Tafila governorate	250	50000		300000		250000
	714	Various art and cultural activities and programs /Jerash governorate	23539	0	0	0	0	0
[715		696324	1000000	900000	600000	400000	0
	716	governorate	40000	40000		60000	60000	60000
	717	Cultural activities / Aqaba governorate	15999	10000		25000	50000	100000
	718	Festivals and cultural commissions in Balqa' governorate	10320			55000		90000
	719	Maintenance of cultural facilities in Balqa' governorate	7165	55000	55000	60000	70000	80000
	720		74505	30000	30000	80000	80000	80000
	721	Maintenance of cultural centers in Zarqa' governorate	37500	55000	40000	92000	100000	200000
	723	Cultural and literary festivals and events in Ma'daba governorate				0	0	0
 -	724	center in Karak governorate	30000	5000		50000		170000
	725	governorate	0				40000	50000
	726	Karak governorate	0	0		20000	100000	165000
	727	Maintenance of His Highness Prince Al-Hussein Bin Abdullah II Cultural Center / Ma'an governorate	15408	0	0	0	0	0
	728		20591	10000	10000	11000	6000	6000
	729	governorate	0	0		5000		10000
	731	Cultural activities / Tafila governorate	15000	-		30000	30000	40000
	732	Holding cultural festivals and events in Irbid Governorate	0			63000	85000	100000
	733	Preparation and development of media programs and activities for media commissions / Ma'an Governorate	0	10000	10000	0	0	0
	734		0	0	0	50000	50000	50000
	740	Al-Quwayrah cultural activities project (Al Thaqafeh district) / Aqaba Governorate				0	0	0
	741	Jerash Governorate	0	0		50000	50000	150000
	742		0	0		50000	50000	150000
40.40	001	Total of Program					5146000	5461000
4910	001	Royal Cultural Center Program Administration	167717	175000		175000	175000	175000
		Total of Program	16//1/ 4006530	175000 5319000		175000 7266000	175000 5321000	175000 5636000
		lotai	4000000	33 19000	30 13000	1200000	332 1000	5030000

Overall Summary of Current Expenditures for the Years 2020 - 2024

Chapter: 3001 Ministry of Culture (In JDs)

nap		3007 Willistry of Culture						(IN JD
Group	Item	Description	Actual 2020	Estimated 2021	Re-estimated 2021	Estimated 2022	Indicative 2023	Indicativ 2024
21		Compensations of Employees	2020	2021	2021	2022	2023	2024
2111		Salaries, Wages and Allowances						
	101	Classified Employees	98618	76000	70000	62000	54000	46000
	102	Unclassified Employees	599728		573000	595000	608000	620000
	102	Comprehensive Contract Employees	52706		50000	51000	51000	51000
	105	Personal Cost of Living Allowance	508317		520000	537000	550000	562000
	106	Family Cost of Living Allowance	51519		49000	56000	59000	62000
	110	Overtime Allowance	0		0	100000	100000	100000
	111	Additional Allowance	375397	_	462000	486000	494000	504000
	113	Transportation Allowance	71994		95000	99000	99000	99000
	114	Transport Allowance	38610		56000	58000	58000	58000
	116	Employees' Bonuses	58860		345000	480000	480000	480000
	120	Contract Employees	155907		150000	158000	160000	163000
	120							
			2011656	2461000	2370000	2682000	2713000	2745000
121		Social Security Contributions						
	301	Social Security	246394	250000	250000	265000	270000	280000
		Total	246394	250000	250000	265000	270000	280000
22		Use of Goods and Services						
211		Use of Goods and Services						
	201	Rents	152781	172000	172000	160000	160000	160000
	201	Telecommunications Services	14989	15000	15000	15000	15000	15000
	202	Water				24000	24000	24000
	203	Electricity	16289 177694		23000 228000	233000	235000	230000
	204	Fuels	63540		47000	55000	57000	55000
		Maintenance of Machines, furniture and	3289		14000	11000		9000
	206	accessories	3209	14000	14000	11000	9000	9000
	207	Maintenance of vehicles, equipment and	11988	16000	16000	11000	11000	11000
	208	accessories Repair and maintenance of buildings and	667	5000	5000	5000	5000	5000
		accessories						40000
	209	Stationery, Publications and Office Supplies	2058		9000	10000	10000	10000
	211	Cleaning services and supplies including cleaning contracts	147467	158000	156000	170000	170000	170000
	212	Insurance	10697	16100	11000	17000	17000	17000
	213	Official Travel Missions	1968	8000	8000	12000	12000	12000
	214	Goods and services expenses	149350	149000	149000	160000	175000	175000
		Total	752777	872100	853000	883000	900000	893000
25		Subsidies						
511		Subsidies to Public Corporations						
JII	204	Subsidies to Public Corporations Subsidies to non-financial public institution		2000	2000	2000	2000	2000
	304				2000	2000	2000	2000
		Total	0	2000	2000	2000	2000	2000
28		Other Expenditures						
821		Other Current Expenditures						
	303	Scientific scholarships and training courses	1000	7000	7000	10000	10000	10000
	305	Non-Employees' Bonuses	75		192000	187000	187000	187000
		Total			199000	197000	197000	197000
		Total of Chapter	3011902	3785000	3674000	4029000	4082000	4117000

Current Expenditures According to Program and Activities for the Years 2020 - 2024

Chapter: 3001 - Ministry of Culture (In JDs)

•		3001 - Willistry Of Culture						(IN JUS
Progra	am :	4901 - Administration and Suppor	t Services					
Activi	ty :	601 - Administrative and Supp	oort Servic	es				
Group	Item	Description	Actual 2020	Estimated 2021	Re-estimated 2021	Estimated 2022	Indicative 2023	Indicativ 2024
21		Compensations of Employees						
2111		Salaries, Wages and Allowances						
	101	Classified Employees	53000	42000	40000	35000	30000	25000
	102	Unclassified Employees	289787	295000	285000		298000	302000
	103	Comprehensive Contract Employees	52706	51000	50000	51000	51000	51000
	105	Personal Cost of Living Allowance	273000	276000	265000		280000	282000
	106	Family Cost of Living Allowance	20903	22000	21000		23000	24000
	110	Overtime Allowance	0	0	0		100000	100000
	111	Additional Allowance	168744	255000	247000		260000	265000
	113	Transportation Allowance	47999	48000	45000		48000	48000
	114	Transport Allowance	23000	23000	22000		23000	23000
	116	Employees' Bonuses	25000	145000	145000		200000	200000
		Total	954139	1157000	1120000	1307000	1313000	1320000
2121		Social Security Contributions						
	301	Social Security	140895	120000	120000	127000	130000	135000
		Total	140895	120000	120000	127000	130000	135000
22		Use of Goods and Services						
2211		Use of Goods and Services						
2211								
	201	Rents Telecommunications Services	100000	100000	100000	100000	100000	100000
	202	Water	8996	9000	9000		9000	9000
	203 204	Electricity	10455 67257	15000 90000	15000 80000	15000 80000	15000 80000	15000 80000
	204	Fuels	22759	20000	20000	20000	17000	15000
	205	002 Saloon vehicles	11973	10000	10000	10000	7000	5000
		003 Transport vehicles and heavy equipment	10786	10000	10000	10000	10000	10000
	206	Maintenance of Machines, furniture and	1490	9000	9000	5000	3000	3000
		accessories	1430	9000	3000	3000	3000	3000
	207	Maintenance of vehicles, equipment and accessories	4000	9000	9000	4000	4000	4000
	208	Repair and maintenance of buildings and accessories	667	2000	2000	2000	2000	2000
	209			7000	6000		4000	4000
	211	Cleaning services and supplies including cleaning contracts	69740	75000	73000	75000	75000	75000
	212	Insurance	6000	11100	6000	6000	6000	6000
	213	Official Travel Missions	990	7000	7000		7000	7000
	214	Goods and services expenses	100000		99000	105000	105000	105000
		013 Services, security and guarding contracts	100000	99000	99000	105000	105000	105000
		Total	393354	453100	435000	432000	427000	425000
28		Other Expenditures						
2821		Other Current Expenditures						
202 I	202	·	4000	5000	0000	40000	40000	40000
	303	Scientific scholarships and training course Non-Employees' Bonuses		6000	6000	10000	10000	10000
	305		0	189900	189000		184000	184000
		Total	1000	195900	195000		194000	194000
		Total of Activity	1489388	1926000	1870000	2060000	2064000	2074000
		Total of Program	1489388	1926000	1870000	2060000	2064000	2074000

Current Expenditures According to Program and Activities for the Years 2020 - 2024

Chapter : 3001 - Ministry of Culture (In JDs)

		4005 Cultural Davidsonment						(IN JUS
		4905 - Cultural Development						
Activit	ty :	601 - Cultural development ad	Iministratio	on				
Group	Item	Description	Actual 2020	Estimated 2021	Re-estimated 2021	Estimated 2022	Indicative 2023	Indicative 2024
21		Compensations of Employees						
2111		Salaries, Wages and Allowances						
	101		13786	8000	8000	5000	4000	3000
1	102		186941				185000	190000
	105	Personal Cost of Living Allowance	143999	150000	150000	152000	155000	160000
	106		21827	23000	17000		24000	25000
	111		142638				164000	167000
	113		14600				36000	36000
	114 116	Transport Allowance Employees' Bonuses	9400 15000				23000 121000	23000 121000
	120		155907				160000	163000
	120		704098	828000			Ļ	888000
2121		Social Security Contributions	704030	020000	7 3 1000	030000	572000	000000
4141	204	,	05000	00000	00000	02000	0.4000	00000
	301		65999				94000	98000
00			65999	88000	88000	93000	94000	98000
22		Use of Goods and Services						
2211		Use of Goods and Services						
	201	Rents	52781	72000	72000	60000	60000	60000
	202		2000		2000		2000	2000
	203		2815			3000		3000
•	204	Electricity	10187		25000	28000	30000	25000
	205		27765					25000
		•	24967 2798				22000 3000	22000 3000
	206		462		2000		3000	3000
		accessories Maintenance of vehicles, equipment and	6000	5000	5000		5000	5000
		accessories	0	1000	1000	1000	1000	1000
		accessories Stationery, Publications and Office Supplies			1000			3000
-	211		25000					35000
		cleaning contracts						
	212		3000				8000	8000
	213		978	1000			5000	5000
	214	Goods and services expenses 035 Cultural and arts activities and fairs	1962	1000		3000	13000	13000
			1962		1000	3000	13000	13000
		Total	133950	156000	156000	176000	193000	188000
28		Other Expenditures						
2821		Other Current Expenditures						
	303	Scientific scholarships and training course	0		500	0	0	0
	305	Non-Employees' Bonuses	0				2000	2000
		1014.	0	2500			2000	2000
		Total of Activity	904047	1074500	1037500	1129000	1161000	1176000
Activit	tv :	602 - Supporting cultural activ	ities and i	nnovation				
Group	ltem	Description	Actual	Estimated	Re-estimated	Estimated	Indicative	Indicative
			2020	2021	2021	2022	2023	2024
				1				
25		Subsidies						
		Subsidies Subsidies to Public Corporations						
25	304		0	2000	2000	2000	2000	2000
25	304	Subsidies to Public Corporations Subsidies to non-financial public institution	0				Ļ	2000
25	304	Subsidies to Public Corporations Subsidies to non-financial public institution Total		2000	2000	2000	2000	2000
25	304	Subsidies to Public Corporations Subsidies to non-financial public institution	0		2000		Ļ	

Current Expenditures According to Program and Activities for the Years 2020 - 2024

Chapter : 3001 - Ministry of Culture (In JDs)

-		3001 - Willistry Of Culture						(IN JUS
Progra	am :	4910 - Royal Cultural Center						
Activi	ty :	601 - Administration of cultur	al, literacy	and art activ	rities			
Group	Item	Description	Actual 2020	Estimated 2021	Re-estimated 2021	Estimated 2022	Indicative 2023	Indicative 2024
21		Compensations of Employees						
2111		Salaries, Wages and Allowances						
	101	Classified Employees	31832	26000	22000	22000	20000	18000
	102	Unclassified Employees	123000	120000	115000		125000	128000
	105	Personal Cost of Living Allowance	91318	110000	105000		115000	120000
	106	Family Cost of Living Allowance	8789	11000	11000	11000	12000	13000
	111	Additional Allowance	64015	68000	65000	68000	70000	72000
	113	Transportation Allowance	9395	15000	15000	15000	15000	15000
	114	Transport Allowance	6210	12000	12000		12000	12000
	116	Employees' Bonuses	18860	114000	114000		159000	159000
		Total	353419	476000	459000	517000	528000	537000
2121		Social Security Contributions						
	301	Social Security	39500	42000	42000	45000	46000	47000
		Total	39500	42000	42000	45000	46000	47000
22		Use of Goods and Services						
2211		Use of Goods and Services						
	202	Telecommunications Services	3993	4000	4000	4000	4000	4000
	202	Water	3019	6000	5000		4000 6000	6000
	204	Electricity	100250	123000	123000	125000	125000	125000
	205	Fuels	13016	12000	12000	15000	15000	15000
	200	001 Heating	10999		9000	11000	11000	11000
		002 Saloon vehicles	2017	3000	3000	4000	4000	4000
	206	Maintenance of Machines, furniture and accessories	1337	3000	3000	3000	3000	3000
	207	Maintenance of vehicles, equipment and accessories	1988	2000	2000		2000	2000
		Repair and maintenance of buildings and accessories	0	2000	2000		2000	2000
	209	Stationery, Publications and Office Supplies			2000		3000	3000
	211	Cleaning services and supplies including cleaning contracts	52727	58000	58000	60000	60000	60000
	212	Insurance	1697	2000	2000	3000	3000	3000
	214	Goods and services expenses	47388	49000	49000	52000	57000	57000
		013 Services, security and guarding contracts	46260	48000	48000	50000	55000	55000
		035 Cultural and arts activities and fairs	1128	1000	1000	2000	2000	2000
		Total	225473	263000	262000	275000	280000	280000
28		Other Expenditures						
2821		Other Current Expenditures						
-041	303	Scientific scholarships and training course	dn de	500	500	0	0	0
	305	Non-Employees' Bonuses	75	1000	1000	1000	1000	1000
	305		75 75	1500	1500		1000	1000
		Total Total Total	618467	782500	764500	838000	855000	865000
		Total of Program	618467	782500	764500	838000	855000	865000
		Total of Chapter	3011902	3785000	3674000	4029000	4082000	4117000

Overall Summary of Capital Expenditures for the Years 2020 - 2024

Chapter: 3001 Ministry of Culture (In JDs)

Jiiapte		Description	Actual	Estimated	Re-estimated	Estimated	Indicative	Indicative
Group	Item		2020	2021	2021	2022	2023	2024
		Expenditures						
22		Use of Goods and Services						
2211		Use of Goods and Services						
	510	Buildings and facilities repair and maintenance	202204	230000	215000	317000	440000	565000
	512	Operating and Sustaining Expenditures	2627961	3468306	3358000	5132000	2694000	2899000
		Total	2830165	3698306	3573000	5449000	3134000	3464000
25		Subsidies						
2511		Subsidies to Public Corporations						
	520	Subsidies to non-financial public corporations/capital	22500	22000	22000	42000	122000	187000
		Total	22500	22000	22000	42000	122000	187000
		Fixed Assets						
31		Non-financial Assets						
3111		Buildings and Constructions						
	508	Works and Constructions	1071574	1515694	1335000	1640000	1930000	1750000
		Total	1071574	1515694	1335000	1640000	1930000	1750000
3112		Devices, Machinery and Equipment						
	505	Equipment, Machines and Devices	72291	73000	73000	75000	75000	75000
		Total	72291	73000	73000	75000	75000	75000
3113		Other Fixed Assets						
	511	Equipping and furnishing	0	0	0	50000	50000	150000
		Total	0	0	0	50000	50000	150000
3122		Inventories						
	503	Materials and supplies	10000	10000	10000	10000	10000	10000
		Total	10000	10000	10000	10000	10000	10000
		Total of Chapter	4006530	5319000	5013000	7266000	5321000	5636000

Capital Expenditures According to Program and Projects for the Years 2020 - 2024

Ministry of Culture

Chapter: 3001 (In JDs) **Cultural Development** Program Spreading cultural and arts product and supporting innovation **Project** Fund Source 102001 Capital (Treasury) Estimated Re-estimated Estimated Indicative Indicative Description Actual Group item Use of Goods and Services Use of Goods and Services Buildings and facilities repair and maintenance **Buildings and facilities maintenance** Total of Item **Operating and Sustaining Expenditures** Cultural and arts festivals and events **Cultural activities** Total of Item Non-financial Assets Devices, Machinery and Equipment **Equipment, Machines and Devices** Computers and accessories Office supplies and equipment Total of Item Total of Project / Treasury Youth and cultural events and activities **Project** Fund Source 102001 Capital (Treasury) Estimated Re-estimated Estimated Indicative Description Actual Indicative Group item Use of Goods and Services Use of Goods and Services **Operating and Sustaining Expenditures** Cultural and arts festivals and events Total of Item Subsidies Subsidies to Public Corporations Subsidies to non-financial public corporations/capital King Abdullah Cultural Award/ Al Al-Bayt Institut 22500 **Total of Item** Total of Project / Treasury Jordan culture cities **Project** Fund Source 102001 Capital (Treasury) Estimated Re-estimated Estimated Description Actual Indicative Indicative Group item Use of Goods and Services Use of Goods and Services **Operating and Sustaining Expenditures** Cultural and arts festivals and events Total of Item Total of Project / Treasury

Chapter: 3001 **Ministry of Culture** (In JDs) **Cultural Development** Program 4905 Cultural and arts festivals and events 015 **Project** Fund Source 102001 Capital (Treasury) Description Estimated Re-estimated Estimated Indicative Indicative Actual Group item 2020 2021 2021 2022 2023 2024 Use of Goods and Services 22 Use of Goods and Services 2211 512 **Operating and Sustaining Expenditures** 039 Cultural and arts festivals and events 100000 100000 250000 250000 250000 97640 110 Jerash Festival for Culture and Arts 612827 1050000 1000000 900000 900000 900000 710467 1150000 1100000 1150000 1150000 1150000 Total of Item 710467 1150000 1100000 1150000 1150000 1150000 Total of Project / Treasury Cultural activities / Al-Hassan Cultural Center Karak **Project** Fund Source 102001 Capital (Treasury) Estimated Re-estimated Estimated Description **Actual** Indicative Indicative Group item 2020 2022 2023 2024 2021 2021 Use of Goods and Services 22 2211 Use of Goods and Services 512 **Operating and Sustaining Expenditures** 039 Cultural and arts festivals and events 47999 0 Total of Item 47999 0 0 0 47999 Total of Project / Treasury 0 0 026 Establishing Ma'an Cultural Center / demands **Proiect** Fund Source 102001 Capital (Treasury) Description Estimated Re-estimated Estimated Indicative Indicative Actual Group item 2020 2021 2022 2023 2024 2021 22 Use of Goods and Services 2211 Use of Goods and Services 512 **Operating and Sustaining Expenditures** 118 Repayment of due claims 924000 924000 2000000 0 Total of Item 924000 924000 2000000 0 924000 924000 2000000 Total of Project / Treasury n 0 Irbid the capital of Arab Culture for 2022 **Project** Fund Source 102001 Capital (Treasury) Estimated Re-estimated Estimated Indicative Indicative Description Actual item 2020 2021 2022 2023 2024 Group 2021 Use of Goods and Services 22 2211 Use of Goods and Services 512 Operating and Sustaining Expenditures Cultural and arts festivals and events 039 500000 0 n 0 500000 Total of Item 0 Total of Project / Treasury 0 500000 Establishing Ajloun Cultural Center / Ajloun Governorate 703 **Project** Fund Source 102001 Capital (Treasury) Estimated Re-estimated Estimated Indicative Description **Actual** Indicative Group item 2020 2021 2021 2022 2023 2024 Non-financial Assets 31 **Buildings and Constructions** 3111 508 Works and Constructions 040 Constructions 375000 440000 400000 440000 530000 375000 440000 400000 440000 530000 Total of Item Total of Project / Treasury 375000 440000 400000 440000 530000 0

Chapter: 3001 **Ministry of Culture** (In JDs) 4905 Cultural Development Program Establishing a Comprehansive Cultural Center / Ma'daba Governorate 705 **Project** Fund Source 102001 Capital (Treasury) Estimated Re-estimated Estimated Indicative Indicative Description Actual Group item 2020 2021 2021 2022 2023 2024 Non-financial Assets 31 3111 **Buildings and Constructions** 508 **Works and Constructions** 040 Constructions 25000 50000 450000 900000 25694 Total of Item 25694 25000 50000 450000 900000 25694 25000 50000 450000 900000 Total of Project / Treasury Establishing Aqaba Cultural Center / Aqaba Governorate 707 **Project** Fund Source 102001 Capital (Treasury) Estimated Re-estimated Estimated Indicative Indicative Description Actual Group item 2020 2021 2021 2022 2023 2024 31 Non-financial Assets **Buildings and Constructions** 3111 508 **Works and Constructions** 040 Constructions 250000 350000 600000 250000 350000 600000 Total of Item 0 250000 350000 600000 Total of Project / Treasury 708 Establishing a comprehensive cultural center / Tafila governorate **Project** Fund Source 102001 Capital (Treasury) Estimated Re-estimated Estimated Indicative Indicative Description **Actual** Group item 2020 2021 2021 2022 2023 2024 31 Non-financial Assets 3111 **Buildings and Constructions** 508 Works and Constructions 040 Constructions 50000 10000 300000 200000 250000 250 250000 Total of Item 250 50000 10000 300000 200000 50000 10000 300000 200000 250000 Total of Project / Treasury Various art and cultural activities and programs /Jerash governorate 714 **Project** Fund Source 102001 Capital (Treasury) Estimated Re-estimated Estimated Description Actual Indicative Indicative Group item 2020 2021 2023 2024 2021 Use of Goods and Services 22 2211 Use of Goods and Services 512 **Operating and Sustaining Expenditures** 039 Cultural and arts festivals and events 23539 b 0 0 0 23539 Total of Item n n 23539 **Total of Project / Treasury** Establishing a cultural center / Jerash governorate 715 **Proiect** Fund Source 102001 Capital (Treasury) Description Actual Estimated Re-estimated Estimated Indicative Indicative Group item 2020 2021 2021 2022 2023 2024 Non-financial Assets 31 3111 **Buildings and Constructions** 508 Works and Constructions 013 Construction of buildings 696324 1000000 900000 600000 400000 Total of Item 696324 1000000 900000 600000 400000 900000 400000 Total of Project / Treasury 696324 1000000 600000

Ministry of Culture

Chapter: 3001 (In JDs) **Cultural Development** Program Cultural and litrary festivals and events / Ajloun governorate **Project** Fund Source 102001 Capital (Treasury) Estimated Re-estimated Estimated Indicative Indicative Description Actual Group item Use of Goods and Services Use of Goods and Services **Operating and Sustaining Expenditures** Cultural and arts festivals and events Total of Item Total of Project / Treasury Cultural activities / Aqaba governorate **Project** Fund Source 102001 Capital (Treasury) Estimated Re-estimated Estimated Indicative Indicative Description Actual Group item Use of Goods and Services Use of Goods and Services **Operating and Sustaining Expenditures** Cultural and arts festivals and events Total of Item Total of Project / Treasury 718 Festivals and cultural commissions in Balqa' governorate **Project** Fund Source 102001 Capital (Treasury) Estimated Re-estimated Estimated Indicative Indicative Description **Actual** Group item Use of Goods and Services Use of Goods and Services Operating and Sustaining Expenditures Cultural and arts festivals and events Total of Item Total of Project / Treasury Maintenance of cultural facilities in Balga' governorate **Project** Fund Source 102001 Capital (Treasury) Estimated Re-estimated Estimated Description Actual Indicative Indicative Group item Use of Goods and Services Use of Goods and Services Buildings and facilities repair and maintenance **Buildings and facilities maintenance** Total of Item **Total of Project / Treasury** Cultural and litrary festivals and events in Zarqa' governorate **Project** Fund Source 102001 Capital (Treasury) Description Estimated Re-estimated Estimated Indicative Indicative Actual Group item Use of Goods and Services Use of Goods and Services Operating and Sustaining Expenditures Cultural and arts festivals and events Total of Item Total of Project / Treasury

Ministry of Culture

Chapter: 3001 (In JDs) **Cultural Development** Program Maintenance of cultural centers in Zarga' governorate **Project** Fund Source 102001 Capital (Treasury) Estimated Re-estimated Estimated Indicative Indicative Description Actual Group item Use of Goods and Services Use of Goods and Services Buildings and facilities repair and maintenance **Buildings and facilities maintenance** Total of Item Total of Project / Treasury Cultural and literary festivals and events in Ma'daba governorate **Project** Fund Source 102001 Capital (Treasury) Estimated Re-estimated Estimated Indicative Indicative Description Actual Group item Use of Goods and Services Use of Goods and Services **Operating and Sustaining Expenditures** Cultural and arts festivals and events Total of Item Total of Project / Treasury Complete maintenance works of Al-Hasan cultural center in Karak governorate **Project** Fund Source 102001 Capital (Treasury) Description Estimated Re-estimated Estimated Indicative Indicative **Actual** Group item Use of Goods and Services Use of Goods and Services Buildings and facilities repair and maintenance **Buildings and facilities maintenance** Total of Item Total of Project / Treasury Cultural and youth activities and events / Al-Karak governorate **Project** Fund Source 102001 Capital (Treasury) Estimated Re-estimated Estimated Description Actual Indicative Indicative Group item Use of Goods and Services Use of Goods and Services **Operating and Sustaining Expenditures** Cultural and arts festivals and events Total of Item Total of Project / Treasury Support the cultural bodies and their projects/ Al-Karak governorate **Proiect** Fund Source 102001 Capital (Treasury) Description Actual Estimated Re-estimated Estimated Indicative Indicative Group item Subsidies Subsidies to Public Corporations Subsidies to non-financial public corporations/capital **Cultural Commissions** b Total of Item **Total of Project / Treasury**

Chapter: 3001 **Ministry of Culture** (In JDs) 4905 Cultural Development Program Maintenance of His Highness Prince Al-Hussein Bin Abdullah II Cultural Center / Ma'an governorate 727 **Project** Fund Source 102001 Capital (Treasury) Estimated Re-estimated Estimated Indicative Indicative Description Actual Group item 2020 2021 2021 2022 2023 2024 Use of Goods and Services 22 Use of Goods and Services 2211 510 Buildings and facilities repair and maintenance 008 **Buildings and facilities maintenance** 15408 Total of Item 15408 0 0 0 15408 Total of Project / Treasury 0 0 Cultural commissions and their projects in Ma'an Governorate 728 **Project** Fund Source 102001 Capital (Treasury) Estimated Re-estimated Estimated Indicative Indicative Description Actual 2022 Group item 2020 2021 2021 2023 2024 Use of Goods and Services 22 Use of Goods and Services 2211 512 **Operating and Sustaining Expenditures** Cultural and arts festivals and events 11000 039 10000 6000 6000 20591 10000 Total of Item 20591 10000 10000 11000 6000 6000 10000 11000 6000 6000 10000 Total of Project / Treasury 20591 Cultural and youth activities and events / Ma'an governorate 729 **Project** Fund Source 102001 Capital (Treasury) Estimated Re-estimated Estimated Indicative Description Indicative **Actual** Group item 2020 2021 2021 2022 2023 2024 22 Use of Goods and Services 2211 Use of Goods and Services 512 Operating and Sustaining Expenditures 039 Cultural and arts festivals and events 5000 10000 10000 Total of Item 0 5000 10000 10000 Total of Project / Treasury 0 5000 10000 10000 0 Cultural activities / Tafila governorate 731 **Project** Fund Source 102001 Capital (Treasury) Estimated Re-estimated Estimated Description Actual Indicative Indicative Group item 2020 2021 2023 2024 Use of Goods and Services 22 2211 Use of Goods and Services 512 **Operating and Sustaining Expenditures** 039 Cultural and arts festivals and events 15000 30000 30000 40000 b 15000 30000 30000 40000 Total of Item 15000 30000 30000 40000 **Total of Project / Treasury** Holding cultural festivals and events in Irbid Governorate 732 **Project** Fund Source 102001 Capital (Treasury) Description Actual Estimated Re-estimated Estimated Indicative Indicative Group item 2020 2021 2021 2022 2023 2024 Use of Goods and Services 22 2211 Use of Goods and Services 512 Operating and Sustaining Expenditures 039 Cultural and arts festivals and events 85000 63000 85000 100000 85000 Total of Item 0 85000 85000 63000 85000 100000 63000 85000 100000 Total of Project / Treasury 85000 85000

Ministry of Culture

Chapter: 3001 (In JDs) **Cultural Development** Program 4905 Preparation and development of media programs and activities for media commissions / Ma'an Governorate 733 **Project** Fund Source 102001 Capital (Treasury) Estimated Re-estimated Estimated Indicative Indicative Description Actual Group item 2020 2021 2021 2022 2023 2024 Use of Goods and Services 22 Use of Goods and Services 2211 512 **Operating and Sustaining Expenditures** Promotion, advertising and awareness 10000 10000 Total of Item 10000 10000 0 0 10000 10000 Total of Project / Treasury 0 Cultural events, activities and projects / Mafrag Governorate 734 **Project** Fund Source 102001 Capital (Treasury) Estimated Re-estimated Estimated Indicative Indicative Description Actual 2022 Group item 2020 2021 2021 2023 2024 Use of Goods and Services 22 Use of Goods and Services 2211 512 **Operating and Sustaining Expenditures** Cultural and arts festivals and events 50000 039 50000 50000 Total of Item 50000 50000 50000 50000 50000 50000 Total of Project / Treasury 0 Al-Quwayrah cultural activities project (Al Thaqafeh district) / Aqaba Governorate 740 **Project** Fund Source 102001 Capital (Treasury) Description Estimated Re-estimated Estimated Indicative Indicative **Actual** Group item 2020 2021 2021 2022 2023 2024 22 Use of Goods and Services 2211 Use of Goods and Services 512 **Operating and Sustaining Expenditures** 143 **Cultural activities** 20000 20000 0 0 Total of Item 20000 20000 Total of Project / Treasury 20000 20000 0 0 Equipments and supplies for the cultural center / Jerash Governorate 741 **Project** Fund Source 102001 Capital (Treasury) Estimated Re-estimated Estimated Indicative Description Actual Indicative Group item 2020 2021 2023 2024 31 Non-financial Assets 3113 Other Fixed Assets 511 **Equipping and furnishing** 008 Furnishing and equipping cultural centers and 50000 50000 150000 b theaters 50000 150000 **Total of Item** 0 50000 50000 50000 150000 **Total of Project / Treasury** 0 D 742 Cultural activities / Jerash governorates **Project** Fund Source 102001 Capital (Treasury) Estimated Re-estimated Estimated Indicative Indicative Description Actual Group item 2020 2021 2021 2022 2023 2024 22 Use of Goods and Services Use of Goods and Services 2211 512 **Operating and Sustaining Expenditures** 143 Cultural activities 50000 50000 150000 0 50000 50000 150000 0 **Total of Item** Total of Project / Treasury 50000 50000 150000 3838813 7091000 5461000 5144000 4838000 5146000 **Total of Program**

Capital Expenditures According to Program and Projects for the Years 2020 - 2024

Chapter: 3001 Ministry of Culture (In JDs)

Pro	gram	4910 Royal Cultural Center						
Pr	oject	001 Royal Cultural Center Program Ad	ministration					
Fund	Sourc	e102001 Capital (Treasury)						
Group	item	Description	Actual 2020	Estimated 2021	Re-estimated 2021	Estimated 2022	Indicative 2023	Indicative 2024
22		Use of Goods and Services						
2211		Use of Goods and Services						
	510	Buildings and facilities repair and maintenance						
	009	Buildings repair and renovation	58134	65000	65000	65000	65000	65000
		Total of Item	58134	65000	65000	65000	65000	65000
	512	Operating and Sustaining Expenditures						
	039	Cultural and arts festivals and events	76433	75000	75000	75000	75000	75000
		Total of Item	76433	75000	75000	75000	75000	75000
31		Non-financial Assets						
3112		Devices, Machinery and Equipment						
	505	Equipment, Machines and Devices						
	001	Computers and accessories	14684	15000	15000	15000	15000	15000
	026	Studio equipment	5000	5000	5000	5000	5000	5000
	068	Solar cells generating the electric energy	3466	5000	5000	5000	5000	5000
		Total of Item	23150	25000	25000	25000	25000	25000
3122		Inventories						
	503	Materials and supplies						
	007	Lighting supplies	10000	10000	10000	10000	10000	10000
		Total of Item	10000	10000	10000	10000	10000	10000
		Total of Project / Treasury	167717	175000	175000	175000	175000	175000
		Total of Program	167717	175000	175000	175000	175000	175000
		Total of Chapter	4006530	5319000	5013000	7266000	5321000	5636000