Chapter: 2601 Ministry of Higher Education and Scientific Research

Creation: The Ministry of Higher Education & Scientific Research was established in 1985 under Law No.

(28) for the year 1985 with aim of implementing the general policy of higher education in its fields of educational, cultural, learning, scientific and research within the Higher Education institutions and practice its tasks and powers to achieve the objectives of Higher Education pursuant to the provisions of Higher Education and Scientific Research Law No. (17) for the

year 2018.

Vision: A distinctive high quality higher education services with oriented outcome

Mission: Implementing the public policies of the Hashemite Kingdom of Jordan and providing services

in the fields of higher education and scientific research through regulating and supervising higher education institutions, advisory centers and cultural offices both at home and abroad, enabling them and raising their efficiency and effectiveness, as well as mainstreaming and computerizing procedures, raising the quality of performance to serve the costumers, and providing recognition to Non-Jordanian Higher Education institutions and the equivalence of its diplomas and supporting distinctive and needy students through the Student Support Fund, the application of admission policies and decisions approved by the Higher Education Council, follow-up of their implementation, and representation of higher education In various forums and building partnerships locally and internationally to achieve sustainable development and

the development of an integrated education system.

Legal Framework High Education and Scientific Research Law No. (17) for the year 2018

Tasks of the Ministry / Department:

- Implement the general policy of high education in its educational, cultural, teaching, scientific and research fields in high education institutions.
- Coordinate between the higher education institutions in the Kingdom to utilize their educational, research and consultative capacities.
- Conclude scientific and cultural agreements related to higher education and scientific research with relevant institutions in the Arab, foreign and islamic countries and the regional and international organizations.
- Represent the Kingdom in local and foreign seminars and conferences related to the higher education
- Recognize the Non-Jordanian higher education institutions and equialize certificates issued by them as per a regulation issued for this end.
- Put in place the foundations for delegating scholarships of higher education institutions inside and outside the Kingdom and regulate the issues of delegation and supervise it.
- Follow up the affairs of Jordanian students abroad.
- Organize the affairs of students coming to the Kingdom and its deployed students, and matters of scientific delegations in cooperation and coordination with the relevant authorities.
- Prepare and provide qualified administrative and technical bodies are capable of carrying out the council's tasks and following up its affairs.
- Provide the council with any available studies, information and data related to higher education and scientific research.
- Organize the affairs of offices that provide services to students of higher education, including liaison offices and branches of foreign universities that are not affiliated with higher education institutions, and determining their licensing fees and the penalties imposed for violating them according to system to be issued for this purpose.
- Provide grants and loans for students in the official universities as per a regulation issued for this end
- Implement the agreements and educational exchange programs between the Kingdom and other countries and institutions according to system to be issued for this purpose.

Ministry/Department Contribution to the Achievement of the National Objectives:

- Access to high-quality higher education capable of preparing human cadres that meet the current and future needs of society, compete regionally and internationally.
- Support the applied scientific research, raising its level, and linking it to the objectives of comprehensive and sustainable development.
- Provide fair opportunities based on foundations of equality for all eligible students based on merit and capabilities.

Ministry/Department Contribution to the Achievement of the National Objectives:

- Ensure the equal opportunities for all students to access education

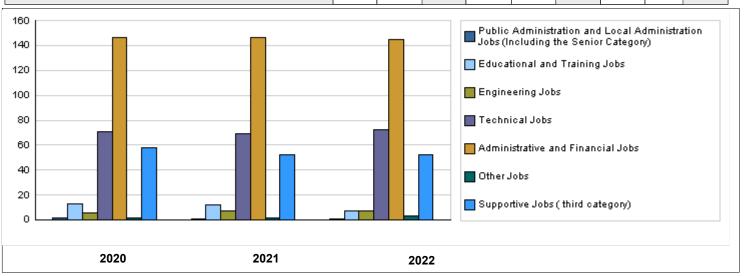
Major Issues and Challenges which face the Ministry / Department:

- University Admission: Increased numbers of students in universities and their increasing proportion to faculty members, unequal opportunities and weakness in the educational system and its inability to equip graduates with competencies in line with the labor market requirements.
- Technical Education: Reduced percentage of students enrolled in technical education to the total students in the higher education sector has led to an increase in the unemployment rate among university graduates.
- Higher Education Quality: lack of effective quality system in universities that focus on distinguished preparation for learning outcomes and optimal use of resources and sources, integrated Foundation for University environment, infrastructure and efficiency of governance and management.
- Scientific Research: weakness of the research and creative production in universities and lack of applied research for scientific matters related to national priorities and non-availability of financing sources, components, mechanisms and stimulated systems for research and creativity.

CHAPTER: 2601 Ministry of Higher Education and Scientific Research

Strate	gic	Objectives and Performa	nce In	dicato	rs of th	e Minis	try / De	partmei	nt	
Strategia Objective		B. f I. floor	Base	Value	Actual Value	Target Value	Preliminary Self Evaluation	Ta	е	
Strategic Objective		Performance Indicator	year		2020	2021	2021	2022	2023	2024
1 - To improve the quality of learning and education by adopting best	1	Number of students to each member of the teaching faculty in the official universities	2019	28	30	31	31	32	33	34
international practices, integrating technology into education, and	2	Number of saturated majors that were canceled or frozen	2019	9	15	15	15	16	17	18
linking higher education outcomes with the needs of labor market.	3	Number of created and required majors for the labor market	2019	30	71	71	71	74	76	78
or labor market.	4	Number of accredited specializations regionally and internationally	2019	18	23	23	23	25	27	29
2 - To provide fair opportunities based on principles of equality for all eligible students on basis of merit.	1	Number of students benefiting from financial subsidy provided by the Student Support Fund in Jordanian public universities	2019	40236	43000	44000	44000	45000	46000	47000

Number of Staff of the Ministry / Department										
Group	Job		2020			2021		Preliminary 2022		
•		Male	Female	Total	Male	Female	Total	Male	Female	Total
Public Administration and Local Administration Jobs (Including the Senior	Supervisory and leadership jobs	2	0	2	1	0	1	1	0	1
Category)		0	0	0	0	0	0	0	0	0
Educational and Training Jobs	Consultant/ Cultural Attache	4	0	4	4	0	4	5	0	5
	manager, head of department and supervisor	9	0	9	8	0	8	2	0	2
Engineering Jobs	Various engineering and technical jobs	5	1	6	6	1	7	6	1	7
Technical Jobs	Technical jobs	31	40	71	32	37	69	35	37	72
Administrative and Financial Jobs	Administrative and financial jobs	69	77	146	68	78	146	68	77	145
Other Jobs	Analyst, Translator	1	1	2	1	1	2	2	1	3
Supportive Jobs (third category)	Support jobs	48	10	58	43	9	52	43	9	52
	Total	169	129	298	163	126	289	162	125	287
	Total Cost of Salaries	1602768	1223414	2826182	1588263	1227737	2816000	1824899	1408101	3233000



	Ke	ey Information o	f the Ministry / De	epartment		
No.	Description	2018	2019	2020	2021	2022
1	Number of faculty members in the Jordanian universities (public and private)	10666	10928	11500	11500	11750
2	Number of faculty members in the Jordanian community colleges (public and private)	1107	1200	1200	1200	1270
3	Students enrolled in the bachelor level in the Jordanian universities (public and private)	264442	274788	277000	300000	320000
4	Students enrolled in higher studies in the Jordanian universities (public and private)	26358	27632	35000	35000	36000
5	Students enrolled in the Jordanian community colleges (public and private)	21792	37084	22200	25000	27500
6	Number of Jordanian universities (public and private)	36	36	35	35	36
7	Number of Jordanian community colleges (public and private)	43	43	42	42	45

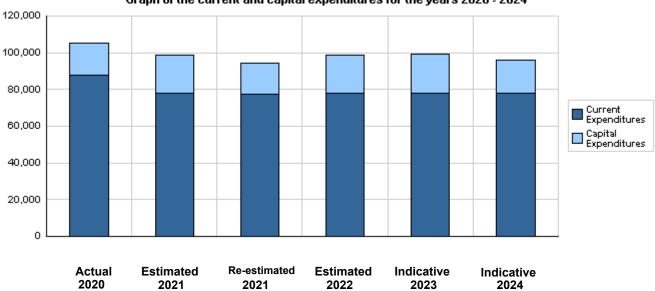
Overall Summary of Expenditures for Chapter 2601- Ministry of Higher Education and Scientific Research for the Years 2020 - 2024

(In JDs)

		Actual	Estimated	Re-estimated	Estimated	Indi	cative
	Description	2020	2021	2021	2022	2023	2024
Group		Current E	xpenditures	·	'	'	
2111	Salaries, Wages and Allowances	2,555,635	2,987,000	2,551,000	2,943,000	2,983,000	3,021,000
2121	Social Security Contributions	270,547	290,000	265,000	290,000	295,000	300,000
2211	Use of Goods and Services	413,561	553,000	522,000	532,000	527,000	522,000
2511	Subsidies to Public Corporations	80,250,929	70,350,000	70,350,000	70,350,000	70,350,000	70,350,000
2821	Other Current Expenditures	4,322,932	3,905,000	3,875,000	3,925,000	4,000,000	4,000,000
	Total current expenditures	87,813,604	78,085,000	77,563,000	78,040,000	78,155,000	78,193,000
		Capital E	xpenditures				
2111	Salaries, Wages and Allowances	21,202	30,000	30,000	30,000	30,000	30,000
2211	Use of Goods and Services	160,986	272,000	257,000	285,000	310,000	50,000
2511	Subsidies to Public Corporations	10,000,000	10,000,000	10,000,000	10,000,000	10,000,000	10,000,000
3111	Buildings and Constructions	6,207,316	8,467,000	4,980,000	8,800,000	8,850,000	7,900,000
3112	Devices, Machinery and Equipment	441,338	1,185,000	1,105,000	560,000	210,000	50,000
3113	Other Fixed Assets	401,964	835,000	670,000	1,210,000	1,500,000	0
	Total capital expenditures	17,232,806	20,789,000	17,042,000	20,885,000	20,900,000	18,030,000
	Treasury	17,232,806	20,789,000	17,042,000	20,885,000	20,900,000	18,030,000
	Total current and capital expenditures	105,046,410	98,874,000	94,605,000	98,925,000	99,055,000	96,223,000

(Thousands of JDs)

Graph of the current and capital expenditures for the years 2020 - 2024

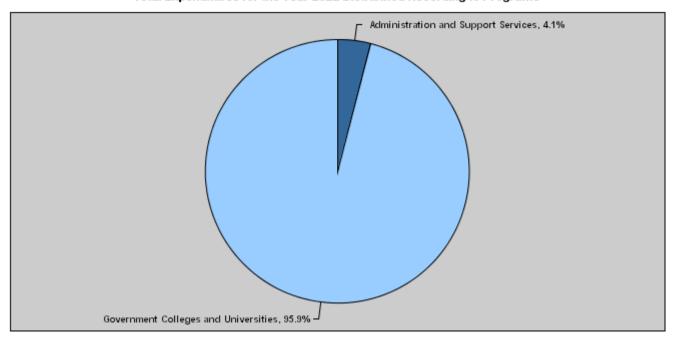


Budget of Chapter 2601 - Ministry of Higher Education and Scientific Research For the Year 2022 Distributed According to Program

(In JDs)

Prog.	Description	Current	Capital	Total
	•	Expenditures	Expenditures	Expenditures
4501	Administration and Support Services	3,945,000	120,000	4,065,000
4505	Government Colleges and Universities	74,095,000	20,765,000	94,860,000
	Total	78,040,000	20,885,000	98,925,000

Total Expenditures for the Year 2022 Distributed According to Programs



Estimated Allocations for Females distributed according to Programs for the Years 2020 - 2024

	Program	2020	2021	2022	2023	2024
4501	Administration and Support Services	1497000	1544000	1737000	1753000	1770000
4505	Government Colleges and Universities	37141000	32584000	32635000	32635000	32635000
	Total	38638000	34128000	34372000	34388000	34405000

Budget Chapter 2601 - Ministry of Higher Education and Scientific Research Distributed According to the Program

4501 Administration and Support Services Program

Objective of the program:

The program aims to improve the administrative capacities for all administrative units in the Ministry and improve the management of programs and projects implemented by the Ministry.

The strategic objective related to the program:

To improve the quality of learning and education by adopting best international practices, integrating technology into education, and linking higher education outcomes with the needs of labor market

Directorates associated with the program:

- Human Resources & Performance Development Directorate. - Financial Affairs Directorate. - Information Technology & Electronic Transformation Directorate - Higher Education Institutions Directorate. - Scholarships Directorate. - Recognition & Equivalence of Diplomas Directorate. - Internal Control Directorate. - Legal Affairs Directorate - Unified Admission Coordination Unit. - Diwan Unit - Secretariat of the Higher Education Council. - Cultural offices in public and private universities - Directorate of Scientific Research & Innovation Support Fund.

Services provided by the program:

- 1- Provide support to the various activities of the Ministry.
- 2- Provide the administrative infrastructure (as computerization, administrative transport means and providing furniture).
- 3- Disburse employees' salaries and allowances.
- 4- Train and qualify the staff working in the Ministry.
- 5- Provide support and qualitative services to students and institutions of the higher education and researchers.
- 6- Audit, follow up and issue the results of unified admission of the general secondary certificate graduates to the public Jordanian universities

Staff working in the program:

The program is implemented through a functional staff in 2021 estimated with (281) staff, including (155) males and (126) females .

	Key Performance Indicators for Program											
	Performance Measurement Indicator	Base	Value	Actual value	Target Value	Preliminary Self Evaluation	•	Target Va	alue			
		Year		2020	2021	2021	2022	2023	2024			
1	Percentage of qualified employees	2019	%92	%95	%95	%95	%96	%97	%97			
2	Satisfaction degree of the Ministry's clients	2019	%79	%58	%86	%86	%87	%88	%89			

•	Appropriations Of Adm	inistration and Su	ipport Services Progr	am as Per Activities	and Projects.	·	(In JDs
	Activities and Projects	Actual 2020	Estimated 2021	Re-estimated 2021	Estimated 2022	2023	dicative 2024
Current	Expenditures	3,401,191	4,030,000	3,508,000	3,945,000	3,985,000	4,023,000
601	Administrative and Support Services	3,401,191	4,030,000	3,508,000	3,945,000	3,985,000	4,023,000
Capital E	Expenditures	99,998	440,000	400,000	120,000	110,000	100,000
005	Project of Higher Education Reform for Knowledge Economy	99,998	140,000	100,000	120,000	110,000	100,000
007	Electricity Generation of Solar Energy System	0	300,000	300,000	0	0	0
	Program / Treasury	99,998	440,000	400,000	120,000	110,000	100,000
	Total Program	3 501 189	4 470 000	3 908 000	4 065 000	4 095 000	4 123 000

4505 Government Colleges and Universities Program

Objective of the program:

The program aims to provide the academic environment and research capacities to the universities, keep up with developments in information technology and deploy it in the administration, academic programs and support to the infrastructure of the universities.

The strategic objective related to the program:

To provide fair opportunities based on principles of equality for all eligible students on basis of merit

Directorates associated with the program:

Financial Affairs Directorate - Scholarships Directorate - Secretariat of the Higher Education Council.

Services provided by the program:

- 1- Provide the required infrastructure (developmental projects) to keep pace with the teaching process in universities and colleges optimally.
- 2- Increase the number of beneficiaries from grants and loans provided by the Needy Student Support Fund.
- 3- Develop the research capacities of colleges and universities students through supporting laboratories and creating incubators.
- 4- Distribute the government financial support to universities suffering from difficult financial conditions.
- 5- Support and develop technical education for some official universities to cover the remaining obligations.

Staff working in the program:

The program is implemented through a functional staff in 2021 estimated with (8) staff, including (8) males and (0) females.

	Key Performance Indicators for Program										
	Performance Measurement Indicator		Value	Actual value	Target Value	Preliminary Self Evaluation	-	Γarget Va	llue		
		Year		2020	2021	2021	2022	2023	2024		
1	Percentage of higher education students enrolled in community colleges	2019	%11	%7	%7	%7	%8	%9	%10		
2	Number of students benefiting from grants and loans	2019	40236	43000	44000	44000	45000	46000	47000		
3	Total annual expenditure on scientific research and development as percentage to GDP	2019	%0.13	%0.14	%0.15	%0.15	%0.17	%0.19	%0.20		

_	Training iron grant		_0.0	.0200	.0000		-	44000				
3	Total annual expenditure on scientific research and development as percentage to GDP		2019	%0.13	%0.14	%0.	15	%0.15	%0.1	7 %0	.19	%0.20
	Appropriations Of Government College			rsities Progr	am as Per Ad	ctivities a	and Proje	ects.				(In JDs)
	Activities and Projects	Actual 2020		timated 2021	Re-estim			mated 122	202		ative	2024
Curre	nt Expenditures	84,412,413		5,000	74,055,00		74,095		74,170,0			70,000

	•	2020	2021	2021	2022	2023	2024
Current	Expenditures	84,412,413	74,055,000	74,055,000	74,095,000	74,170,000	74,170,000
601	Scientific scholarships	4,161,484	3,705,000	3,705,000	3,745,000	3,820,000	3,820,000
602	Supporting Jordanian public universities	80,250,929	70,350,000	70,350,000	70,350,000	70,350,000	70,350,000
Capital I	Expenditures	17,132,808	20,349,000	16,642,000	20,765,000	20,790,000	17,930,000
003	Building and creating technological incubators and business incubators and supporting universities computerization	0	50,000	30,000	30,000	30,000	30,000
012	Support to the Needy Student Fund	10,000,000	10,000,000	10,000,000	10,000,000	10,000,000	10,000,000
019	Infrastructure of universities	427,862	500,000	450,000	500,000	500,000	0
023	Development of technical education in official community colleges		720,000	720,000	500,000	0	0
024	Development of technical education in the official universities	520,507	1,000,000	1,000,000	1,710,000	2,000,000	0
025	Developing the public universities	3,784,486	5,180,000	2,480,000	5,000,000	4,100,000	0
032	Supporting skills of operation and social integration in Al-Balqa' Applied University	578,000	0	0	0	0	0
033	Restructuring and rehabilitation of Ajloun Technical College at Al-Balq' Applied University / Italian Ioan	1,500,000	2,387,000	1,700,000	3,000,000	4,000,000	7,900,000
701	Equipping an educational kitchen in Zarqa University College / Zarqa governorate	0	250,000	125,000	0	0	0
702	Establishing and equipping an environmental monitoring center at Zarqa University College / Zarqa Governorate	113,425	250,000	125,000	0	0	0
705	Rehabilitation and development of infrastructure for university facilities in Ma'an Governorate	0	12,000	12,000	25,000	160,000	0
	Program / Treasury	17,132,808	20,349,000	16,642,000	20,765,000	20,790,000	17,930,000
	Total Program	101,545,221	94,404,000	90,697,000	94,860,000	94,960,000	92,100,000

Capital Expenditures Distributed According to Governorates

	, , , , , , , , , , , , , , , , , , ,			(/
		Estimated	Indicative	Indicative
	Governorate	2022	2023	2024
21	Irbid Governorate	0	0	0
22	Mafraq Governorate	0	0	0
23	Jerash Governorate	0	0	0
24	Ajloun Governorate	0	0	0
31	The Capital Governorate	0	0	0
32	Balqa' Governorate	0	0	0
33	Zarqa Governorate	0	0	0
34	Ma'daba Governorate	0	0	0
41	Karak Governorate	0	0	0
42	Ma'an Governorate	25,000	160,000	0
43	Tafileh Governorate	0	0	0
44	Aqaba Governorate	0	0	0
	Total	25,000	160,000	0

Chapter: 2601 Ministry of Higher Education and Scientific Research

(In JDs)

Current Activities Appropriations According to Program										
			Actual	Estimated	Re-estimated	Estimated	Indicative	Indicative		
Prog.		Activites	2020	2021	2021	2022	2023	2024		
4501	601	Administrative and Support Services	3401191	4030000	3508000	3945000	3985000	4023000		
		Total of Program	3401191	4030000	3508000	3945000	3985000	4023000		
4505	601	Scientific scholarships	4161484	3705000	3705000	3745000	3820000	3820000		
	602	Supporting Jordanian public universities	80250929	70350000	70350000	70350000	70350000	70350000		
		Total of Program	84412413	74055000	74055000	74095000	74170000	74170000		
		Total	87813604	78085000	77563000	78040000	78155000	78193000		

			Actual	Estimated	Re-estimated	Estimated	Indicative	Indicative
Prog.		Projects	2020	2021	2021	2022	2023	2024
4501	005	Economy	99998	140000	100000	120000	110000	100000
	007	Electricity Generation of Solar Energy System	0	300000	300000	0	0	0
		Total of Program	99998	440000	400000	120000	110000	100000
4505	003	Building and creating technological incubators and business incubators and supporting universities computerization	0	50000	30000	30000	30000	30000
	012	Support to the Needy Student Fund	10000000	10000000	10000000	10000000	10000000	10000000
	019	Infrastructure of universities	427862	500000	450000	500000	500000	0
	023	Development of technical education in official community colleges	208528	720000	720000	500000	0	0
	024	Development of technical education in the official universities	520507	1000000	1000000	1710000	2000000	0
	025	Developing the public universities	3784486	5180000	2480000	5000000	4100000	0
	032	Supporting skills of operation and social integration in Al-Balqa' Applied University	578000	0	0	0	0	0
	033	Restructuring and rehabilitation of Ajloun Technical College at Al-Balq' Applied University / Italian Ioan	1500000	2387000	1700000	3000000	4000000	7900000
	701	Equipping an educational kitchen in Zarqa University College / Zarqa governorate	0	250000	125000	0	0	0
	702	Establishing and equipping an environmental monitoring center at Zarqa University College / Zarqa Governorate	113425	250000	125000	0	0	0
	705	Rehabilitation and development of infrastructure for university facilities in Ma'an Governorate	0	12000	12000	25000	160000	0
		Total of Program	17132808	20349000	16642000	20765000	20790000	17930000
		Total	17232806	20789000	17042000	20885000	20900000	18030000

Overall Summary of Current Expenditures for the Years 2020 - 2024

2020 2021 2021 2022	135000 74000 112000	18000 440000
21 Compensations of Employees 2111 Salaries, Wages and Allowances 101 Classified Employees 44189 41000 20000 20000 19 102 Unclassified Employees 452305 455000 429000 427000 44 103 Comprehensive Contract Employees 36442 88000 41000 72000 74 105 Personal Cost of Living Allowance 408647 407000 401000 410000 4 106 Family Cost of Living Allowance 30514 31000 30000 31000 3 111 Additional Allowance 514350 567000 521000 530000 5 112 Other Allowances 491782 720000 456000 748000 7 113 Transportation Allowance 68000 78000 76000 85000	19000 135000 74000	18000
101 Classified Employees 44189 41000 20000 20000 19 102 Unclassified Employees 452305 455000 429000 427000 44 103 Comprehensive Contract Employees 36442 88000 41000 72000 73 105 Personal Cost of Living Allowance 408647 407000 401000 410000 4 106 Family Cost of Living Allowance 30514 31000 30000 31000 3 111 Additional Allowance 514350 567000 521000 530000 5 112 Other Allowances 491782 720000 456000 748000 7 113 Transportation Allowance 68000 78000 76000 85000 8	135000 74000 112000	
102 Unclassified Employees 452305 455000 429000 427000 4 103 Comprehensive Contract Employees 36442 88000 41000 72000 7 105 Personal Cost of Living Allowance 408647 407000 401000 410000 4 106 Family Cost of Living Allowance 30514 31000 30000 31000 3 111 Additional Allowance 514350 567000 521000 530000 5 112 Other Allowances 491782 720000 456000 748000 7 113 Transportation Allowance 68000 78000 76000 85000 8	135000 74000 112000	
103 Comprehensive Contract Employees 36442 88000 41000 72000 74 105 Personal Cost of Living Allowance 408647 407000 401000 410000 4 106 Family Cost of Living Allowance 30514 31000 30000 31000 3 111 Additional Allowance 514350 567000 521000 530000 5 112 Other Allowances 491782 720000 456000 748000 7 113 Transportation Allowance 68000 78000 76000 85000 8	74000 112000	440000
105 Personal Cost of Living Allowance 408647 407000 401000 410000 4 106 Family Cost of Living Allowance 30514 31000 30000 31000 3 111 Additional Allowance 514350 567000 521000 530000 5 112 Other Allowances 491782 720000 456000 748000 7 113 Transportation Allowance 68000 78000 76000 85000 8	112000	
106 Family Cost of Living Allowance 30514 31000 30000 31000 111 Additional Allowance 514350 567000 521000 530000 530000 112 Other Allowances 491782 720000 456000 748000 748000 113 Transportation Allowance 68000 78000 76000 85000		76000
111 Additional Allowance 514350 567000 521000 530000 530000 112 Other Allowances 491782 720000 456000 748000 748000 113 Transportation Allowance 68000 78000 76000 85000 86000	32000	414000
112 Other Allowances 491782 720000 456000 748000 79 113 Transportation Allowance 68000 78000 76000 85000 8		33000
113 Transportation Allowance 68000 78000 76000 85000 8	35000	541000
	754000	765000
114 Transport Allowance 26496 24500 24000 30000 3	36000	87000
	31000	32000
116 Employees' Bonuses 369954 462500 440000 450000 4	150000	450000
120 Contract Employees 112956 113000 113000 140000 15	155000	165000
Total 2555635 2987000 2551000 2943000 2	2983000	3021000
121 Social Security Contributions		
301 Social Security 270547 290000 265000 290000 2	295000	300000
Total 270547 290000 265000 290000 2	295000	300000
22 Use of Goods and Services		
211 Use of Goods and Services		
201 Rents 26876 35000 27000 35000 3	35000	35000
202 Telecommunications Services 14999 15000 15000 15000 1	15000	15000
203 Water 5000 11000 10000 7000 7	7000	7000
204 Electricity 121205 132000 127000 122000 1	117000	112000
205 Fuels 47379 59000 56000 65000 6	55000	65000
206 Maintenance of Machines, furniture and accessories 7690 21000 18000 10000	10000	10000
	12000	12000
208 Repair and maintenance of buildings and accessories 23984 32000 27000 25000 2	25000	25000
209 Stationery, Publications and Office Supplies 23329 20000 20000 23000 2	23000	23000
clothes, food, films, etc)		15000
211 Cleaning services and supplies including 54670 64000 64000 67000 6	57000	67000
	10000	10000
213 Official Travel Missions 2993 3000 3000 3000 3	3000	3000
	123000	123000
Total 413561 553000 522000 532000 5	527000	522000
25 Subsidies		
511 Subsidies to Public Corporations		
·	70350000	70350000
	70350000	70350000
·		
821 Other Current Expenditures		
		3840000
		160000
Total 4322932 3905000 3875000 3925000 4	1000000	4000000
Total of Chapter 87813604 78085000 77563000 78040000 7	78155000	78193000

Current Expenditures According to Program and Activities for the Years 2020 - 2024

Chapter: 2601 - Ministry of Higher Education and Scientific Research

(In JDs)

Current Expenditures According to Program and Activities for the Years 2020 - 2024

Chapter : 2601 - Ministry of Higher Education and Scientific Research (In JDs)

Program: 4505 - Government Colleges and Universities Activity 601 - Scientific scholarships Description Estimated Re-estimated Estimated Indicative Indicative Actual Item Group Other Expenditures Other Current Expenditures Scientific scholarships and training courses4161484 Scientific Scholarships and Cultural Exchange Total **Total of Activity** 602 - Supporting Jordanian public universities Activity Estimated Re-estimated Description Estimated Indicative Indicative Actual Group **Subsidies** Subsidies to Public Corporations Subsidies to non-financial public institution80250929 017 Jordanian Government universities 099 Unified Admission Coordination Unit Total **Total of Activity Total of Program Total of Chapter**

^{*} This item shall be disbursed not exceeding the amount transferred to the Public Treasury according to provisions of applicable Revenues Supplying Law of Government Departments and Units.

Overall Summary of Capital Expenditures for the Years 2020 - 2024

Group	Item	Description	Actual 2020	Estimated 2021	Re-estimated 2021	Estimated 2022	Indicative 2023	Indicative 2024
		Expenditures						
21		Compensations of Employees						
2111		Salaries, Wages and Allowances						
	501	Salaries	21202	30000	30000	30000	30000	30000
		Total	21202	30000	30000	30000	30000	30000
22		Use of Goods and Services						
2211		Use of Goods and Services						
	510	Buildings and facilities repair and maintenance	75000	212000	212000	200000	250000	0
	512	Operating and Sustaining Expenditures	85986	60000	45000	85000	60000	50000
		Total	160986	272000	257000	285000	310000	50000
25		Subsidies						
2511		Subsidies to Public Corporations						
	520	Subsidies to non-financial public corporations/capital	10000000	10000000	1000000	10000000	10000000	10000000
		Total	10000000	10000000	10000000	10000000	10000000	10000000
		Fixed Assets						
31		Non-financial Assets						
3111		Buildings and Constructions						
	508	Works and Constructions	6207316	8467000	4980000	8800000	8850000	7900000
		Total	6207316	8467000	4980000	8800000	8850000	7900000
3112		Devices, Machinery and Equipment						
	505	Equipment, Machines and Devices	441338	1185000	1105000	560000	50000	50000
	506	Vehicles and Equipment	0	0	0	0	160000	0
		Total	441338	1185000	1105000	560000	210000	50000
3113		Other Fixed Assets						
	511	Equipping and furnishing	401964	835000	670000	1210000	1500000	0
		Total	401964	835000	670000	1210000	1500000	0
		Total of Chapter	17232806	20789000	17042000	20885000	20900000	18030000

Pro	gram	4501 Administration and Support Service	es					
Pr	oject	005 Project of Higher Education Reform	n for Knowle	dge Econom	у			
		e102001 Capital (Treasury)						
Group	item	Description	Actual 2020	Estimated 2021	Re-estimated 2021	Estimated 2022	Indicative 2023	Indicative 2024
21		Compensations of Employees						
2111		Salaries, Wages and Allowances						
	501 Salaries							
	001	Salaries	21202	30000	30000	30000	30000	30000
		Total of Item	21202	30000	30000	30000	30000	30000
22		Use of Goods and Services						
2211		Use of Goods and Services						
	512	Operating and Sustaining Expenditures						
	011	Capacity building expenses	4050	0	0	0	0	0
	015	Operating systems and software	32316	45000	30000	45000	45000	35000
	118	Repayment of due claims	19620	15000	15000	15000	15000	15000
		Total of Item	55986	60000	45000	60000	60000	50000
31		Non-financial Assets						
3112		Devices, Machinery and Equipment						
	505	Equipment, Machines and Devices						
	001	Computers and accessories	19776	40000	20000	25000	15000	15000
	003	Office supplies and equipment	3034	10000	5000	5000	5000	5000
		Total of Item	22810	50000	25000	30000	20000	20000
		Total of Project / Treasury	99998	140000	100000	120000	110000	100000
Pr	oject	007 Electricity Generation of Solar Ene	rgy System		1		1	ı
		e102001 Capital (Treasury)						
Group	item	Description	Actual 2020	Estimated 2021	Re-estimated 2021	Estimated 2022	Indicative 2023	Indicative 2024
31		Non-financial Assets						
3112		Devices, Machinery and Equipment						
	505	Equipment, Machines and Devices						
	068	Solar cells generating the electric energy	0	300000	300000	0	0	0
		Total of Item	0	300000	300000	0	0	0
		Total of Project / Treasury	0	300000	300000	0	0	0
		Total of Program	99998	440000	400000	120000	110000	100000

Ministry of Higher Education and Scientific Research Chapter: 2601 (In JDs) **Government Colleges and Universities** Program Building and creating technological incubators and business incubators and supporting universities **Project** computerization Fund Source 102001 Capital (Treasury) Estimated Re-estimated Estimated Indicative Description Actual Indicative Group item Non-financial Assets Devices, Machinery and Equipment **Equipment, Machines and Devices** Computers and accessories Technological incubators Total of Item **Total of Project / Treasury** Support to the Needy Student Fund **Project** Fund Source 102001 Capital (Treasury) Estimated Re-estimated Estimated Indicative Description Indicative Actual Group item Subsidies Subsidies to Public Corporations Subsidies to non-financial public corporations/capital **Needy Student Fund** Total of Item Total of Project / Treasury Infrastructure of universities **Project** Fund Source 102001 Capital (Treasury) Estimated Re-estimated Estimated Indicative Description Indicative Actual Group item Non-financial Assets **Buildings and Constructions** Works and Constructions Construction of buildings **Total of Item** Total of Project / Treasury Development of technical education in official community colleges **Project** Fund Source 102001 Capital (Treasury) Description **Actual** Estimated Re-estimated Estimated Indicative Indicative Group item Non-financial Assets Devices, Machinery and Equipment **Equipment, Machines and Devices Educational devices and equipment** Total of Item **Total of Project / Treasury**

Pro	~ KO KO	. AEDE	nmont Colleges and Habrer	tion					
Pr	gram		nment Colleges and Universi						
	oject	·	opment of technical educatio	n in the offic	ial universitie	es 			
Fund S	Sourc	e102001 (Capital (Treasury)			,			
Group	item		Description	Actual 2020	Estimated 2021	Re-estimated 2021	Estimated 2022	Indicative 2023	Indicative 2024
22		Use of Goods a	and Services						
2211		Use of Goods a							
l	510		acilities repair and maintenance						
l	800	Buildings and fa	acilities maintenance	75000					0
			Total of Item	75000	200000	200000	200000	250000	0
31		Non-financial A							
3111		Buildings and C							
	508	Works and Con							
l	013	Construction of		74968				250000	0
			Total of Item	74968	300000	300000	300000	250000	0
3113		Other Fixed Ass							
	511	Equipping and f							
	005	Laboratories fu	rnishings	370539	500000	500000	1210000	1500000	0
i l		_	370539	500000	500000	1210000	1500000	0	
		Total of Project / Treasury			1000000	1000000	1710000	2000000	0
Pr	oject	025 Develo	oping the public universities						
			Capital (Treasury)						
		Description		Actual	Estimated	Re-estimated	Estimated	Indicative	Indicative
Group	item	•		2020	2021	2021	2022	2023	2024
31		Non-financial Assets							
3111	E00	Buildings and Constructions Works and Constructions							
	508			0=04400	- 400000	0.400000	F000000	4400000	•
	013	Construction of		3784486	5180000	2480000			0
			Total of Item	3784486	5180000	2480000			0
			otal of Project / Treasury	3784486	5180000	2480000		4100000	0
	oject		orting skills of operation and	social integr	ation in Al-Ba	alqa' Applied	University		
Fund S	Sourc	e102001 (Capital (Treasury)						
Group	item		Description	Actual 2020	Estimated 2021	Re-estimated 2021	Estimated 2022	Indicative 2023	Indicative 2024
22		Use of Goods a	and Services						
2211		Use of Goods a	nd Services						
	512	Operating and S	Sustaining Expenditures						
	011	Capacity buildir	ng expenses	30000	0	0	0	0	0
i þ			Total of Item	30000	0	0	0	0	0
31		Non-financial A	Assets						
3111		Buildings and C	onstructions						
	508	Works and Con	structions						
	013	Construction of	buildings	370000	0	0	0	0	0
i İ			Total of Item	370000	0	0	0	0	0
		Devices, Machir	nery and Equipment						
3112	505	Equipment, Mad	chines and Devices						
3112	505								
3112	004	Educational dev	vices and equipment	178000	0	0	0	0	0
3112		Educational dev		178000 178000	0	0 D	0 0	0 0	0 0

Ministry of Higher Education and Scientific Research Chapter: 2601 (In JDs) **Government Colleges and Universities** Program Restructuring and rehabilitation of Ajloun Technical College at Al-Balq' Applied University / Italian Ioan **Project** Fund Source 102001 Capital (Treasury) Estimated Re-estimated Estimated Indicative Indicative Description Actual Group item Non-financial Assets **Buildings and Constructions** Works and Constructions Construction of buildings Total of Item Total of Project / Treasury Equipping an educational kitchen in Zarqa University College / Zarqa governorate **Project** Fund Source 102001 Capital (Treasury) Estimated Re-estimated Estimated Indicative Indicative Description Actual Group item Non-financial Assets Other Fixed Assets **Equipping and furnishing** Laboratories furnishings Total of Item Total of Project / Treasury Establishing and equipping an environmental monitoring center at Zarqa University College / Zarqa **Project** Governorate Fund Source 102001 Capital (Treasury) Description Estimated Re-estimated Estimated Indicative Indicative Actual Group item Non-financial Assets **Buildings and Constructions** Works and Constructions Construction of buildings **Total of Item** Devices, Machinery and Equipment **Equipment, Machines and Devices Educational devices and equipment** Total of Item

Total of Item

Total of Project / Treasury

Other Fixed Assets

Equipping and furnishing

Laboratories furnishings

Pro	gram	4505 Government Colleges and Universi	ities					
Pr	oject	705 Rehabilitation and development of	infrastructu	re for univers	ity facilities	in Ma'an Gov	vernorate	
Fund	Sourc	ce102001 Capital (Treasury)						
Group	item	Description	Actual 2020	Estimated 2021	Re-estimated	Estimated 2022	Indicative 2023	Indicative 2024
22		Use of Goods and Services						
2211		Use of Goods and Services						
	510	Buildings and facilities repair and maintenance						
	800	Buildings and facilities maintenance	0	12000	12000	0	0	0
		Total of Item	0	12000	12000	0	0	0
	512	Operating and Sustaining Expenditures						
	036	Computerization and automation operations expenses	0	0	0	25000	0	0
		Total of Item	0	0	0	25000	0	0
31		Non-financial Assets						
3112		Devices, Machinery and Equipment						
	506	Vehicles and Equipment						
	004	Big buses	0	0	0	0	160000	0
		Total of Item	0	0	0	0	160000	0
		Total of Project / Treasury	0	12000	12000	25000	160000	0
		Total of Program	17132808	20349000	16642000	20765000	20790000	17930000
		Total of Chapter	17232806	20789000	17042000	20885000	20900000	18030000