Chapter: 2803 Higher Council for the Rights of Persons with Disabilities

Creation: The Higher Council for the Rights of Persons with Disabilities was established under Disabled

Persons Rights Law No. (31) for the year 2007. It was called "The Higher Council for Disabled Persons Affairs". In 2017, the Persons with Disabilities Rights Law No. (20) for the year 2017 was issued and by which the name of the Council was modified to "the Higher Council for the Rights of Persons with Disabilities" forming the institutional and legal umbrella for disabled persons in the

Kingdom.

Vision : " A community in which handicapped persons enjoying a sustainable decent life with effective

participation based on fairness and equality".

Mission: "Policy-making, planning, coordination, follow up and support for all exerted activities to serve the

persons with disabilities by adopting the approach of management, partnership, good governance,

accountability and transparency."

Legal Framework: Law on the Rights of Persons with Disabilities No. (20) for the year 2017.

Tasks of the Ministry / Department:

- Suggest the general policy for the rights of persons with disabilities and reach them to different services and submit it to the cabinet for approval after the Board of Trustees approval, it shall provide the necessary plans and programs for their implementation
- Propose laws and regulations related to the council's tasks.
- Provide technical support for government ministries and entities and national institutions in setting their strategies, plans and programs to ensure their coverage of handicapped persons rights
- Coordinate with government ministries and entities and national institutions to identify the roles and specializations in the field of disability and methods of information and expertise exchange to realize integrated efforts
- Follow up and monitor related authorities application of the provisions of this law and relevant national strategies and persons with disabilities rights agreement
- Monitor the conditions of persons with disability and their rights on the national level and verify the individual and institutional complaints related to discrimination according to disability
- _ Issue the standards stipulated in this law and hold training thereof and control the adherence of authorities concerned with their application
- Conduct comprehensive and specialized studies and surveys of persons with disabilities and evaluate provided services and their accessibility in coordination with concerned authorities
- Conclude agreements and memos of understanding with government and non-government authorities and follow up their implementation
- Form permanent and temporary committees and approve the results of their work and identify the bonuses of their members as per the effective legislations

Ministry/Department Contribution to the Achievement of the National Objectives:

- _ Respect the rights of persons with disabilities and their inherited dignity and their freedom of choice and individual independence
- Involving persons with disabilities and their organizations in drawing up policies, plans and programs and decision making
- _ Non-discrimination against persons with disabilities according to disability, or as a result to it.
- _ Inclusion of persons with disabilities and accepting them in all spheres of life, as part of human diversity
- Including the rights and issues of persons with disabilities in the national plans, programs, strategies and policies and in the general budget of the state.
- _ Equality between man and woman with disabilities in terms of rights and duties
- **Equal opportunities for persons with disabilities**
- Guarantee the rights of children with disabilities and develop their capacities and improve their skills and promote their integration and participation in society
- Ensure the provision of easy and rational arrangements and accessibility and comprehensive design for persons with disabilities as considered the necessary requirements for them to practice their rights and freedoms

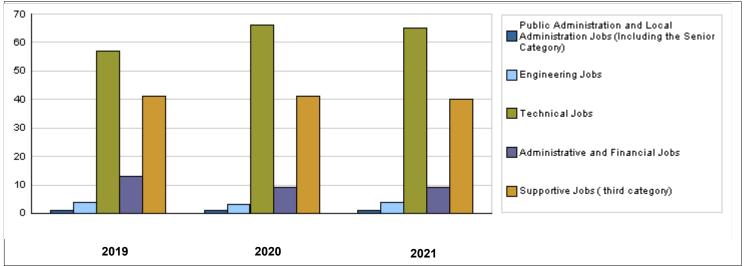
Major Issues and Challenges which face the Ministry / Department:

- Technical challenges: lack of qualified staff to implement the obligations of the law, and the need to attract specialized expertise to implement these obligations.
- Challenges in communication and coordination: partners resistance to accept the transfer of services files provided by the council, the obstacles to coordination with the main partners and the extent of their response to preparing and developing work plans and their implementation and providing the necessary financial allocations in coordination with the council.
- Financial challenges: the limited financial resources necessary to implement the obligations and functions stipulated in the law, the linkage of financing projects with donors in preparing the ten-year priority plans for the work of the Council, and the linkage of coordination with donors with the foundations and instructions of the Ministry of Planning and International Cooperation.

CHAPTER: 2803 Higher Council for the Rights of Persons with Disabilities

Strate	gic Objectives and Performa	nce Ir	ndicato	rs of th	e Minis	stry / De	partme	nt	
Strategic Objective	Performance Indicator	Base year	Value	Actual Value	Target Value	Preliminary Self Evaluation	Ta	arget Valu	e 2023
4 T	4 November of requitered completes		75	2019 375	2020	2020 190			2023
1 - To monitor the conditions and rights of	Number of monitored complaints and violations	2018					250	250	
persons with disabilities on the national level	2 Number of dealt complaints and / or violations	2018	75	375	250	190	250	250	250
	Percentage of achieved executive plans with partners in implementing the articles of law No.(20) for the year 2017	2018	0	%30	15%	%40	%10	%10	%10
2 - Provide facilitative arrangements to ensure accessability to persons with disabilities	Percentage of achievement in the infrastructure to issue ID for persons with disabilities (e-systems, instructions)	2018	%20	%50	%0	%30	-	-	-
	Percentage of providing arrangements in BRT stations and parks as per the special building code	2018	0	%50	%40	%20	-	-	-
	Number of implemented training programs in the field of persons with disabilities accessibility	2018	10	22	10	6	10	10	10
3 - Develop accreditation standards to ensure the quality of services	Number of accredited residents prepared to grant accreditation for special education institutions	2018	13	0	15	0	15	15	15
provided for persons with disabilities	2 Number of evaluated institutions to obtain accreditation	2018	0	0	5	3	5	5	5
	Number of training programs in the field of standards issued by the Council	2018	6	3	3	0	3	3	3
4 - To raise awareness of rights approach	Prepare an accredited manual for training journalists on rights approach	2018	%100	%100	-	-	-	-	-
	Number of training programs held for journalists in the field of rights approach	2018	4	0	6	0	5	5	5
	Number of training programs implemented in the area of raising awareness of the Law on the Rights of Persons with Disabilities	2018	10	26	10	6	10	10	10

	Number of Staff	of the	Ministr	y / Dep	partme	nt				
Group	Job	2019				2020		Preliminary 2021		
0 .04p		Male	Female	Total	Male	Female	Total	Male	Female	Total
Public Administration and Local Administration Jobs (Including the Senior Category)	Secretary General	1	0	1	1	0	1	1	0	1
Engineering Jobs	Civil Engineer, softwares electricity	2	2	4	2	1	3	2	2	4
Technical Jobs	Manager, Legal, Specialist, Programmer	33	24	57	44	22	66	43	22	65
Administrative and Financial Jobs	Section Head, Accountant, Administrative	9	4	13	7	2	9	7	2	9
Supportive Jobs (third category)	Typist, Telephone Operator, Office Boy, Driver	23	18	41	24	17	41	24	16	40
	Total	68	48	116	78	42	120	77	42	119
	Total Cost of Salaries	507937	358544	866481	609700	328300	938000	693000	378000	1071000



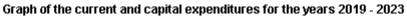
	Key Information of the Ministry / Department									
No.	Description	2017	2018	2019	2020	2021				
1	The North Liaison Office based in Irbid governorate.	1	1	1	1	1				
2	The South Liaison Office based in Karak governorate.	1	1	1	1	1				
3	The Center Liaison Office based in Amman.	1	1	1	1	1				

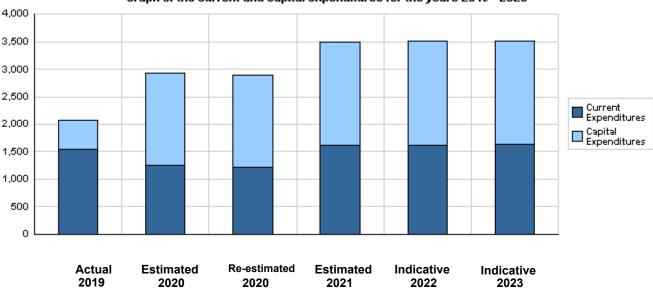
Overall Summary of Expenditures for Chapter 2803- Higher Council for the Rights of Persons with Disabilities for the Years 2019 - 2023

(In JDs)

		Actual	Estimated	Re-estimated	Estimated	Indi	cative
	Description	2019	2020	2020	2021	2022	2023
Group		Current E	xpenditures			-	
2111	Salaries, Wages and Allowances	767,500	833,000	833,000	937,000	950,000	963,000
2121	Social Security Contributions	98,981	105,000	105,000	134,000	136,000	138,000
2211	Use of Goods and Services	605,293	222,000	198,000	200,000	199,000	198,000
2821	Other Current Expenditures	80,367	91,000	91,000	340,000	340,000	340,000
	Total current expenditures	1,552,141	1,251,000	1,227,000	1,611,000	1,625,000	1,639,000
		Capital E	xpenditures				
2211	Use of Goods and Services	427,935	997,000	997,000	1,212,000	1,199,000	1,185,000
2822	Other Capital Expenditures	85,505	226,000	226,000	245,000	245,000	245,000
3112	Devices, Machinery and Equipment	3,555	27,000	27,000	27,000	27,000	27,000
3113	Other Fixed Assets	0	15,000	15,000	0	0	0
3141	Lands	0	405,000	405,000	405,000	405,000	405,000
	Total capital expenditures	516,995	1,670,000	1,670,000	1,889,000	1,876,000	1,862,000
	Treasury	516,995	1,670,000	1,670,000	1,889,000	1,876,000	1,862,000
	Total current and capital expenditures	2,069,136	2,921,000	2,897,000	3,500,000	3,501,000	3,501,000

(Thousands of JDs)



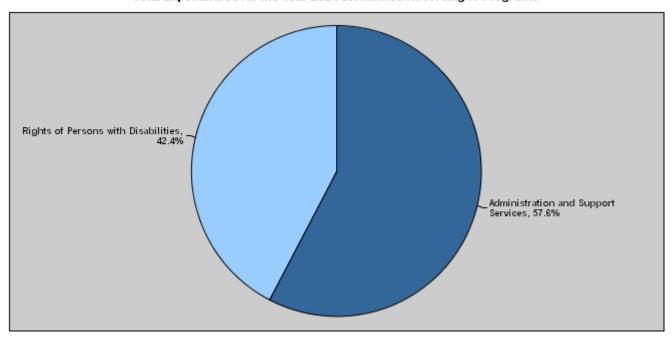


Budget of Chapter 2803 - Higher Council for the Rights of Persons with Disabilities For the Year 2021 Distributed According to Program

(In JDs)

				, ,
Prog.	Description	Current	Capital	Total
_		Expenditures	Expenditures	Expenditures
6301	Administration and Support Services	1,611,000	405,000	2,016,000
6303	Rights of Persons with Disabilities	0	1,484,000	1,484,000
	Total	1,611,000	1,889,000	3,500,000

Total Expenditures for the Year 2021 Distributed According to Programs



Budget Chapter 2803 - Higher Council for the Rights of Persons with Disabilities Distributed According to the Program

6301 Administration and Support Services Program

Objective of the program:

Support the Council's directorates and units in realizing their goals.

The strategic objective related to the program :

To enhance the institutional capacities of the Higher Council for Persons with Disabilities rights

Directorates associated with the program:

- Financial Affairs & Supplies Directorate.
- Admininstrative Affairs Directorate.
- E-transformation Unit.
- Internal Control Unit.

Services provided by the program:

- Provide appropriate work environement.
- Develop and modernize the computerized systems.
- Staff training.

Staff working in the program:

The program is implemented through a functional staff in 2020 estimated with (111) staff, including (72) males and (39) females.

	Key Perform	rmanc	e Indica	tors for P	rogram				
	Performance Measurement Indicator	Base	value	Actual value	Target Value	Preliminary Self Evaluation		Target Va	alue
		Year		2019	2020	2020	2021	2022	2023
1	Number of staffs working in the Council involved in training programs to build their capacities.	2018	40	31	50	0	100	100	100
2	Number of developed electronic system for the Council's work automation	2018	1	3	1	3	2	3	3

	Appropriations Or Administration and Support Services Program as Per Activities and Projects.										
		Actual	Estimated	Re-estimated	Estimated	Inc	dicative				
	Activities and Projects	2019	2020	2020	2021	2022	2023				
Current	Expenditures	1,552,141	1,251,000	1,227,000	1,611,000	1,625,000	1,639,000				
601	Administrative and support services	1,552,141	1,251,000	1,227,000	1,611,000	1,625,000	1,639,000				
Capital I	Expenditures	0	420,000	420,000	405,000	405,000	405,000				
001	Purchase of a building for the Higher Council for the Rights of Persons with Disabilities	0	420,000	420,000	405,000	405,000	405,000				
_	Program / Treasury	0	420,000	420,000	405,000	405,000	405,000				
	Total Program	1.552.141	1.671.000	1.647.000	2.016.000	2.030.000	2.044.000				

Budget Chapter 2803 - Higher Council for the Rights of Persons with Disabilities Distributed According to the Program

6303 Rights of Persons with Disabilities Program

Objective of the program:

Respect the rights, inherent dignity, freedom of choice and individual independence of handicapped persons.

The strategic objective related to the program :

To monitor the conditions and rights of persons with disabilities on the national level

<u>Directorates associated with the program:</u>

- Independent Living Directorate.
- Integral Education Directorate.
- Accreditation Directorate.
- Monitoring & Tracking Directorate.
- Policies and Institutional Development Directorate.
- Communication and Media Unit.
- International Cooperation Unit.
- Liaison Offices.

Services provided by the program:

- Develop the policies relating to the persons with disabilities.
- Prepare a report of the position of persons with disabilities in Jordan.
- Qualify valuers for accrediting persons with disabilities institutions.
- Prepare standards for educational diagnosis of persons with disabilities
- Prepare and follow up the implementation of independent living plan and accommodation system allowances.
- Build the journalists capacities to handle the disability issues.

Staff working in the program:

The program is implemented through a functional staff in 2020 estimated with (9) staff, including (6) males and (3) females.

	Key Perfo	rmanc	e Indica	tors for P	rogram				
	Performance Measurement Indicator	Base	Value	Actual value	Target Value	Preliminary Self Evaluation	•	Target Va	ılue
		Year		2019	2020	2020	2021	2022	2023
1	Number of held training programs for journalists in the field of law approach.	2018	4	0	6	0	5	5	5
2	Number of held training awareness programs in the field of persons with disabilities rights law	2018	10	26	10	3	10	10	10
3	Number of training courses in the field of Council's issued standards	2018	6	3	3	1	3	3	3
4	Number of held training programs in the field of persons with disabilities accessibility	2018	10	22	10	6	10	10	10
5	Number of accredited residents prepared to grant	2018	13	0	15	0	15	15	15

Appropriations of Rights of Persons with Disabilities Program as Per Activities and Projects.									
		Actual	Actual Estimated Re-estimated Estimated		Estimated	Indic	ative		
	Activities and Projects	2019	2020	2020	2021	2022	2023		
Current	Expenditures	0	0	0	0	0	0		
Capital	Expenditures	516,995	1,250,000	1,250,000	1,484,000	1,471,000	1,457,000		
007	Promoting the rights of persons with disabilities	516,995	1,250,000	1,250,000	1,484,000	1,471,000	1,457,000		
	Program / Treasury	516,995	1,250,000	1,250,000	1,484,000	1,471,000	1,457,000		
	Total Program	516,995	1,250,000	1,250,000	1,484,000	1,471,000	1,457,000		

Appropriations Of Rights of Persons with Disabilities Program, as Per Activities and Projects

Chapter: 2803 Higher Council for the Rights of Persons with Disabilities

(In JDs)

Curre	Current Activities Appropriations According to Program										
	Actual Estimated Re-estimated Estimated Indicative Indicative										
Prog.	J. Activites		2019	2020	2020	2021	2022	2023			
6301	601	Administrative and support services	1552141	1251000	1227000	1611000	1625000	1639000			
	Total of Program		1552141	1251000	1227000	1611000	1625000	1639000			
		Total	1552141	1251000	1227000	1611000	1625000	1639000			

Capital Projects Appropriations According to Program										
			Actual	Estimated	Re-estimated	Estimated	Indicative	Indicative		
Prog.		Projects	2019	2020	2020	2021	2022	2023		
6301	001	Purchase of a building for the Higher Council for the Rights of Persons with Disabilities	0	420000	420000	405000	405000	405000		
		Total of Program	0	420000	420000	405000	405000	405000		
6303	007	Promoting the rights of persons with disabilities	516995	1250000	1250000	1484000	1471000	1457000		
		Total of Program	516995	1250000	1250000	1484000	1471000	1457000		
		Total	516995	1670000	1670000	1889000	1876000	1862000		

Overall Summary of Current Expenditures for the Years 2019 - 2023

Chapter: 2803 Higher Council for the Rights of Persons with Disabilities

(In JDs)

Group	Item	Description	Actual	Estimated	Re-estimated	Estimated	Indicative	Indicative
			2019	2020	2020	2021	2022	2023
21		Compensations of Employees						
2111		Salaries, Wages and Allowances						
	102	Unclassified Employees	154855	145000	145000	156000	161000	165000
	103	Comprehensive Contract Employees	108569	120000	120000	120000	120000	120000
	105	Personal Cost of Living Allowance	155034	151000	151000	152000	153000	154000
	106	Family Cost of Living Allowance	13414	16000	16000	16000	16000	17000
	111	Additional Allowance	109103	112000	112000	176000	177000	178000
	112	Other Allowances	91754	90000	90000	90000	90000	90000
	113	Transportation Allowance	15675	20000	20000	20000	21000	22000
	114	Transport Allowance	12820	18000	18000	19000	20000	21000
	116	Employees' Bonuses	56000	100000	100000	100000	100000	100000
	120	Contract Employees	50276	61000	61000	88000	92000	96000
		Total	767500	833000	833000	937000	950000	963000
2121		Social Security Contributions						
	301	Social Security	98981	105000	105000	134000	136000	138000
	301	<u> </u>						
			98981	105000	105000	134000	136000	138000
22		Use of Goods and Services						
211		Use of Goods and Services						
	201	Rents	475999	36000	36000	36000	36000	36000
	202	Telecommunications Services	11012	7000	7000	7000	7000	7000
	203	Water	1936	5000	5000	5000	5000	5000
	204	Electricity	16873	19000	19000	25000	25000	25000
	205	Fuels	17974	35000	35000	29000	29000	29000
	206	Maintenance of Machines, furniture and accessories	450	3000	3000	5000	5000	5000
	207	Maintenance of vehicles, equipment and accessories	5727	8000	7000	6000	6000	6000
	208	Repair and maintenance of buildings and accessories	4879	5000	5000	5000	5000	5000
	209	Stationery, Publications and Office Supplies	7814	4000	4000	10000	10000	10000
	211	Cleaning services and supplies including cleaning contracts	17712	28000	28000	25000	25000	25000
	212	Insurance	3932	5000	5000	5000	5000	5000
	213	Official Travel Missions	31937	50000	30000	30000	30000	30000
	214	Goods and services expenses	9048	17000	14000	12000	11000	10000
		Total	605293	222000	198000	200000	199000	198000
28		Other Expenditures						
821		Other Current Expenditures						
	303	Scientific scholarships and training courses	0	1000	1000	10000	10000	10000
	305	Non-Employees' Bonuses	80367		90000	330000	330000	330000
			80367		91000	340000	340000	340000
		Total of Chapter			1227000	1611000	1625000	1639000
		i otai oi ciiaptei	1002141	1201000	1221000	110111000	102000	11000000

Current Expenditures According to Program and Activities for the Years 2019 - 2023

Chapter : 2803 - Higher Council for the Rights of Persons with Disabilities

(In JDs)

Activi		6301 - Administration and Suppor 601 - Administrative and supp) C				
7.00.00	·y .	Description Description	Actual	Estimated	Re-estimated	Estimated	Indicative	Indicativ
Group	Item	2000	2019	2020	2020	2021	2022	2023
21		Compensations of Employees						
2111		Salaries, Wages and Allowances						
	102	Unclassified Employees	154855	145000	145000	156000	161000	165000
	103	Comprehensive Contract Employees	108569	120000	120000		120000	120000
	105	Personal Cost of Living Allowance	155034	151000	151000	152000	153000	154000
	106	Family Cost of Living Allowance	13414	16000	16000	16000	16000	17000
	111	Additional Allowance	109103	112000	112000	176000	177000	178000
	112	Other Allowances	91754	90000	90000	90000	90000	90000
	113	Transportation Allowance	15675				21000	22000
	114	Transport Allowance	12820	18000	18000		20000	21000
	116	Employees' Bonuses	56000	100000	100000		100000	100000
	120	Contract Employees	50276	61000			92000	96000
		Total	767500	833000	833000	937000	950000	963000
2121		Social Security Contributions						
	301	Social Security	98981	105000	105000	134000	136000	138000
		Total	98981	105000	105000	134000	136000	138000
22		Use of Goods and Services						
2211		Use of Goods and Services						
2211								
	201	Rents	475999	36000	36000		36000	36000
	202	Telecommunications Services	11012	7000			7000	7000
	203	Water	1936	5000			5000	5000
	204	Electricity	16873	19000	19000		25000	25000
	205	Fuels 001 Heating	17974				29000	29000
		•	9312		20000	18000	18000	18000
		002 Saloon vehicles	8662	15000	15000	11000	11000	11000
		Maintenance of Machines, furniture and accessories	450	3000			5000	5000
		Maintenance of vehicles, equipment and accessories	5727				6000	6000
		Repair and maintenance of buildings and accessories	4879	5000			5000	5000
	209				4000	10000	10000	10000
	211	Cleaning services and supplies including cleaning contracts	17712	28000	28000	25000	25000	25000
	212	Insurance	3932	5000	5000	5000	5000	5000
	213	Official Travel Missions	31937	50000	30000		30000	30000
	214	Goods and services expenses	9048	17000	14000		11000	10000
		001 Events and hospitality	1923	5000	2000	3000	3000	3000
		008 Advertisements and subscriptions	2964	5000		5000	5000	5000
		013 Services, security and guarding contracts	2200	3000	3000	2000	2000	1000
		121 Administrative expenses	1961	4000	4000	2000	1000	1000
		Total	605293	222000	198000	200000	199000	198000
28		Other Expenditures						
2821		Other Current Expenditures						
	303	Scientific scholarships and training course	\$ 0	1000	1000	10000	10000	10000
	305	Non-Employees' Bonuses	80367		90000		330000	330000
	- 555	Total	80367	91000			340000	340000
			1552141	1251000	1227000	1611000	1625000	1639000
		Total of Activity Total of Program	1552141	1251000		1611000	1625000	1639000
		Total of Chapter	1552141	1251000		1611000	1625000	1639000

Overall Summary of Capital Expenditures for the Years 2019 - 2023

Chapter: 2803 Higher Council for the Rights of Persons with Disabilities (In JDs)

napte	ər .	2803 Higher Council for the Rig	Jillo OI Felo	Olis With Disc				(เม วบร
Group	Item	Description	Actual 2019	Estimated 2020	Re-estimated 2020	Estimated 2021	Indicative 2022	Indicative 2023
		Expenditures						
22		Use of Goods and Services						
2211		Use of Goods and Services						
	510	Buildings and facilities repair and maintenance	72603	100000	100000	30000	25000	25000
	512	Operating and Sustaining Expenditures	355332	897000	897000	1182000	1174000	1160000
		Total	427935	997000	997000	1212000	1199000	1185000
28		Other Expenditures						
2822		Other Capital Expenditures						
	504	Studies, Research and Consultations	85505	226000	226000	245000	245000	245000
		Total	85505	226000	226000	245000	245000	245000
		Fixed Assets						
31		Non-financial Assets						
3112		Devices, Machinery and Equipment						
	505	Equipment, Machines and Devices	3555	27000	27000	27000	27000	27000
		Total	3555	27000	27000	27000	27000	27000
3113		Other Fixed Assets						
	511	Equipping and furnishing	0	15000	15000	0	0	0
		Total	0	15000	15000	0	0	0
3141		Lands						
	507	Lands	0	405000	405000	405000	405000	405000
		Total	0	405000	405000	405000	405000	405000
		Total of Chapter	516995	1670000	1670000	1889000	1876000	1862000

Capital Expenditures According to Program and Projects for the Years 2019 - 2023

Chapter: 2803 Higher Council for the Rights of Persons with Disabilities (In JDs)

Pro	ogram	6301 Administration and Support Servic	es					
Pı	oject	001 Purchase of a building for the High	ner Council f	or the Rights	of Persons	with Disabilit	ies	
Fund	Sourc	ce102001 Capital (Treasury)						
Group	item	Description	Actual 2019	Estimated 2020	Re-estimated 2020	Estimated 2021	Indicative 2022	Indicative 2023
31		Non-financial Assets						
3113		Other Fixed Assets						
	511	Equipping and furnishing						
	006	Furnishing and equipping the buildings and facilities	0	15000	15000	0	0	0
		Total of Item	0	15000	15000	0	0	0
3141		Lands						
	507	Lands						
	002	Purchasing buildings	0	405000	405000	405000	405000	405000
		Total of Item	0	405000	405000	405000	405000	405000
		Total of Project / Treasury	0	420000	420000	405000	405000	405000
		Total of Program	0	420000	420000	405000	405000	405000

Capital Expenditures According to Program and Projects for the Years 2019 - 2023

Chapter: 2803 Higher Council for the Rights of Persons with Disabilities (In JDs)

	ipter : ogram							(IN JUS
	oject		th disabilitie	es				
		ce102001 Capital (Treasury)						
Group	item	Description	Actual 2019	Estimated 2020	Re-estimated	Estimated 2021	Indicative 2022	Indicative 2023
22	10111	Use of Goods and Services	2013	2020	2020	2021	2022	2023
2211		Use of Goods and Services						
	510	Buildings and facilities repair and maintenance						
-	009	Buildings repair and renovation	72603	100000	100000	30000	25000	25000
		Total of Item	72603	100000	100000	30000	25000	25000
	512	Operating and Sustaining Expenditures						
	006	Devices, tools and equipment maintenance	1731	5000	5000	5000	5000	5000
-	008	Qualification and training expenses	21927	21000	21000	0	0	0
-	011	Capacity building expenses	44820	40000	40000	0	0	0
	015	Operating systems and software	1650	18000	18000		18000	18000
	017	Promotion, advertising and awareness	3186	25000	25000	65000		65000
	032	Conferences, celebrations and workshops	36769	26000	26000		26000	26000
	034	Support to existing and new initiatives	0	30000	30000		30000	30000
	035	Technical and administrative support	27664		35000		0	0
	036	Computerization and automation operations	124989	35000	35000		35000	35000
-	055	expenses Hospitality expenditures			0	0	0	0
-	102		4940	0		-	-	
	102	Support to sport activities of the persons with disabilities	15000	40000	40000	40000	40000	40000
	104	Support speech training	8040	22000	22000	12000	12000	12000
	115	Purchasing services of sign language interpreters	64616	150000	150000	0	0	0
	153	Support the implementation of strategic plans	0	450000	450000	951000	943000	929000
		Total of Item	355332	897000	897000	1182000	1174000	1160000
28		Other Expenditures						
2822		Other Capital Expenditures						
	504	Studies, Research and Consultations						
-	007	Institutional work development studies	24580	26000	26000	35000	35000	35000
	009	Statistical surveys studies	5025	25000	25000	35000	35000	35000
	013	Legal consultations	9900	40000	40000	45000	45000	45000
-	027	Purchasing consultation services	46000	135000	135000	130000	130000	130000
		Total of Item	85505	226000	226000	245000	245000	245000
31		Non-financial Assets						
3112		Devices, Machinery and Equipment						
	505	Equipment, Machines and Devices						
	001	Computers and accessories	1874	15000	15000	15000	15000	15000
•	003	Office supplies and equipment	1681	12000	12000	12000	12000	12000
		Total of Item	3555	27000	27000	27000	27000	27000
		Total of Project / Treasury	516995	1250000	1250000	1484000	1471000	1457000
		Total of Program	516995	1250000	1250000	1484000	1471000	1457000
		Total of Chapter	516995	1670000	1670000	1889000	1876000	1862000