Chapter: 2502 Jordan Academy of Arabic Language

Creation:	The Jordan Academy of Arabic Language was established in 1976 to preserve the integrity of Arabic Language and to align the requirements of Arts and Sciences, revive the Arabic and Islamic Legacy and develop dictionaries inside and oustide the Kingdom.
Vision :	The Arabic Language is the identity of nation and the pillar of its unity and the bowl of its culture and a means of communication among its citizens, and it is the language of the Hashemite Kingdom of Jordan as per Article 2 of the Constitution.
Mission:	Generalization of the use of the Arabic Language in every educational and practical necessities of life.

Legal Framework : Arabic Language Academy of Jordan No.(19) for the year 2015.

Tasks of the Ministry / Department:

- _ Conduct studies and researches related to Arabic Language
- Encourage authorship, translation and publishing in the Arabic Language and its issues.
- Hold linguistic conferences inside and outside the Kingdom and hold cultural conferences and seasons
- Cooperate with universities and scientific and educational institutions inside and outside the Kingdom and establish scientific connections with them, and also strengthen connection with the scientific and language pools in the Arab, Islamic and Foreign countries.

Ministry/Department Contribution to the Achievement of the National Objectives:

- Effective contribution in disseminating the sound Arabic Language in the Jordanian community and its institutions
- Adhering to Article (2) of the Jordanian Constitution which stipulates that the Arabic Language is the official language of the country.

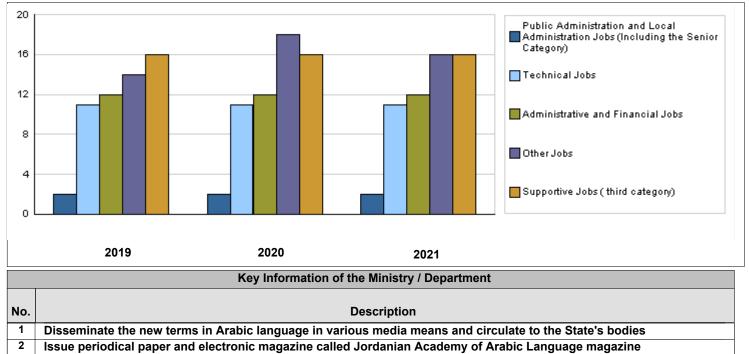
Major Issues and Challenges which face the Ministry / Department:

- Application of Arabic Language protection law requires trained technical and administrative staffs, and official legtimacy for the Academy in terms of imposing fines on violated institutions.
- Nonexistence of independent units for the new projects of the Academy such as Arabic Language Sufficiency exam unit, Language Computerization Unit, and Non-Arabic Speakers Unit.
- Lack of personnel compared with implemented projects through the Academy

CHAPTER : 2502 Jordan Academy of Arabic Language

Strate	Strategic Objectives and Performance Indicators of the Ministry / Department												
Strategic Objective		Deufermene hedierten	Base	Value	Actual Value	Target Value	Preliminary Self Evaluation	Ta	arget Valu	e			
Strategic Objective		Performance Indicator	year		2019	2020	2020	2021	2022	2023			
1 - To preserve the safety of Arabic Language and make it cope with the	1	Number of translated books in the fields of computer, health and human sciences	2018	3	3	3	3	3	3	3			
requirements of literature,	2	Number of verified books	2018	2	2	2	2	2	2	2			
sciences and arts and revive the Arabic and	3	Percentage of achivement of Arabic school dictionary	2018	%10	%20	%20	%20	%20	%20	%20			
islamic legacy.	4	Percentage of setting dictionaries in diwan, math and environment sciences terms	2018	%9	%20	%20	%20	%20	%20	%20			
		Computer analysis project for Arabic Language and morphological analyzers	2018	%10	%20	%20	%20	%20	%20	%20			

	Number of Staff	of the	Ministr	y / Dep	oartme	nt				
Group	Job	Male	2019 Female	Total	Male	2020 Female	Total	Pr Male	elimina 2021 Female	-
Public Administration and Local Administration Jobs (Including the Senior Category)	General Secretary and Chairman	2	0	2	2	0	2	2	0	2
Technical Jobs	Programmer / Technician	4	7	11	4	7	11	4	7	11
Administrative and Financial Jobs	Accountant/Secretary/ Administrative	6	6	12	6	6	12	6	6	12
Other Jobs	Editor/ Auditor/ Officer	5	9	14	7	11	18	6	10	16
Supportive Jobs (third category)	Third Category	12	4	16	12	4	16	12	4	16
	Total	29	26	55	31	28	59	30	27	57
	Total Cost of Salaries	212526	190540	403066	184949	167051	352000	201053	180947	382000

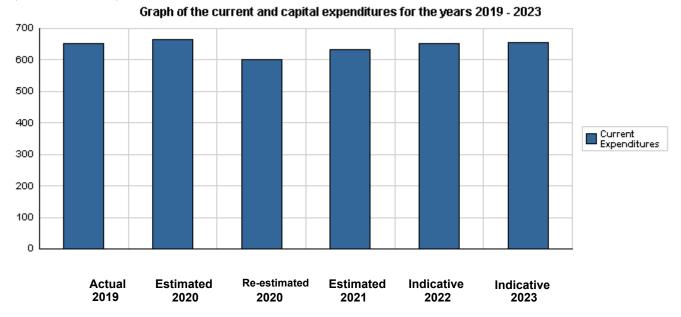


Overall Summary of Expenditures for Chapter 2502- Jordan Academy of Arabic Language

for the Years 2019 - 2023

		Actual	Estimated	Re-estimated	Estimated	Indi	cative
	Description	2019	2020	2020	2021	2022	2023
Group		Current E	xpenditures			1	
2111	Salaries, Wages and Allowances	369,211	357,000	322,000	349,000	354,000	359,000
2121	Social Security Contributions	33,855	33,000	30,000	33,000	34,000	35,000
2211	Use of Goods and Services	144,686	140,000	115,000	117,000	128,000	126,000
2511	Subsidies to Public Corporations	0	30,000	30,000	30,000	30,000	30,000
2821	Other Current Expenditures	99,876	100,000	98,000	100,000	100,000	100,000
3112	Devices, Machinery and Equipment	4,994	5,000	5,000	5,000	5,000	5,000
	Total current expenditures	652,622	665,000	600,000	634,000	651,000	655,000
	Treasury	0	0	0	0	0	0
	Total current and capital expenditures	652,622	665,000	600,000	634,000	651,000	655,000

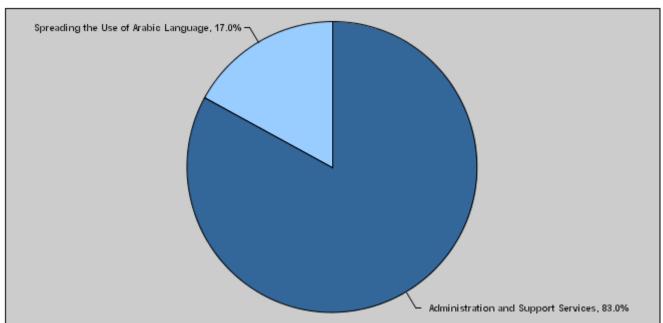
(Thousands of JDs)



(In JDs)

Budget of Chapter 2502 - Jordan Academy of Arabic Language For the Year 2021 Distributed According to Program

				(In JDs)
Prog.	Description	Current	Capital	Total
-		Expenditures	Expenditures	Expenditures
6081	Administration and Support Services	526,000	0	526,000
6082	Spreading the Use of Arabic Language	108,000	0	108,000
	Total	634,000	0	634,000



Total Expenditures for the Year 2021 Distributed According to Programs

Estimated Allocations for Females distributed according to Programs for the Years 2019 - 2023

	Program	2019	2020	2021	2022	2023
6081	Administration and Support Services	267000	230000	253000	255000	257000
6082	Spreading the Use of Arabic Language	39000	52000	51000	51000	51000
	Total	306000	282000	304000	306000	308000

6081 Administration and Support Services Program

Objective of the program :

Provide financial and administrative support for all the directorates of the Academy.

The strategic objective related to the program :

To preserve the safety of Arabic Language and make it cope with the requirements of literature, sciences and arts and revive the Arabic and islamic legacy.

Directorates associated with the program :

- 1- Financial and Administrative Directorate.
- 2- Media, publishing and documentation Directorate.
- 3- Studies and Planning Directorate.

Services provided by the program :

- 1- Organize the financial and administrative issues of the Academy.
- 2- Modernize and develop computer systems and software.
- 3- Print out the Academy's documents

Staff working in the program :

The program is implemented through a functional staff in 2020 estimated with (59) staff, including (31) males and (28) females .

		Key Perfo	rmanc	e Indica	tors for P	rogran	1			
	Performance Measurement Indicator	:	Base	Value	Actual value	Targe Value			Target Va	lue
			Year		2019	2020	2020	2021	2022	2023
1	Degree of customers satisfaction		2018	%55	%80	%80	%80	%80	%80	%80
	Appropriations Of Adn	ninistration and Su	pport Sei	rvices Progr	am as Per Act	tivities and	l Projects.			(In JDs)
	Activities and Projects	Actual 2019		timated 2020	Re-estim		Estimated 2021	2022	Indicative	2023
Curr	ent Expenditures	568,825	551,0	000	490,000	5	26,000	543,000	547	000
6	01 Administrative and Support Services	568,825	551,0	000	490,000	5	26,000	543,000	547	000
Capi	tal Expenditures	0	0		0	0		0	0	
	Program / Treasury	0	0		0	0		0	0	
	Total Program	568,825	551,0	000	490,000	5	26,000	543,000	547	000

6082 Spreading the Use of Arabic Language Program

Objective of the program :

Preserve the safe usage of Arabic Language.

The strategic objective related to the program :

To preserve the safety of Arabic Language and make it cope with the requirements of literature, sciences and arts and revive the Arabic and islamic legacy.

Directorates associated with the program :

- 1- Studies and Planning Directorate.
- 2- Media, publishing and documentation Directorate.

Services provided by the program :

- 1- Hold seminars and workshops.
- 2- Hold the Arabic Language Efficiency Exam.
- 3- Translate dictionaries and conduct language studies.

Staff working in the program :

The program is implemented through the Academy's staff

		Kasa Daufa		•	tana fan Di		-			
	Performance Measurement Indicator	Key Perfo	Base	e indica Value	Actual value	rograr Targ Valu	et Preliminary		Target V	alue
			Year		2019	202) 2020	2021	2022	2023
1	Cultural seasons		2018	1	1	1	1	1	1	1
2	Issued periodical magazines		2018	2	2	2	2	2	2	2
	Appropriations Of Spre	ading the Use of A	Arabic Lan	guage Prog	ram as Per Ac	tivities a	nd Projects.			(In JDs)
		Actual	Es	timated	Re-estim	ated	Estimated		Indicativ	e
	Activities and Projects	2019	2020		2020		2021	2022	2	2023
Curre	ent Expenditures	83,797	114,0	000	110,000		08,000	108,000	108	,000
60	Maintaining the integrity of Arabic language	83,797	114,0	000	110,000	110,000 1		108,000	108	3,000
Capit	al Expenditures	0	0		0	0		0	0	
	Program / Treasury	0	0		0	0		0	0	
	Total Program	83,797	114,0	000	110,000	1	08,000	108,000	108	,000

Chapter: 2502 Jordan Academy of Arabic Language

(In JDs)

Curre	nt Act	ivities Appropriations According to Pro	gram					
			Actual	Estimated	Re-estimated	Estimated	Indicative	Indicative
Prog.		Activites	2019	2020	2020	2021	2022	2023
6081	601	Administrative and Support Services	568825	551000	490000	526000	543000	547000
		Total of Program	568825	551000	490000	526000	543000	547000
6082	601	Maintaining the integrity of Arabic language	83797	114000	110000	108000	108000	108000
		Total of Program	83797	114000	110000	108000	108000	108000
		Total	652622	665000	600000	634000	651000	655000

Overall Summary of Current Expenditures for the Years 2019 - 2023

Group	ltem	Description	Actual	Estimated	Re-estimated	Estimated	Indicative	Indicative
			2019	2020	2020	2021	2022	2023
21		Compensations of Employees						
2111		Salaries, Wages and Allowances						
	102	Unclassified Employees	89900	80000	72000	70000	71000	72000
	103	Comprehensive Contract Employees	64891	55000	50000	53000	54000	55000
	105	Personal Cost of Living Allowance	69950	70000	62000	71000	72000	73000
	106	Family Cost of Living Allowance	8985	8000	6000	9000	9000	9000
	110	Overtime Allowance	4937	5000	5000	5000	5000	5000
	111	Additional Allowance	16933	19000	17000	24000	25000	26000
	112	Other Allowances	9947	12000	10000	12000	12000	12000
	113	Transportation Allowance	14989	17000	13000	15000	15000	15000
	116	Employees' Bonuses	24690	25000	25000	25000	25000	25000
	120	Contract Employees	63989	66000	62000	65000	66000	67000
		Total	369211	357000	322000	349000	354000	359000
121		Social Security Contributions						
	301	Social Security	33855	33000	30000	33000	34000	35000
		Total	33855	33000	30000	33000	34000	35000
22		Use of Goods and Services						
2211		Use of Goods and Services						
.211					1000			
	202	Telecommunications Services	7000	6000	4000	6000	6000	6000
	203	Water	3000	3000	2000	3000	3000	3000
	204	Electricity	19000	19000	18000	16000	17000	16000
	205	Fuels	19000	19000	16000	15000	16000	15000
	206	Maintenance of Machines, furniture and accessories	6994	6000	4000	5000	6000	6000
	207	Maintenance of vehicles, equipment and	4000	3000	3000	3000	4000	4000
	208	accessories Repair and maintenance of buildings and accessories	5991	5000	5000	4000	5000	5000
	209	Stationery, Publications and Office Supplies	45897	46000	40000	39000	40000	40000
	210	Substances and raw materials (medicines, clothes, food, films, etc)	1914	2000	1000	2000	2000	2000
	211	Cleaning services and supplies including	4000	3000	2000	3000	3000	3000
	212	cleaning contracts Insurance	2910	3000	1000	3000	3000	3000
	213	Official Travel Missions	2980	3000	2000	1000	3000	3000
	214	Goods and services expenses	22000	22000	17000	17000	20000	20000
		Total	144686	140000	115000	117000	128000	126000
25		Subsidies						
-								
2511		Subsidies to Public Corporations						
	304	Subsidies to non-financial public corporations	0	30000	30000	30000	30000	30000
		Total	0	30000	30000	30000	30000	30000
28		Other Expenditures						
2821		Other Current Expenditures						
5-1	302	Contributions	4910	5000	5000	5000	5000	5000
		Scientific scholarships and training courses					5000	
	303	Non-Employees' Bonuses	5000 89966	5000 90000	3000 90000	5000 90000	90000	5000 90000
	305							
			99876	100000	98000	100000	100000	100000
31		Non-financial Assets						
112		Devices, Machinery and Equipment						
	402	Devices, Machinery and Equipment	4994	5000	5000	5000	5000	5000
		Total	4994	5000	5000	5000	5000	5000

Current Expenditures According to Program and Activities for the Years 2019 - 2023

Chapter : 2502 - Jordan Academy of Arabic Language

(In JDs)

	ty :	601 - Administrative and Sup						
Group	ltem	Description	Actual 2019	Estimated 2020	Re-estimated 2020	Estimated 2021	Indicative 2022	Indicative 2023
21		Compensations of Employees						
2111		Salaries, Wages and Allowances						
	102	Unclassified Employees	89900	80000	72000	70000	71000	72000
	103	Comprehensive Contract Employees	64891			53000		55000
	105	Personal Cost of Living Allowance	69950		62000	71000	72000	73000
	106	Family Cost of Living Allowance	8985	8000	6000	9000	9000	9000
	110	Overtime Allowance	4937			5000		5000
	111	Additional Allowance	16933					26000
	112	Other Allowances	9947	12000	10000	12000	12000	12000
	113	Transportation Allowance	14989			15000	15000	15000
	116	Employees' Bonuses Contract Employees	24690					25000
	120		63989 369211		62000 322000	4		67000 359000
2121		Total Social Security Contributions	309211	357000	322000	349000	354000	222000
2121	0.04	-						0.5000
	301	Social Security	33855			33000		35000
22		Total Use of Goods and Services	33855	33000	30000	33000	34000	35000
2211		Use of Goods and Services						
· ·	202	Telecommunications Services	7000	6000	4000	6000	6000	6000
-	202	Water	3000		2000	3000	3000	3000
	204	Electricity	19000		18000	16000	17000	16000
	205	Fuels	19000			15000	16000	15000
		001 Heating	8000	8000	8000	6000	8000	7000
		002 Saloon vehicles	7000	7000	7000	7000	7000	7000
		003 Transport vehicles and heavy equipment	4000	4000	1000	2000	1000	1000
	206	Maintenance of Machines, furniture and accessories	6994	6000	4000	5000	6000	6000
	207	Maintenance of vehicles, equipment and accessories	4000	3000	3000	3000	4000	4000
		Repair and maintenance of buildings and accessories	5991		5000	4000	5000	5000
	209					9000	10000	10000
	210	clothes, food, films, etc)	1914					2000
		Cleaning services and supplies including cleaning contracts	4000		2000	3000	3000	3000
	212 213	Insurance Official Travel Missions	2910 2980			3000 1000	3000 3000	3000 3000
	213	Goods and services expenses	18000	18000		14000	17000	17000
		001 Events and hospitality	4000			3000		3000
		008 Advertisements and subscriptions	14000			11000		14000
		Total	105765		80000			93000
28		Other Expenditures						
2821		Other Current Expenditures						
2021	202	Scientific scholarships and training course	=000	5000	2000	5000	5000	5000
	303 305	Non-Employees' Bonuses	\$000 50000			5000 50000		5000 50000
	305		55000			55000		55000
31		Total	55000	55000	53000	33000	55000	55000
		Non-financial Assets						
3112		Devices, Machinery and Equipment						
	402	Devices, Machinery and Equipment	4994			5000	5000	5000
		Total	4994	5000	5000	5000	5000	5000
		Total of Activity	568825	551000	490000	526000	543000	547000
		Total Of Activity	000020	551000	-30000	520000	545000	547000

Current Expenditures According to Program and Activities for the Years 2019 - 2023

(In JDs)

 Chapter
 : 2502 - Jordan Academy of Arabic Language

 Program
 : 6082 - Spreading the Use of Arabic Language

 Activity
 : 601 - Maintaining the integrity of Arabic language

Activi	ty :	601 - Maintaining the integrity	of Arabic	language				
Group	ltem	Description	Actual 2019	Estimated 2020	Re-estimated 2020	Estimated 2021	Indicative 2022	Indicative 2023
22		Use of Goods and Services						
2211		Use of Goods and Services						
	209	Stationery, Publications and Office Supplies	34921	35000	33000	30000	30000	30000
	214	Goods and services expenses	4000	4000	2000	3000	3000	3000
		035 Cultural and arts activities and fairs	4000	4000	2000	3000	3000	3000
		Total	38921	39000	35000	33000	33000	33000
25		Subsidies						
2511		Subsidies to Public Corporations						
	304	Subsidies to non-financial public corporations	0	30000	30000	30000	30000	30000
		120 Expenses of the proficiency exam in Arabic language	0	30000	30000	30000	30000	30000
		Total	0	30000	30000	30000	30000	30000
28		Other Expenditures						
2821		Other Current Expenditures						
	302	Contributions	4910	5000	5000	5000	5000	5000
	305	Non-Employees' Bonuses	39966	40000	40000	40000	40000	40000
		Total	44876	45000	45000	45000	45000	45000
		Total of Activity	83797	114000	110000	108000	108000	108000
		Total of Program	83797	114000	110000	108000	108000	108000
		Total of Chapter	652622	665000	600000	634000	651000	655000