Chapter: 3003 Ministry of Culture / Department of the National Library

Creation: The National Library Department was established under Bylaw No. (5) for the year 1994 and

amendments thereto issued on 16/02/1994, since the date of applying the provisions of these bylaws, the Department became the legal successor of the Directorate of Libraries and National

Documents and an independent department affiliated to the Minister of Culture.

Vision: Preserving the national memory and moving it to the coming generations

Mission: Providing the suitable environment to protect and conserve the Jordanian legacy, protecting

creativity and creative individuals, serving researchers and those interested in the cultural and

intellectual aspects of the Hashemite Kingdom of Jordan.

Legal Framework: Department of the National Library Bylaw No. (5) for the year 1994

Tasks of the Ministry / Department:

- _ Acquire, regulate and introduce the national intellectual product issued inside and outside the Kingdom.
- Perform depositing tasks and operations as per the provisions of applicable copyright law and deposit of compilations bylaw.
- Issue the national (bibliography) and organize the unified index.
- Collect and keep the books, manuscripts, periodicals, images, recordings, and films and other materials related to the national legacy in particular and the Arab nation in general.
- Provide library and information services to researchers and scholars benefiting from the Department's resources.
- _ Implement the copyright law.

Ministry/Department Contribution to the Achievement of the National Objectives:

- Preserve the cultural, intellectual, artistic and knowledge product.
- Preserve the national legacy.

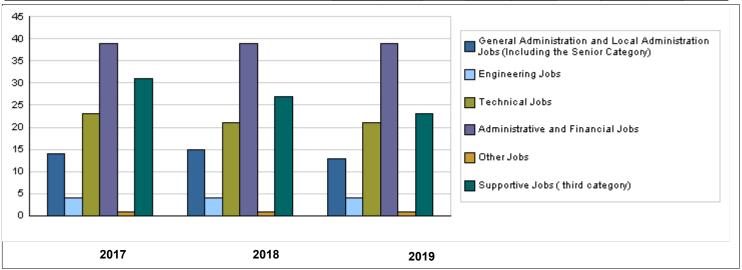
Major Issues and Challenges which face the Ministry / Department:

- Re-develop and qualify the professional capacities of employees and workers in the Department especially in the field of languages and the use of computer and office work.
- Create the suitable legislative environment to activate the role of library in the field of archiving and destroying documents and identifying the period for keeping secret documents.
- Apply the penalties stated in the Copyright Protection Law for the year 1992 and amendments thereto and cooperate with the relevant entities to reach a situation deterring violators of this law.
- The need for a laboratory for treating documents and books by chemical and physical methods recognized worldwide.
- _ Create financial funding to digitize all holdings of the department.

CHAPTER: 3003 Ministry of Culture / Department of the National Library

| Strate | gic Objectives and Performa | ance Ir | dicato | rs of th | e Minis | try / De | partme | nt | |
|--|--|---------|--------|-----------------|-----------------|-----------------------------------|--------|------------|------|
| Churcha mia Obia atiwa | | Base | Value | Actual Value | Target Value | Preliminary Self Evaluation | | arget Valu | е |
| Strategic Objective | Performance Indicator | year | valuo | 2017 | 2018 | 2018 | 2019 | 2020 | 2021 |
| 1 - Preserve and sustain the cultural, intellectual, | Degree of service recipients' satisfaction | 2010 | %75 | %86 | %88 | %88 | %90 | %91 | 92% |
| artistic and knowledge product | 2 Number of compilations having depositing numbers | 2010 | 5000 | 6000 | 6200 | 6000 | 6400 | 6600 | 6800 |

| | Number of Staff of | of the | Ministr | y / Dep | partme | nt | | | | |
|--|-----------------------------------|--------|----------------|---------|--------|----------------|--------|------------|---------------------------|--------|
| Group | Job | Male | 2017 Female | Total | Male | 2018 Female | Total | Pr Male | elimina 2019 Female | |
| General Administration and Local Administration Jobs (Including the Senior Category) | Leadership jobs | 8 | 6 | 14 | 8 | 7 | 15 | 7 | 6 | 13 |
| Engineering Jobs | Engineer | 4 | 0 | 4 | 4 | 0 | 4 | 4 | 0 | 4 |
| Technical Jobs | Programmers and Inspectors | 10 | 13 | 23 | 8 | 13 | 21 | 8 | 13 | 21 |
| Administrative and Financial Jobs | Administrative and financial jobs | 4 | 35 | 39 | 4 | 35 | 39 | 4 | 35 | 39 |
| Other Jobs | Legal / inclusive contract | 0 | 1 | 1 | 0 | 1 | 1 | 0 | 1 | 1 |
| Supportive Jobs (third category) | Administrative services | 22 | 9 | 31 | 20 | 7 | 27 | 18 | 5 | 23 |
| | Total | 48 | 64 | 112 | 44 | 63 | 107 | 41 | 60 | 101 |
| | Total Cost of Salaries | 235013 | 313351 | 548364 | 227402 | 325598 | 553000 | 235446 | 344554 | 580000 |



| | н | Cey Information of | of the Ministry / D | epartment | | |
|-----|--|--------------------|---------------------|-----------|------|-------|
| No. | Description | 2015 | 2016 | 2017 | 2018 | 2019 |
| 1 | Application of the copyright protection law (number of cases referred to competent courts) | 340 | 329 | 189 | 150 | 150 |
| 2 | Depository numbers assigned to the national compositions (title) | 6098 | 6200 | 6500 | 6700 | 7000 |
| 3 | Indexing compositions before publication (number of indexed books) | 4000 | 4500 | 5000 | 5200 | 6000 |
| 4 | Indexing the actual deposit compositions after publication (number of indexed books) | 1700 | 610 | 638 | 1000 | 20000 |
| 5 | Number of books purchased from authors (title) | 0 | 0 | 0 | 0 | 0 |
| 6 | Number of archived official gazettes | 150 | 169 | 140 | 155 | 150 |
| 7 | Number of archived cultural agreements | 43 | 5 | 6 | 7 | 7 |

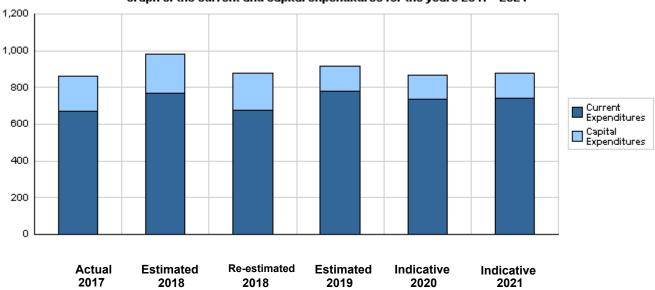
Overall Summary of Expenditures for Chapter 3003- Ministry of Culture / Department of the National Library for the Years 2017 - 2021

(In JDs)

| | | Actual | Estimated | Re-estimated | Estimated | Inc | licative |
|-------|--|-----------|--------------|--------------|-----------|---------|----------|
| | Description | 2017 | 2018 | 2018 | 2019 | 2020 | 2021 |
| Group | | Current E | Expenditures | | | | |
| 2111 | Salaries, Wages and Allowances | 503,364 | 576,000 | 506,000 | 530,000 | 538,000 | 545,000 |
| 2121 | Social Security Contributions | 45,000 | 50,000 | 47,000 | 50,000 | 51,000 | 52,000 |
| 2211 | Use of Goods and Services | 117,828 | 133,000 | 118,000 | 190,000 | 136,000 | 136,000 |
| 2821 | Other Current Expenditures | 2,750 | 8,000 | 7,000 | 9,000 | 9,000 | 9,000 |
| | Total current expenditures | 668,942 | 767,000 | 678,000 | 779,000 | 734,000 | 742,000 |
| | | Capital E | xpenditures | | | | |
| 2211 | Use of Goods and Services | 74,790 | 100,000 | 100,000 | 60,000 | 60,000 | 60,000 |
| 3112 | Devices, Machinery and Equipment | 119,545 | 115,000 | 100,000 | 75,000 | 75,000 | 75,000 |
| | Total capital expenditures | 194,335 | 215,000 | 200,000 | 135,000 | 135,000 | 135,000 |
| | Treasury | 194,335 | 215,000 | 200,000 | 135,000 | 135,000 | 135,000 |
| | Total current and capital expenditures | 863,277 | 982,000 | 878,000 | 914,000 | 869,000 | 877,000 |

(Thousands of JDs)

Graph of the current and capital expenditures for the years 2017 - 2021

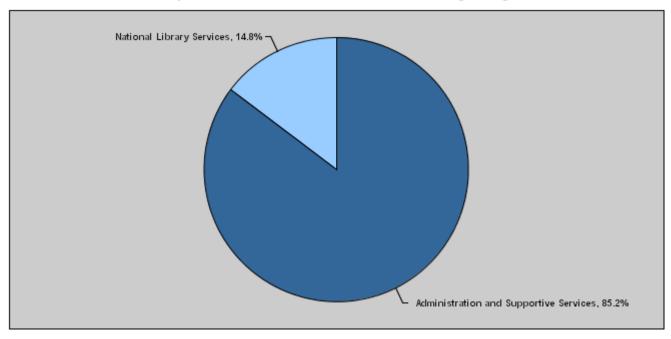


Budget of Chapter 3003 - Ministry of Culture / Department of the National Library For the Year 2019 Distributed According to Program

(In JDs)

| Prog. | Description | Current Expenditures | Capital Expenditures | Total Expenditures |
|-------|--|----------------------|----------------------|--------------------|
| 5101 | Administration and Supportive Services | 779,000 | 0 | 779,000 |
| 5105 | National Library Services | 0 | 135,000 | 135,000 |
| | Total | 779,000 | 135,000 | 914,000 |

Total Expenditures for the Year 2019 Distributed According to Programs



Estimated Allocations for Females distributed according to Programs for the Years 2017 - 2021

| Program | 2017 | 2018 | 2019 | 2020 | 2021 |
|---|----------|--------|--------|--------|--------|
| 5101 Administration and Supportive Services | 381000 | 400000 | 460000 | 433000 | 438000 |
| Tota | J 381000 | 400000 | 460000 | 433000 | 438000 |

Budget Chapter 3003 - Ministry of Culture / Department of the National Library Distributed According to the Program

5101 Administration and Supportive Services Program

Objective of the program:

This program aims to regulate financial and administrative matters and preserve the continuity of the Department's work optimally through the optimal use of competences of the Department's staff.

The strategic objective related to the program:

Preserve and sustain the cultural, intellectual, artistic and knowledge product.

<u>Directorates associated with the program:</u>

- 1- Administrative and Financial Affairs Directorate
- 2- Internal Control Directorate
- 3- IT Directorate
- 4- Public Relations Directorate
- 5- Institutional Development Unit.

Services provided by the program:

Organize the administrative and financial issues and maintain the continuity of Department's work.

Staff working in the program:

The program is implemented through a functional staff in 2018 estimated with (107) staff, including (44) males and (63) females .

| | Performance M | easur | ement Ir | dicators | for Progr | am | | | |
|---|---|-------|----------|--------------|-----------------|--------------------------------|------|-----------|------|
| | Performance Measurement Indicator | Base | Value | Actual value | Target Value | Preliminary Self Evaluation | - | Target Va | lue |
| | | Year | | 2017 | 2018 | 2018 | 2019 | 2020 | 2021 |
| 1 | Percentage of qualified employees in the Department | 2010 | %65 | %75 | %76 | %76 | %77 | %78 | %79 |

| | Appropriations Of Administ | ration and Sup _l | portive Services | s Program as P | er Activities ar | nd Projects. | (In JDs) |
|---------|--|-----------------------------|------------------|-------------------|------------------|---------------|----------|
| | Activities and Projects | Actual 2017 | Estimated 2018 | Re-estimated 2018 | Estimated 2019 | Indic 2020 | 2021 |
| Current | Expenditures | 668,942 | 767,000 | 678,000 | 779,000 | 734,000 | 742,000 |
| 601 | Administrative and Support Services | 668,942 | 767,000 | 678,000 | 779,000 | 734,000 | 742,000 |
| Capital | Expenditures | 0 | 0 | 0 | 0 | 0 | 0 |
| | Program / Treasury | 0 | 0 | 0 | 0 | 0 | 0 |
| | Total Program | 668,942 | 767,000 | 678,000 | 779,000 | 734,000 | 742,000 |

Budget Chapter 3003 - Ministry of Culture / Department of the National Library Distributed According to the Program

5105 National Library Services Program

Objective of the program:

This program aims, through its direct connection with the Department's strategic objective, to preserve and sustain the cultural, intellectual, artistic, and knowledge product. The services provided by the program are represented in various issues including application of copyright protection law, granting depositing and indexing numbers to the national literature, documenting official seminars and conferences, filing and sustaining documents, purchasing the books from authors and issuing the National Bibliography.

The strategic objective related to the program:

To maintain and sustain the cultural, intellectual, artistic and knowledge product.

Directorates associated with the program:

- 1- Office Services Directorate
- 2- Copyright Protection Office
- 3- Depository Center
- 4- Documentation and Documents Directorate

Services provided by the program:

Enforce the copyright protection law, give depository numbers, index national writings, document the official seminars and conferences, keep and maintain the documents, purchase books from authors and issue the national bibliography.

Staff working in the program:

The program is implemented through staff within the Administration and Support Services Program.

| Performance M | easur | ement Ir | ndicators | for Progr | am | | | |
|---|-------|----------|--------------|-----------------|--------------------------------|-------|-----------|-------|
| Performance Measurement Indicator | Base | Value | Actual value | Target Value | Preliminary Self Evaluation | | Target Va | llue |
| | Year | | 2017 | 2018 | 2018 | 2019 | 2020 | 2021 |
| 1 Number of documents archived annually | 2010 | 30000 | 81200 | 85000 | 85000 | 88500 | 91000 | 95000 |

| | Appropriations Of Na | tional Library | Services Progra | ım as Per Activ | ities and Proje | cts. | (In JDs) |
|-----------|--|----------------|-----------------|-----------------|-----------------|---------|----------|
| | | Actual | Estimated | Re-estimated | Estimated | Indi | cative |
| | Activities and Projects | 2017 | 2018 | 2018 | 2019 | 2020 | 2021 |
| Current I | Expenditures | 0 | 0 | 0 | 0 | 0 | 0 |
| Capital E | xpenditures | 194,335 | 215,000 | 200,000 | 135,000 | 135,000 | 135,000 |
| 002 | Archiving the government and private documents | 34,838 | 60,000 | 60,000 | 60,000 | 60,000 | 60,000 |
| 006 | Writing the history of the Hashemite Kingdom of Jordan in all political, economic, social and military aspects | 39,952 | 40,000 | 40,000 | 0 | 0 | 0 |
| 007 | Project of Sustaining and Modernizing the Department's Computerized Systems | 74,966 | 115,000 | 100,000 | 75,000 | 75,000 | 75,000 |
| 800 | Solar Energy Use Project | 44,579 | 0 | 0 | 0 | 0 | 0 |
| | Program / Treasury | 194,335 | 215,000 | 200,000 | 135,000 | 135,000 | 135,000 |
| | Total Program | 194,335 | 215,000 | 200,000 | 135,000 | 135,000 | 135,000 |

Chapter: 3003 Ministry of Culture / Department of the National Library

(In JDs)

| Curre | nt Act | ivities Appropriations According to Pro | gram | | | | | |
|-------|--------|---|--------|-----------|--------------|-----------|------------|------------|
| | | | Actual | Estimated | Re-estimated | Estimated | Indicative | Indicative |
| Prog. | | Activites | 2017 | 2018 | 2018 | 2019 | 2020 | 2021 |
| 5101 | 601 | Administrative and Support Services | 668942 | 767000 | 678000 | 779000 | 734000 | 742000 |
| | | Total of Program | 668942 | 767000 | 678000 | 779000 | 734000 | 742000 |
| | | Total | 668942 | 767000 | 678000 | 779000 | 734000 | 742000 |

| | | | Actual | Estimated | Re-estimated | Estimated | Indicative | Indicative |
|-------|-----|--|--------|-----------|--------------|-----------|------------|------------|
| Prog. | | Projects | 2017 | 2018 | 2018 | 2019 | 2020 | 2021 |
| 5105 | 002 | Archiving the government and private documents | 34838 | 60000 | 60000 | 60000 | 60000 | 60000 |
| | 006 | Writing the history of the Hashemite Kingdom of Jordan in all political, economic, social and military aspects | 39952 | 40000 | 40000 | 0 | 0 | 0 |
| | 007 | Project of Sustaining and Modernizing the Department's Computerized Systems | 74966 | 115000 | 100000 | 75000 | 75000 | 75000 |
| | 800 | Solar Energy Use Project | 44579 | 0 | 0 | 0 | 0 | 0 |
| | | Total of Program | 194335 | 215000 | 200000 | 135000 | 135000 | 135000 |
| | | Total | 194335 | 215000 | 200000 | 135000 | 135000 | 135000 |

Overall Summary of Current Expenditures for the Years 2017 - 2021

| Group | Item | Description | Actual | Estimated | Re-estimated | Estimated | Indicative | Indicative |
|-------|------|---|--------|-----------|--------------|-----------|------------|------------|
| | | <u> </u> | 2017 | 2018 | 2018 | 2019 | 2020 | 2021 |
| 21 | | Compensations of Employees | | | | | | |
| 2111 | | Salaries, Wages and Allowances | | | | | | |
| | 101 | Classified Employees | 27390 | 40000 | 36000 | 19000 | 19000 | 19000 |
| | 102 | Unclassified Employees | 146248 | 150000 | 130000 | 126000 | 127000 | 128000 |
| | 103 | Comprehensive Contract Employees | 7523 | 10000 | 9000 | 33000 | 34000 | 35000 |
| | 105 | Personal Cost of Living Allowance | 149123 | 151000 | 130000 | 146000 | 147000 | 148000 |
| | 106 | Family Cost of Living Allowance | 9750 | 13000 | 12000 | 11500 | 12500 | 13000 |
| | 111 | Additional Allowance | 72035 | 85000 | 76000 | 67500 | 69500 | 70000 |
| | 113 | Transportation Allowance | 17099 | 22000 | 18000 | 19000 | 19500 | 20000 |
| | 114 | Transport Allowance | 12337 | 16000 | 13000 | 14000 | 14500 | 15000 |
| | 116 | Employees' Bonuses | 24868 | 30000 | 30000 | 30000 | 30000 | 30000 |
| | 120 | Contract Employees | 36991 | 59000 | 52000 | 64000 | 65000 | 67000 |
| | | Total | 503364 | 576000 | 506000 | 530000 | 538000 | 545000 |
| 121 | | Social Security Contributions | | | | | | |
| | 301 | Social Security | 45000 | 50000 | 47000 | 50000 | 51000 | 52000 |
| | | Total | 45000 | 50000 | | 50000 | 51000 | 52000 |
| 22 | | Use of Goods and Services | 1.0000 | | | | 0.000 | 02000 |
| | | | | | | | | |
| 211 | | Use of Goods and Services | | | | | | |
| | 202 | Telecommunications Services | 4111 | 5000 | | 6000 | 5000 | 5000 |
| | 203 | | 3265 | 4000 | | 4000 | 4000 | 4000 |
| | 204 | | 59000 | 64000 | | 65000 | 50000 | 50000 |
| | 205 | | 4408 | 7000 | | 36000 | 18000 | 18000 |
| | 206 | Maintenance of Machines, furniture and accessories | 3999 | 4000 | 4000 | 5000 | 4000 | 4000 |
| | 207 | Maintenance of vehicles, equipment and | 2559 | 4000 | 4000 | 4000 | 3000 | 3000 |
| | 208 | accessories Repair and maintenance of buildings and | 3999 | 3000 | 3000 | 20000 | 3000 | 3000 |
| | 200 | accessories | | 3000 | 3000 | 20000 | 3000 | 3000 |
| | 209 | Stationery, Publications and Office Supplies | 2496 | 3000 | 3000 | 4000 | 3500 | 3500 |
| | 210 | Substances and raw materials (medicines, | 1999 | 3000 | 3000 | 3500 | 3500 | 3500 |
| | 211 | clothes, food, films, etc) Cleaning services and supplies including | 21740 | 23000 | 22000 | 22000 | 22000 | 22000 |
| | | cleaning contracts | | | | | | |
| | 212 | | 2270 | 5000 | | 3000 | 3000 | 3000 |
| | 213 | | 2500 | 4000 | | 3000 | 3000 | 3000 |
| | 214 | • | 5482 | 4000 | | 14500 | 14000 | 14000 |
| | | | 117828 | 133000 | 118000 | 190000 | 136000 | 136000 |
| 28 |] | Other Expenditures | | | | | | |
| 2821 | | Other Current Expenditures | | | | | | |
| | 302 | Contributions | 1330 | 3000 | 3000 | 5500 | 5500 | 5500 |
| | 303 | Scientific scholarships and training courses | 970 | 2000 | 2000 | 2000 | 2000 | 2000 |
| | 305 | Non-Employees' Bonuses | 450 | 3000 | 2000 | 1500 | 1500 | 1500 |
| | | Total | 2750 | 8000 | 7000 | 9000 | 9000 | 9000 |
| | | Total of Chapter | | 767000 | 678000 | 779000 | 734000 | 742000 |

Current Expenditures According to Program and Activities for the Years 2017 - 2021

Chapter : 3003 - Ministry of Culture / Department of the National Library

(In JDs)

| Activi | | 5101 - Administration and Suppor 601 - Administrative and Supp | | Δς | | | | |
|--------|------|---|--------|-----------|--------------|-----------|------------|-----------|
| ACTIVI | Ly . | Description | Actual | Estimated | Re-estimated | Estimated | Indicative | Indicativ |
| Group | Item | Description | 2017 | 2018 | 2018 | 2019 | 2020 | 2021 |
| 21 | | Compensations of Employees | | | | | | |
| 2111 | | Salaries, Wages and Allowances | | | | | | |
| | 101 | Classified Employees | 27390 | 40000 | 36000 | 19000 | 19000 | 19000 |
| | 102 | Unclassified Employees | 146248 | 150000 | 130000 | 126000 | 127000 | 128000 |
| | 103 | Comprehensive Contract Employees | 7523 | 10000 | 9000 | 33000 | 34000 | 35000 |
| | 105 | Personal Cost of Living Allowance | 149123 | 151000 | 130000 | 146000 | 147000 | 148000 |
| | 106 | | 9750 | 13000 | | 11500 | 12500 | 13000 |
| | 111 | Additional Allowance | 72035 | | | 67500 | 69500 | 70000 |
| | 113 | Transportation Allowance | 17099 | 22000 | | 19000 | 19500 | 20000 |
| | 114 | Transport Allowance | 12337 | 16000 | 13000 | 14000 | 14500 | 15000 |
| | 116 | Employees' Bonuses | 24868 | 30000 | | 30000 | 30000 | 30000 |
| | 120 | Contract Employees | 36991 | 59000 | | 64000 | 65000 | 67000 |
| 2121 | | Social Security Contributions | 503364 | 576000 | 506000 | 530000 | 538000 | 545000 |
| | 301 | Social Security | 45000 | 50000 | 47000 | 50000 | 51000 | 52000 |
| | | Total | 45000 | 50000 | | 50000 | 51000 | 52000 |
| 22 | | Use of Goods and Services | | | | | | |
| 211 | | Use of Goods and Services | | | | | | |
| | 202 | Telecommunications Services | 4111 | 5000 | 5000 | 6000 | 5000 | 5000 |
| | 203 | Water | 3265 | 4000 | 4000 | 4000 | 4000 | 4000 |
| | 204 | Electricity | 59000 | 64000 | 54000 | 65000 | 50000 | 50000 |
| | 205 | Fuels | 4408 | 7000 | 6000 | 36000 | 18000 | 18000 |
| | | | 953 | 4000 | | 33000 | 15000 | 15000 |
| | | 002 Saloon vehicles | 3455 | 3000 | 3000 | 3000 | 3000 | 3000 |
| | 206 | Maintenance of Machines, furniture and accessories | 3999 | 4000 | 4000 | 5000 | 4000 | 4000 |
| | 207 | Maintenance of vehicles, equipment and accessories | 2559 | 4000 | 4000 | 4000 | 3000 | 3000 |
| | 208 | Repair and maintenance of buildings and accessories | 3999 | 3000 | 3000 | 20000 | 3000 | 3000 |
| | 209 | Stationery, Publications and Office Supplies | 2496 | 3000 | 3000 | 4000 | 3500 | 3500 |
| | 210 | Substances and raw materials (medicines, clothes, food, films, etc) | 1999 | 3000 | 3000 | 3500 | 3500 | 3500 |
| | 211 | | 21740 | 23000 | 22000 | 22000 | 22000 | 22000 |
| | 212 | Insurance | 2270 | 5000 | 3000 | 3000 | 3000 | 3000 |
| | 213 | Official Travel Missions | 2500 | 4000 | 3000 | 3000 | 3000 | 3000 |
| | 214 | Goods and services expenses | 5482 | 4000 | | 14500 | 14000 | 14000 |
| | | 000 Goods and services expenses | 5482 | 4000 | 4000 | 0 | 0 | 0 |
| | | 001 Events and hospitality | 0 | 0 | | 2000 | 2000 | 2000 |
| | | 008 Advertisements and subscriptions | 0 | 0 | 0 | 1000 | 1000 | 1000 |
| | | 013 Services, security and guarding contracts | 0 | 0 | 0 | 10000 | 10000 | 10000 |
| | | 121 Administrative expenses | 0 | 0 | 0 | 1500 | 1000 | 1000 |
| | | Total | 117828 | 133000 | 118000 | 190000 | 136000 | 136000 |
| 28 | | Other Expenditures | | | | | | |
| 2821 | | Other Current Expenditures | | | | | | |
| | 302 | Contributions | 1330 | 3000 | 3000 | 5500 | 5500 | 5500 |
| | 303 | Scientific scholarships and training course | | | | | 2000 | 2000 |
| | 305 | Non-Employees' Bonuses | 450 | | | 1500 | 1500 | 1500 |
| | | | 2750 | 8000 | | | 9000 | 9000 |
| | | Total of Activity | 668942 | 767000 | | 779000 | 734000 | 742000 |
| | | Total of Program | 668942 | 767000 | 678000 | 779000 | 734000 | 742000 |
| | | Total of Chapter | 668942 | 767000 | 678000 | 779000 | 734000 | 742000 |

Overall Summary of Capital Expenditures for the Years 2017 - 2021

Chapter: 3003 Ministry of Culture / Department of the National Library (In JDs)

| Group | Item | Description | Actual 2017 | Estimated 2018 | Re-estimated 2018 | Estimated 2019 | Indicative 2020 | Indicative 2021 |
|-------|------|---------------------------------------|----------------|----------------|-------------------|----------------|-----------------|-----------------|
| | | Expenditures | | | | | | |
| 22 | | Use of Goods and Services | | | | | | |
| 2211 | | Use of Goods and Services | | | | | | |
| | 512 | Operating and Sustaining Expenditures | 74790 | 100000 | 100000 | 60000 | 60000 | 60000 |
| | | Total | 74790 | 100000 | 100000 | 60000 | 60000 | 60000 |
| | | Fixed Assets | | | | | | |
| 31 | | Non-financial Assets | | | | | | |
| 3112 | | Devices, Machinery and Equipment | | | | | | |
| | 505 | Equipment, Machines and Devices | 119545 | 115000 | 100000 | 75000 | 75000 | 75000 |
| | | Total | 119545 | 115000 | 100000 | 75000 | 75000 | 75000 |
| | | Total of Chapter | 194335 | 215000 | 200000 | 135000 | 135000 | 135000 |

Capital Expenditures According to Program and Projects for the Years 2017 - 2021

Chapter: 3003 Ministry of Culture / Department of the National Library

(In JDs)

| Pro | gram | 5105 National Library Services | | | | | | |
|-------|----------------|--|----------------|----------------|-------------------|----------------|--------------------|-----------------|
| Pr | oject | 002 Archiving the government and priv | vate docume | nts | | | | |
| | • | e 102001 Capital (Treasury) | | | | | | |
| Group | item | Description | Actual 2017 | Estimated 2018 | Re-estimated 2018 | Estimated 2019 | Indicative 2020 | Indicative 2021 |
| 22 | | Use of Goods and Services | | | | | | |
| 2211 | | Use of Goods and Services | | | | | | |
| | 512 | Operating and Sustaining Expenditures | | | | | | |
| | 014 | Archiving and documentation | 34838 | 60000 | 60000 | 60000 | 60000 | 60000 |
| | | Total of Item | 34838 | 60000 | 60000 | 60000 | 60000 | 60000 |
| | | Total of Project / Treasury | 34838 | 60000 | 60000 | 60000 | 60000 | 60000 |
| Pr | oject | 006 Writing the history of the Hashemi aspects | te Kingdom | of Jordan in a | II political, e | conomic, so | cial and mili | tary |
| Fund | Sourc | e 102001 Capital (Treasury) | | | | | | |
| Group | item | Description | Actual 2017 | Estimated 2018 | Re-estimated 2018 | Estimated 2019 | Indicative 2020 | Indicative 2021 |
| 22 | | Use of Goods and Services | | | | | | |
| 2211 | | Use of Goods and Services | | | | | | |
| | 512 | Operating and Sustaining Expenditures | | | | | | |
| | 014 | Archiving and documentation | 39952 | 40000 | 40000 | 0 | 0 | 0 |
| | | Total of Item | 39952 | 40000 | 40000 | 0 | 0 | 0 |
| | | Total of Project / Treasury | 39952 | 40000 | 40000 | 0 | 0 | 0 |
| | oject Sourc | e 102001 Capital (Treasury) | | | <u> </u> | Estimated | Indicative | Indicative |
| Group | item | Description | Actual 2017 | 2018 | 2018 | 2019 | 2020 | 2021 |
| 31 | | Non-financial Assets | | | | | | |
| 3112 | | Devices, Machinery and Equipment | | | | | | |
| | 505 | Equipment, Machines and Devices | | | | | | |
| | 001 | Computers and accessories | 74966 | 115000 | 100000 | 75000 | 75000 | 75000 |
| | | Total of Item | 74966 | 115000 | | 75000 | 75000 | 75000 |
| | | Total of Project / Treasury | 74966 | 115000 | 100000 | 75000 | 75000 | 75000 |
| Pr | oject | 008 Solar Energy Use Project | | | | | | |
| Fund | Sourc | e 102001 Capital (Treasury) | | | D | | | |
| Group | item | Description | Actual 2017 | Estimated 2018 | 2018 | Estimated 2019 | Indicative 2020 | Indicative 2021 |
| 31 | | Non-financial Assets | | | | | | |
| 3112 | | Devices, Machinery and Equipment | | | | | | |
| | 505 | Equipment, Machines and Devices | | | | | | |
| | 068 | Solar cells generating the electric energy | 44579 | 0 | 0 | 0 | 0 | 0 |
| | Total of Item | | 44579 | 0 | 0 | 0 | 0 | 0 |
| | | Total of Project / Treasury | 44579 | 0 | 0 | 0 | 0 | 0 |
| | | Total of Program | 194335 | 215000 | | 135000 | 135000 | 135000 |
| | | Total of Chapter | 194335 | 215000 | 200000 | 135000 | 135000 | 135000 |