#### Chapter: 2903 Employment, Technical and Vocational Education and Training (E-TVET) Fund

Creation: Employment Technical and Vocational Education and Training Fund was established as per law

no.(7) of Employment Technical and Vocational and Training Council Law No.(46) for 2008 (
Technical and Vocational Education and Training Support Fund) which was esatblished as per
article (6) of Technical and Vocational Education and Training Council Law No.(58) for 2001 to
support (finance) and enhance training and employment in the technical and vocational sector in

Jordan sufferring from low material which prevents its development.

Vision: Excellence in supporting and financing the activities and projects of vocational and technological

training and education in order to increase quality of their outputs through an effective partnership

with the private sector.

Mission: Meeting the requirements of labor market of high quality vocational and technological training and

education projects.

Legal Framework: Vocarional and Technological Employment, Training and Education Council Law No.(46) for

2008 and Vocational and Technological Employment, Training and Education Council Law

No.(50) for 2012

#### Tasks of the Ministry / Department:

 Financing the training requirements necessary for vocational and technological training institutions or contributing to them including suuplies, raw and ediucational materials as well as wages of training staffs

 Develop the training programs and vocational and technological retraining in the public and private institutions and companies

- Cover the fees of indigent trainers in the technological and vocational education and training institutions
- Contribute to covering the media and non media vocational guidance campagins
- Contribute to covering the cost of studies targeting the development of vocational and technological training centers as well as Jordanian citizens employment
- \_ Conduct surveys of training needs for local labor markets
- Contribute to promote and build the efficiency and capacity of the staff of the Ministry of Labor, and technological and vocational education and training institutions in the public and private sectors including chambers of commerce and industry as well as labor unions

#### Ministry/Department Contribution to the Achievement of the National Objectives:

- Develop the training methods used in the vocational companies and institutions in both public and private sectors to keep up with global developments and growth and meet private sector requirements of qualified technical vocational labor.
- Support the technological and vocational education, training and employment activities and develop training processes in the institutions of public and private sectors and provide their financial requirements as per the provisions of law.
- Cooperate with institutions in both public and private sectors in fighting and eliminating poverty and unemployment which is considered as one of the largest challenges which hinder the sustainable and comprehensive development in all its fields

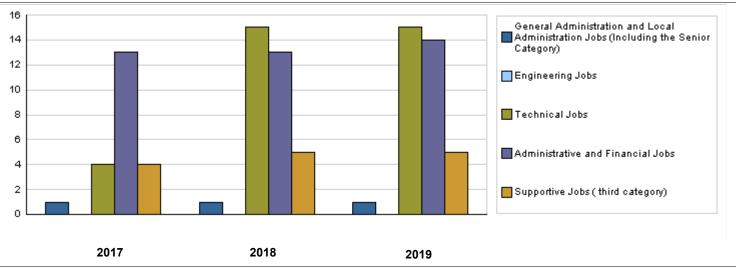
#### Major Issues and Challenges which face the Ministry / Department:

- Multiple entities providing technological and vocational education and training services
- Lack of the number of specialized technical staffs providing training services
- \_ Lack of qualified technical staffs in the administrative and financial units compared to the volume of work
- \_ Weak provided financial potentials for implemnting the Fund's tasks and realizing its goals

## CHAPTER: 2903 Employment, Technical and Vocational Education and Training (E-TVET) Fun

Strate	Strategic Objectives and Performance Indicators of the Ministry / Department										
Strategic Objective	Doub		Base	Value	Actual Value	Target Value	Preliminary Self Evaluation	Та	arget Valu	е	
Strategic Objective	Perro	ormance Indicator	year		2017	2018	2018	2019	2020	2021	
1 - Enhance and upgrade the institutional capacity of the Fund		age of the Fund's ders satisfaction	2014	92%	93%	94%	100%	100%	100%	100%	
2 - Develop training	1 Number	of trainees	2014	9549	11930	48400	23464	14000	15000	16000	
processes in different fields		of operation, training and on projects	2014	33	66	63	103	100	70	80	
		of financing provided by I annually ( in thousand	2014	8877	19344	25538	23118	22700	21800	21800	

	Number of Staff of the Ministry / Department											
Group	Job	Male	2017 Female	Total	2018 Male Female Total			Pr Male	Total			
General Administration and Local Administration Jobs (Including the Senior Category)	Director General	1	0	1	1	0	1	1	Female 0	1		
Engineering Jobs	#	0	0	0	0	0	0	0	0	0		
Technical Jobs	Progrmmer / Officer / Auditor	4	0	4	10	5	15	10	5	15		
Administrative and Financial Jobs	Accountant / Administrative/ Head of Department	4	9	13	4	9	13	5	9	14		
	#	0	0	0	0	0	0	0	0	0		
Supportive Jobs ( third category)	Third Category	4	0	4	5	0	5	5	0	5		
	Total	13	9	22	20	14	34	21	14	35		
	Total Cost of Salaries	0	0	0	0	0	0	199800	133200	333000		



	Key Information of the Ministry / Department										
No.	Description	2015	2016	2017	2018	2019					
1	Number of projects financed by the Fund	120	127	108	145	65					
2	Number of trainees who have been trained	10483	13458	13444	12750	12534					

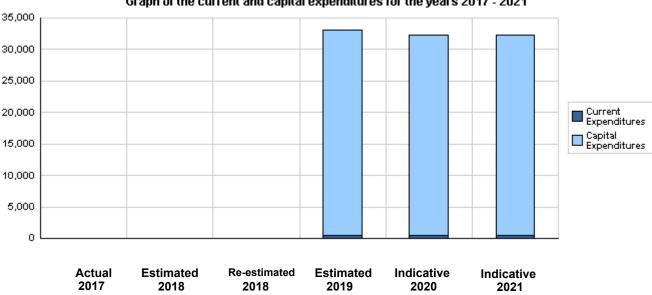
#### Overall Summary of Expenditures for Chapter 2903- Employment, Technical and Vocational Education and Training (E-TVET) Fund for the Years 2017 - 2021

(In JDs)

		Actual	Estimated	Re-estimated	Estimated	Indi	cative
	Description	2017	2018	2018	2019	2020	2021
Group		Current Ex	xpenditures	'	'	•	
2111	Salaries, Wages and Allowances	0	0	0	303,000	307,000	311,000
2121	Social Security Contributions	0	0	0	30,000	31,000	32,000
2211	Use of Goods and Services	0	0	0	80,000	80,000	80,000
2821	Other Current Expenditures	0	0	0	30,000	30,000	30,000
	Total current expenditures	0	0	0	443,000	448,000	453,000
		Capital Ex	penditures	1		1	-
2211	Use of Goods and Services	0	0	0	26,299,500	24,960,000	24,960,000
2511	Subsidies to Public Corporations	0	0	0	1,020,000	1,000,000	1,000,000
2822	Other Capital Expenditures	0	0	0	100,500	60,000	60,000
3111	Buildings and Constructions	0	0	0	4,000,000	4,200,000	4,200,000
3112	Devices, Machinery and Equipment	0	0	0	1,280,000	1,580,000	1,580,000
	Total capital expenditures	0	0	0	32,700,000	31,800,000	31,800,000
	Treasury	0	0	0	32,700,000	31,800,000	31,800,000
	Total current and capital expenditures	0	0	0	33,143,000	32,248,000	32,253,000

#### (Thousands of JDs)

#### Graph of the current and capital expenditures for the years 2017 - 2021

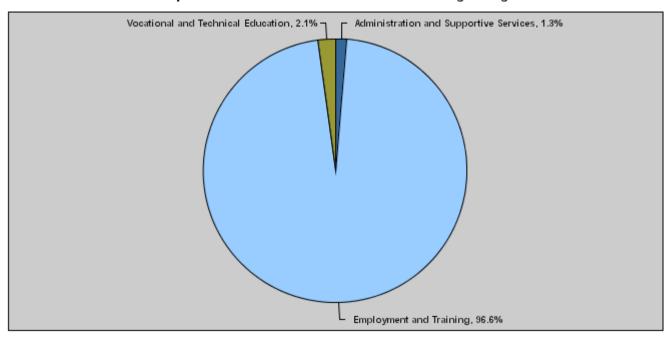


# Budget of Chapter 2903 - Employment, Technical and Vocational Education and Training (E-TVET) Fund For the Year 2019 Distributed According to Program

(In JDs)

Prog.	Description	Current Expenditures	Capital Expenditures	Total Expenditures
6561	Administration and Supportive Services	443,000	0	443,000
6562	Employment and Training	0	32,000,000	32,000,000
6563	Vocational and Technical Education	0	700,000	700,000
	Total	443,000	32,700,000	33,143,000

#### Total Expenditures for the Year 2019 Distributed According to Programs



Estimated Allocations for Females distributed according to Programs for the Years 2017 - 2021

	Program	2017	2018	2019	2020	2021
6561	Administration and Supportive Services	0	0	182000	184000	186000
6562	Employment and Training	0	0	16000000	15300000	15300000
6563	Vocational and Technical Education	0	0	350000	600000	600000
	Total	0	0	16532000	16084000	16086000

# Budget Chapter 2903 - Employment, Technical and Vocational Education and Training (E-TVET) Fund Distributed According to the Program

#### 6561 Administration and Supportive Services Program

#### Objective of the program:

This programs aims at upgrading the efficiency of the Fund and its employees and improve its services provided for training providers and provide logistic support.

#### The strategic objective related to the program:

Enahnce and upgrade the institutional capacity of the Fund

#### **Directorates associated with the program:**

Financial and Administrative Affairs Directorate, Projects and Studies Directorate, Internal Control Unit , Public Relations

#### Services provided by the program:

Provide appropriate infrastructure for employees and regulate all administrative and financial affairs of the department as well as related data, train and qualify employees and develop and update computer systems and software.

#### Staff working in the program:

The program is implemented through a functional staff in 2018 estimated with (34) staff, including (20) males and (14) females .

	Performance Measurement Indicators for Program											
	Performance Measurement Indicator		Value	Actual value	Target Value	Preliminary Self Evaluation	Target Value					
		Year		2017	2018	2018	2019	2020	2021			
1	Percentage of qualified employees in the Fund	2014	80%	78%	96%	82%	96%	96%	97%			
2	Number of training courses for employees	2014	10	28	34	19	34	37	40			

	Appropriations Of Administration and Supportive Services Program as Per Activities and Projects. (In JDs.)											
	Activities and Projects	Actual 2017	Estimated 2018	Re-estimated 2018	Estimated 2019	Indic 2020	2021					
Current E	xpenditures	0	0	0	443,000	448,000	453,000					
601	Administrative and support services	0	0	0	443,000	448,000	453,000					
Capital Ex	cpenditures	0	0	0	0	0	0					
	Program / Treasury	0	0	0	0	0	0					
Total Program		0	0	0	443,000	448,000	453,000					

## Budget Chapter 2903 - Employment, Technical and Vocational Education and Training (E-TVET) Fund Distributed According to the Program

#### 6562 Employment and Training Program

#### Objective of the program:

This program aims at supporting the activities of vocational and technological employment, training, and education, developing different training processes in both public and private sector institutions, promoting the participation of both sector in education and training and providing their requirements.

#### The strategic objective related to the program:

To develop training processes in different fields

#### Directorates associated with the program:

Financial and Administrative Affairs Directorate, Projects and Studies Directorate, Internal Control Unit.

#### Services provided by the program:

- Finance training requirements necessary for vocational and technological training and education institutions including supplies, raw and educational materials and training staffs wages.
- Contribute in covering studies cost aiming at promoting vocational and technological education and training and Jordanian employement.

#### Staff working in the program:

This program is implemented through the Fund's staff

	Performance Measurement Indicators for Program										
	Performance Measurement Indicator		Value	Actual value	Target Value	Preliminary Self Evaluation	If Target Value		alue		
		Year		2017	2018	2018	2019	2020	2021		
1	Number of trainees	2014	9549	11930	48400	23446	14000	15000	16000		
2	Number of recruited to trained persons	2014	47%	52%	70%	50%	70%	75%	80%		
3	Volume of financing provided by the Fund annually ( in thousand JDs)	2014	8877	19344	25538	23118	22700	21800	21800		

	Appropriations Of Employment and Training Program as Per Activities and Projects. (In JDs)												
	Activities and Projects	Actual 2017	Estimated 2018	Re-estimated 2018	Estimated 2019	2020	icative 2021						
Current I	Expenditures	0	0	0	0	0	0						
Capital E	xpenditures	0	0	0	32,000,000	30,600,000	30,600,000						
002	Support to the National Company for Employment and Training projects	0	0	0	3,500,000	3,700,000	3,700,000						
007	Support to the vocational training process	0	0	0	2,200,000	1,500,000	1,500,000						
800	Regulating vocational work and employment	0	0	0	1,000,000	800,000	800,000						
009	Employment and training in various sectors	0	0	0	2,200,000	2,500,000	2,500,000						
010	National Employment Strategy projects	0	0	0	6,100,000	6,100,000	6,100,000						
012	National Employment Program	0	0	0	7,000,000	6,000,000	6,000,000						
013	The program for finding productive and decent job opportunities	0	0	0	10,000,000	10,000,000	10,000,000						
	Program / Treasury	0	0	0	32,000,000	30,600,000	30,600,000						
	Total Program	0	0	0	32,000,000	30,600,000	30,600,000						

# Budget Chapter 2903 - Employment, Technical and Vocational Education and Training (E-TVET) Fund Distributed According to the Program

#### 6563 Vocational and Technical Education Program

#### Objective of the program:

This prograsm aims at supporting educational and employment activities for unemployed persons through giving them training diploma in different fields.

#### The strategic objective related to the program:

To develop training processes in different fields.

#### **Directorates associated with the program:**

Financial and Administrative Affairs Directorate, Projects and Studies Directorate, Internal Control Unit.

#### Services provided by the program:

- Cover the fees of those trainees unable to pay in training, vocational and technological institutions.
- Develop training programs and re-training in the public and private institutions and corporations in vocational and technological fields.

#### Staff working in the program:

This program is implemented through the Fund's staff

	Performance Measurement Indicators for Program											
	Performance Measurement Indicator	Base	Value	Actual value	Target Value	Preliminary Self Evaluation		Target Va	alue			
		Year		2017	2018	2018	2019	2020	2021			
1	Number of implemented projects with the private sector	2014	20	20	32	29	20	20	20			

Appropriations Of Vocational and Technical Education Program as Per Activities and Projects. (In											
Actual Estimated Re-estimated Estimated Indicative  Activities and Projects 2017 2018 2018 2019 2020 2020											
Current E	xpenditures	0	0	0	0	0	0				
Capital Ex	xpenditures	0	0	0	700,000	1,200,000	1,200,000				
001	Supporting education	0	0	0	700,000	1,200,000	1,200,000				
	Program / Treasury	0	0	0	700,000	1,200,000	1,200,000				
	Total Program 0 0 0 700 000 1 200 000 1 200 000										

Curre	Current Activities Appropriations According to Program												
			Actual	Estimated	Re-estimated	Estimated	Indicative	Indicative					
Prog.		Activites	2017	2018	2018	2019	2020	2021					
6561	601	Administrative and support services	0	0	0	443000	448000	453000					
		Total of Program	0	0	0	443000	448000	453000					
		Total	0	0	0	443000	448000	453000					

Oupit		jects Appropriations According to Prog		1	I=			
			Actual	Estimated	Re-estimated	Estimated	Indicative	Indicative
Prog.		Projects	2017	2018	2018	2019	2020	2021
6562	002	Support to the National Company for Employment and Training projects	0	0	0	3500000	3700000	3700000
	007	Support to the vocational training process	0	0	0	2200000	1500000	1500000
	800	Regulating vocational work and employment	0	0	0	1000000	800000	800000
	009	Employment and training in various sectors	0	0	0	2200000	2500000	2500000
	010	National Employment Strategy projects	0	0	0	6100000	6100000	6100000
	012	National Employment Program	0	0	0	7000000	6000000	6000000
•	013	The program for finding productive and decent job opportunities	0	0	0	10000000	10000000	10000000
		Total of Program	0	0	0	32000000	30600000	30600000
6563	001	Supporting education	0	0	0	700000	1200000	1200000
İ		Total of Program	0	0	0	700000	1200000	1200000
		Total	0	0	0	32700000	31800000	31800000

## Overall Summary of Current Expenditures for the Years 2017 - 2021

Group	Item	Description	Actual	Estimated				Indicative
21		Companyations of Employees	2017	2018	2018	2019	2020	2021
		Compensations of Employees						
2111		Salaries, Wages and Allowances						
	101	· ·	0	-	0	15500	15500	15300
	102	• •	0	-	0	27500	27500	27700
	103		0	-	0	17500	18000	18400
	105		0	*	0	48500	48500	50000
	106		0	-	0	4500	5000	5600
	111	Additional Allowance	0	-	0	40000	41000	42000
	112	Other Allowances	0	0	0	35000	36000	36000
	113	Transportation Allowance	0	0	0	10500	11000	11000
	114	Transport Allowance	0	0	0	2500	3000	3000
	116	Employees' Bonuses	0	0	0	50000	50000	50000
	120	Contract Employees	0	0	0	51500	51500	52000
		Total	0	0	0	303000	307000	311000
2121		Social Security Contributions						
	301	Social Security	0	0	0	30000	31000	32000
		Total	0	0	0	30000	31000	32000
22		Use of Goods and Services						
2211		Use of Goods and Services						
	201	Rents	0	0	0	10000	10000	10000
	202	Telecommunications Services	0		0	3500	3500	3500
	203	Water	0		0	1500	1500	1500
	204	Electricity	0		0	30000	30000	30000
	205	•	0		0	3500	3500	3500
	206	Maintenance of Machines, furniture and	0		0	3500	3500	3500
		accessories						
	207	Maintenance of vehicles, equipment and accessories	0	0	0	2500	2500	2500
	208		0	0	0	1500	1500	1500
		accessories Stationery, Publications and Office Supplies	0	0	0	4000	4000	4000
	209	•••	0		0	1000	1000	1000
	211	cleaning contracts	U	U	U	1000	1000	1000
	212	Insurance	0	0	0	2000	2000	2000
	213	Official Travel Missions	0	0	0	2000	2000	2000
	214	Goods and services expenses	0	0	0	15000	15000	15000
		Total	0	0	0	80000	80000	80000
28		Other Expenditures						
2821		Other Current Expenditures						
	302	Contributions	0	0	0	2000	2000	2000
	303	Scientific scholarships and training courses	1		0	3000	3000	3000
	305	Non-Employees' Bonuses	0		0	25000	25000	25000
		Total	0		0	30000	30000	30000
		Total		_		55000	55000	55000

### **Current Expenditures According to Program and Activities for the Years 2017 - 2021**

Progra	am :		Administration and Suppor						-
Activi	ty :	60	1 - Administrative and supp	ort service	s				
Group	Item		Description	Actual 2017	Estimated 2018	Re-estimated 2018	Estimated 2019	Indicative 2020	Indicativ 2021
21		-	nsations of Employees						
2111			Wages and Allowances						
	101			0	0	0	15500	15500	15300
	102			0				27500	27700
	103	•		0		0	17500	18000	18400
	105		Cost of Living Allowance ost of Living Allowance	0				48500	50000
	106 111	•	al Allowance	0		0	4500 40000	5000 41000	5600 42000
	112		owances	0		-		36000	36000
	113		rtation Allowance	0		0		11000	11000
	114			0		-		3000	3000
	116		es' Bonuses	0		0	50000	50000	50000
	120	Contract	Employees	0	0	0	51500	51500	52000
			Total	0	0	0	303000	307000	311000
2121		Social S	ecurity Contributions						
	301	Social So	ecurity	0	0	0	30000	31000	32000
			Total	0	0	0	30000	31000	32000
22		Use of	Goods and Services						
2211			loods and Services						
	201	Rents		0	0	0	10000	10000	10000
	202			0				3500	3500
	203	Water		0		0	1500	1500	1500
	204	Electricit	у	0	0	0	30000	30000	30000
	205	Fuels		0	0	0	3500	3500	3500
				0	0	0	1500	1500	1500
				0	-	0	1500	1500	1500
				0			500	500	500
	206		•	0	0	0	3500	3500	3500
	207	accessori Maintena accessori	nnce of vehicles, equipment and	0	0	0	2500	2500	2500
	208	Repair a	nd maintenance of buildings and es	0		0	1500	1500	1500
			ry, Publications and Office Supplies			0		4000	4000
		cleaning of Insurance	contracts	0		0	1000 2000	1000 2000	1000 2000
	213		ravel Missions	0				2000	2000
	214		nd services expenses	0		0	15000	15000	15000
		001 Eve	nts and hospitality	0	0	0	1800	1800	1800
			vertisements and subscriptions	0	0	0	1000	1000	1000
		013 Ser	vices, security and guarding contracts	0	0	0	6200	6200	6200
				0		-		2500	2500
			es and fees	0			2000	2000	2000
		121 Adı	ninistrative expenses	0	0	0	1500	1500	1500
			Total	0	0	0	80000	80000	80000
28		Other E	xpenditures						
2821		Other Cu	irrent Expenditures						
	302	Contribu	tions	0	0	0	2000	2000	2000
		028 End	of Service Compensation	0		-		2000	2000
	303	Scientific	scholarships and training courses	0	0	0	3000	3000	3000
	305	Non-Emp	oloyees' Bonuses	0	0	0	25000	25000	25000
			Total	0	0	0	30000	30000	30000
			Total of Activity	0	0		443000	448000	453000
			Total of Program	U	0	0	443000	448000	453000
			Total of Chapter	0	0	0	443000	448000	453000

## Overall Summary of Capital Expenditures for the Years 2017 - 2021

napte	er:	2903 Employment, Technica						
Group	Item	Description	Actual 2017	Estimated 2018	Re-estimated 2018	Estimated 2019	Indicative 2020	Indicative 2021
		Expenditures						
22		Use of Goods and Services						
2211		Use of Goods and Services						
	510	Buildings and facilities repair and maintenance	0	0	0	180000	480000	480000
	512	Operating and Sustaining Expenditures	0	0	0	26119500	24480000	24480000
		Total	0	þ	0	26299500	24960000	24960000
25		Subsidies						
2511		Subsidies to Public Corporations						
	520	Subsidies to non-financial public corporations/capital	0	0	0	1020000	1000000	1000000
		Total	0	þ	0	1020000	1000000	1000000
28		Other Expenditures						
2822		Other Capital Expenditures						
	504	Studies, Research and Consultations	0	0	0	100500	60000	60000
		Total	0	0	0	100500	60000	60000
		Fixed Assets						
31		Non-financial Assets						
3111		Buildings and Constructions						
	508	Works and Constructions	0	0	0	4000000	4200000	4200000
		Total	0	0	0	4000000	4200000	4200000
3112		Devices, Machinery and Equipment						
	505	Equipment, Machines and Devices	0	0	0	1280000	1580000	1580000
		Total	0	0	0	1280000	1580000	1580000
		Total of Chapter	0	0	0	32700000	31800000	31800000

Pro	gran	6562 Employment and Training						· · ·	-
Pr	oject	002 Support to the National Company f	for E	Employme	ent and Train	ing projects			
Fund	Sourc	ce102001 Capital (Treasury)							
Group	item	Description	1	Actual 2017	Estimated 2018	Re-estimated 2018	Estimated 2019	Indicative 2020	Indicative 2021
22		Use of Goods and Services							
2211		Use of Goods and Services							
	512	Operating and Sustaining Expenditures							
	800	Qualifying and training expenses	0		0	0	2500000	2700000	2700000
		Total of Item	0		0	0	2500000	2700000	2700000
25		Subsidies							
2511		Subsidies to Public Corporations							
	520	Subsidies to non-financial public corporations/capital							
	036	National Company for Employment and Training (NET)			0	0		900000	900000
		Total of Item	0		0	0	900000	900000	900000
31		Non-financial Assets							
3112		Devices, Machinery and Equipment							
	505	Equipment, Machines and Devices							
	004	Educational devices and equipment	0		0	0	100000	100000	100000
		Total of Item	0		0	0	100000	100000	100000
		Total of Project / Treasury	0		0	0	3500000	3700000	3700000
Pr	oject	007 Support to the vocational training	prod	cess					
	•	ce102001 Capital (Treasury)							
Group	item	Description		Actual 2017	Estimated 2018	Re-estimated 2018	Estimated 2019	Indicative 2020	Indicative 2021
22		Use of Goods and Services							
2211		Use of Goods and Services							
	512	Operating and Sustaining Expenditures							
	800	Qualifying and training expenses	0		0	0	1000000	600000	600000
	009	Fees	0		0	0	120000	120000	120000
	035	Technical and administrative support	0		0	0	1000000	700000	700000
		Total of Item	0		0	0	2120000	1420000	1420000
31		Non-financial Assets							
3112		Devices, Machinery and Equipment							
	505	Equipment, Machines and Devices							
	004	Educational devices and equipment	0		0	0	80000	80000	80000
		Total of Item	0		0	0	80000	80000	80000
		Total of Project / Treasury	0		0	0	2200000	1500000	1500000

				ployment, Technical and	d V	ocation:	al Education	on and Tra	lining (E-I	VET) Fun	d (In JDs
Pro	gram	6562	Em	ployment and Training							
Pr	oject	008	Regu	lating vocational work and en	npl	loyment					
Fund 3	Sourc	e10200	)1	Capital (Treasury)							
Group	item			Description		Actual 2017	Estimated 2018	Re-estimated 2018	Estimated 2019	Indicative 2020	Indicative 2021
22		Use of G	Goods	and Services							
2211				and Services							
	512	Operatii	ng and	Sustaining Expenditures							
	006	Devices	, tools	and equipment maintenance	0		0	0	3000	3000	3000
	007	Vehicles	s and	equipment maintenance	0		0	0	21000	12000	12000
	012	Subscri	ptions	, insurances	0		0	0	27500	15000	15000
	015	Operatii	ng sys	tems and software	0		0	0	24000	26000	26000
	017	Promoti	ion, ac	vertising and awareness	0		0	0	4000	4000	4000
	035	Technic	al and	administrative support	0		0	0	700000	580000	580000
		•		Total of Item	0		0	0	779500	640000	640000
25		Subsidie	es								
2511				ublic Corporations							
	520	capital		non-financial public corporations/							
	035	Nationa Develop		er for Human Resources	0		0	0	120000	100000	100000
				Total of Item	0		0	0	120000	100000	100000
28		Other Ex	xpend	litures							
2822		Other Ca	apital	Expenditures	T						
	504	Studies	, Rese	arch and Consultations							
	009	Statistic	al sur	veys studies	0		0	0	100500	60000	60000
				Total of Item	0		0	0	100500	60000	60000
				Total of Project / Treasury	0		0	0	1000000	800000	800000
Pr	oject	009	Emp	loyment and training in variou	ıs s	sectors	_	'	1	<u> </u>	<b>'</b>
Fund 9	Sourc	e10200	)1	Capital (Treasury)							
Group	item			Description		Actual 2017	Estimated 2018	Re-estimated 2018	Estimated 2019	Indicative 2020	Indicative 2021
22		Use of G	Goods	and Services	T						
2211		Use of G	oods	and Services	T						
	510	Building	gs and	facilities repair and maintenance							
	800	Building	gs and	facilities maintenance	0		0	0	100000	400000	400000
				Total of Item	0		0	0	100000	400000	400000
	512	Operation	ng and	Sustaining Expenditures							
	800	Qualifyi	ng an	d training expenses	0		0	0	1000000	1000000	1000000
	035	Technic	al and	administrative support	0		0	0	1000000	1000000	1000000
				Total of Item	0		0	0	2000000	2000000	2000000
31		Non-fina	ancial	Assets							
3112		Devices,	Mach	ninery and Equipment							
	505	Equipm	ent, M	achines and Devices							
	004	Education	onal d	evices and equipment	0		0	0	100000	100000	100000
				Total of Item	0		0	0	100000	100000	100000
				Total of Project / Treasury	0		0	0	2200000	2500000	2500000

	<u> </u>	6562 Employment and Training	a Vocation	iai Laucati	on and the	annig (E-i	VEI) I dii	u (111003
Pr	oject	010 National Employment Strategy pro	ojects					
		e102001 Capital (Treasury)						
Group	item	Description	Actual 2017	Estimated 2018	Re-estimated	Estimated 2019	Indicative 2020	Indicative 2021
22		Use of Goods and Services						
2211		Use of Goods and Services						
	510	Buildings and facilities repair and maintenance						
	009	Buildings repair and renovation	0	0	0	80000	80000	80000
		Total of Item	0	0	0	80000	80000	80000
	512	Operating and Sustaining Expenditures						
	800	Qualifying and training expenses	0	0	0	1850000	1900000	1900000
	011	Capacity building expenses	0	0	0	35000	20000	20000
	035	Technical and administrative support	0	0	0	135000	100000	100000
		Total of Item	0	0	0	2020000	2020000	2020000
31		Non-financial Assets						
3111		Buildings and Constructions						
	508	Works and Constructions						
	013	Buildings construction	0	0	0	4000000	4000000	4000000
		Total of Item	0	0	0	4000000	4000000	4000000
		Total of Project / Treasury	0	0	D	6100000	6100000	6100000
D.	roio of							
	oject							
runa	Sourc	1 ( ),			Do cotimotod	U <b>= 41 4 1</b>		
Group	item	Description	Actual 2017	Estimated 2018	2018	Estimated 2019	Indicative 2020	Indicative 2021
22		Use of Goods and Services						
2211		Use of Goods and Services						
	512	Operating and Sustaining Expenditures						
	800	Qualifying and training expenses	0	0	0	2000000	4200000	4200000
	035	Technical and administrative support	0	0	0	5000000	1300000	1300000
		Total of Item	0	0	0	7000000	5500000	5500000
31		Non-financial Assets						
3111		Buildings and Constructions						
	508	Works and Constructions						
	013	Buildings construction	0	0	0	0	200000	200000
		Total of Item	0	0	0	0	200000	200000
3112		Devices, Machinery and Equipment						
	505	Equipment, Machines and Devices						
	004	Educational devices and equipment	0	0	0	0	300000	300000
		Total of Item	0	0	0	0	300000	300000
		Total of Project / Treasury	0	0	0	7000000	6000000	6000000

Pro	gran	6562 Employment and Training						
Pr	ojec	013 The program for finding productive	and decent	job opportu	nities			
Fund	Sourc	ce102001 Capital (Treasury)						
Group	item	Description	Actual 2017	Estimated 2018	Re-estimated 2018	Estimated 2019	Indicative 2020	Indicative 2021
22		Use of Goods and Services						
2211		Use of Goods and Services						
	512	Operating and Sustaining Expenditures						
	800	Qualifying and training expenses	0	0	0	6000000	6000000	6000000
	035	Technical and administrative support	0	0	0	3000000	3000000	3000000
		Total of Item	0	0	0	9000000	9000000	9000000
31		Non-financial Assets						
3112		Devices, Machinery and Equipment						
	505	Equipment, Machines and Devices						
	004	Educational devices and equipment	0	0	0	1000000	1000000	1000000
		Total of Item	0	0	0	1000000	1000000	1000000
		Total of Project / Treasury	0	0	0	10000000	10000000	10000000
		Total of Program	0	0	0	32000000	30600000	30600000

Pro	gram	6563 Vocational and Technical E	ducation					
Pr	oject	001 Supporting education						
Fund 9	Sourc	e102001 Capital (Treasury)						
Group	item	Description	Actual 2017	Estimated 2018	Re-estimated 2018	Estimated 2019	Indicative 2020	Indicative 2021
22		Use of Goods and Services						
2211		Use of Goods and Services						
	512	Operating and Sustaining Expenditures						
	800	Qualifying and training expenses	0	0	0	300000	300000	300000
	087	Educational support	0	0	0	400000	900000	900000
		Total of Item	0	0	0	700000	1200000	1200000
		Total of Project / Treasury	0	0	0	700000	1200000	1200000
		Total of Program	0	0	0	700000	1200000	1200000
		Total of Chapter	0	0	0	32700000	31800000	31800000