Chapter: 2401 Ministry of Environment

Creation: The Ministry of Environment was established on 17/01/2003 under Temporary Environment

Protection Law No. (1) for 2003.

Vision: A distinguished ministry in protecting the environment's elements and sustaining them for a better

life.

Mission: Conserving the environment and its ecosystems through developing legal, strategic and policy

frameworks in addition to spreading environmental culture, enhancing environmental monitoring,

law enforcement and transition to a green economy within a participatory approach and a supporting institutional structure to contribute to achieving sustainable development".

Legal Framework: Environment Protection Law No. (6) for the year 2017

Tasks of the Ministry / Department:

Set out the public policy for protecting environment, prepare and develop the necessary plans, programs and projects and follow up their execution.

- Cooperation and coordination with donors and competent authorities involved in environment affairs locally and internationally.
- Coordinate the national efforts aiming to predict the process of climate change, identify the sectors covered by its impact and an emissions inventory and mitigation of greenhouse gas.
- Protect biodiversity, identify locations and areas requiring specific environmental protection, special zones and ecologically sensitive areas, observe and oversight them.
- _ Follow up the provisions execution of any environmental agreement which the Kingdom is a party.
- _ Issuance of the environmental licenses for activities with high impact of environmental dangerous.
- Supervising projects, following up the progress of their work, verifying the validation of their execution environmentally, including approval of environmental studies and projects submitted to donors.
- Set up the foundations of hazardous materials classification on environment, as well as collect, save, transfer, destroy, disposal, handling or dealing with them by any means.
- Develop the environmental map for reference when exercise any activity that has an impact on the environment which is an obligatory reference to public official institutions and public institutions concerned with planning.
- Observe the environment elements, measuring their components through the scientific centers and laboratories that adopted for this purpose according to the international guidelines and specifications, establish and operate environmental monitoring networks.
- Conduct environmental researches and studies and issue publications relevant to the environment.
- Formation of one or more environmental committee provided that its/their tasks, way of meetings and decision making should be determined by in its/ their decision of formation
- Propose draft laws, bylaws and issue the necessary environmental instructions.
- Prepare the plans of emergencies management and environmental disasters caused by nature or human.
- Collect, classify and save the environmental information, establish an information system, establish and manage a national environmental database and foundations as well as identify the bases of documentation, circulation, use and provided to those concerned.

Ministry/Department Contribution to the Achievement of the National Objectives:

- _ Protect and sustain the environment elements.
- _ Improving the level of services provided to the citizens and justice in the distribution.

Major Issues and Challenges which face the Ministry / Department:

- Weak of inspection operations, environmental monitoring and law enforcement.
- _ Increase rates of desertification, deteriorate ecosystems, increase of desertification as a result of urban expansion at the expense of agricultural lands and the attack on forest lands and reserves.
- Increase pollution percentages due to incremental growth in the transportation, energy and industrial sectors and non-compliance with environmental conditions.
- _ Absence of water resources management systems.

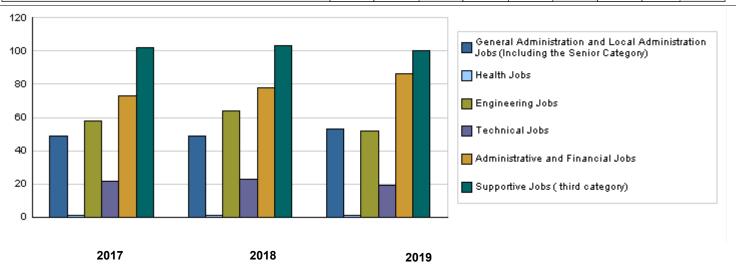
Major Issues and Challenges which face the Ministry / Department:

- _ Lack of environmental awareness and culture of local communities and economic sectors.
- _ The negative consequences of Syrian asylum.

CHAPTER: 2401 Ministry of Environment

Strate	Strategic Objectives and Performance Indicators of the Ministry / Department											
Otroto via Obia ethor			Base	Value	Actual Value	Target Value	Preliminary Self Evaluation	Та	arget Valu	e		
Strategic Objective		Performance Indicator	year	Value	2017	2018	2018	2019	2020	2021		
1 - To develop the institutional capacities and rooting the culture of excellence	1	Degree of service recipients' satisfaction	2016	%90	%95	%95	%95	%95	%95	%97		
2 - To prevent and reduce the negative impacts on	1	Percentage of citizens in whose areas air pollutants are controlled	2016	%70	%75	%75	%75	%75	%85	%85		
the environment resulted by pollution and climate	2	Number of pieces of legislation issued under the environment law	2016	33	35	38	37	38	39	40		
change.	3	Number of completed projects transactions	2016	1650	1700	1400	1800	1900	1900	1900		
3 - To raise public awareness and behaviour modification in the field of the environment protection.	1	Number of implemented awareness programs	2016	8	8	8	8	9	10	10		
4 - To protect and conserve the environmental and bio systems.	1	Number of established reserves	2016	11	11	14	11	12	12	13		

Number of Staff of the Ministry / Department												
Group	Job	2017			2018			Preliminary 2019				
		Male	Female	Total	Male	Female	Total	Male	Female	Total		
General Administration and Local Administration Jobs (Including the Senior Category)	Supervisory and leadership jobs	42	7	49	42	7	49	45	8	53		
Health Jobs	Physician	1	0	1	1	0	1	1	0	1		
Engineering Jobs	Engineer	42	16	58	50	14	64	38	14	52		
Technical Jobs	Technical jobs	14	8	22	16	7	23	12	7	19		
Administrative and Financial Jobs	Administrative and financial jobs	53	20	73	51	27	78	64	22	86		
Supportive Jobs (third category)	Administrative assistance services	78	24	102	79	24	103	75	25	100		
	Total	230	75	305	239	79	318	235	76	311		
	Total Cost of Salaries	1311089	427529	1738618	1452789	480211	1933000	1642733	531267	2174000		



	Key Information of the Ministry / Department							
No.	Description							
1	Study the effect of pesticides on environment.							
2	Increase the effectiveness of recycling solid wastes.							
3	Re-qualify phosphate hills.							
4	Draft bylaw to address urgent cases of hazardous materials and wastes							
5	Prepare a report on environment condition and environment indicators.							

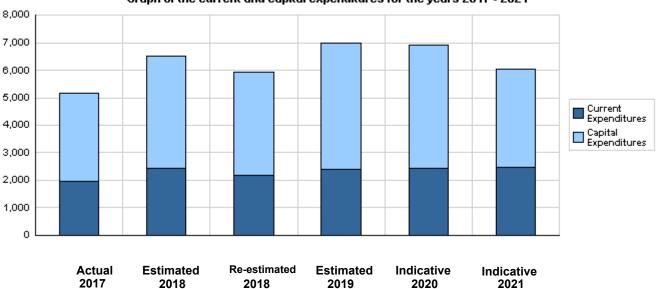
Overall Summary of Expenditures for Chapter 2401- Ministry of Environment for the Years 2017 - 2021

(In JDs)

		Actual	Estimated	Re-estimated	Estimated	Ind	icative
	Description	2017	2018	2018	2019	2020	2021
Group		Current E	Expenditures			-	
2111	Salaries, Wages and Allowances	1,574,983	1,981,000	1,738,000	1,944,000	1,978,000	2,007,000
2121	Social Security Contributions	163,635	195,000	195,000	230,000	235,000	240,000
2211	Use of Goods and Services	182,044	210,000	193,000	190,000	190,000	190,000
2821	Other Current Expenditures	33,417	44,000	38,000	35,000	35,000	35,000
	Total current expenditures	1,954,079	2,430,000	2,164,000	2,399,000	2,438,000	2,472,000
		Capital E	xpenditures				
2211	Use of Goods and Services	1,271,722	1,513,000	1,463,000	1,559,000	1,439,000	1,439,000
2511	Subsidies to Public Corporations	63,000	63,000	63,000	63,000	63,000	63,000
2822	Other Capital Expenditures	801,928	1,400,000	1,400,000	1,095,000	1,250,000	650,000
3111	Buildings and Constructions	1,016,093	1,020,000	770,000	575,000	1,605,000	1,400,000
3112	Devices, Machinery and Equipment	56,644	12,000	12,000	1,286,000	98,000	11,000
3122	Inventories	0	60,000	60,000	15,000	0	0
	Total capital expenditures	3,209,387	4,068,000	3,768,000	4,593,000	4,455,000	3,563,000
	Treasury	3,209,387	4,068,000	3,768,000	4,593,000	4,455,000	3,563,000
	Total current and capital expenditures	5,163,466	6,498,000	5,932,000	6,992,000	6,893,000	6,035,000

(Thousands of JDs)

Graph of the current and capital expenditures for the years 2017 - 2021

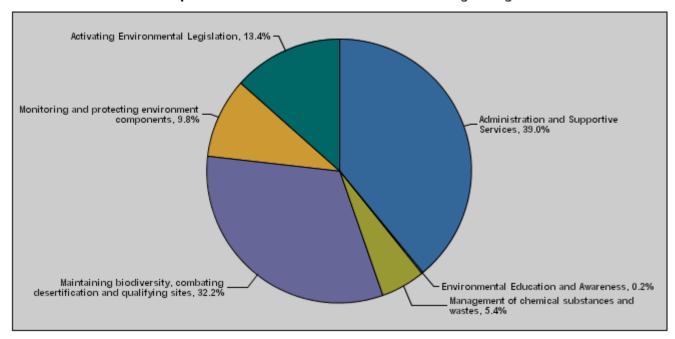


Budget of Chapter 2401 - Ministry of Environment For the Year 2019 Distributed According to Program

(In JDs)

Prog.	Description	Current Expenditures	Capital Expenditures	Total Expenditures
4301	Administration and Supportive Services	2,399,000	330,000	2,729,000
4305	Environmental Education and Awareness	0	15,000	15,000
4310	Management of chemical substances and wastes	0	375,000	375,000
4315	Maintaining biodiversity, combating desertification and qualifying	0	2,250,000	2,250,000
4320	Monitoring and protecting environment components	0	683,000	683,000
4325	Activating Environmental Legislation	0	940,000	940,000
	Total	2,399,000	4,593,000	6,992,000

Total Expenditures for the Year 2019 Distributed According to Programs



Estimated Allocations for Females distributed according to Programs for the Years 2017 - 2021

Program	2017	2018	2019	2020	2021
4301 Administration and Supportive Services 4	178749	536672	585356	597310	608112
Total 4	178749	536672	585356	597310	608112

4301 Administration and Supportive Services Program

Objective of the program:

Enhance and develop capacities of the Ministry and provide the necessary financial and administrative services to the remaining programs.

The strategic objective related to the program :

To develp the institutional capacities and rooting the culture of excellence.

Directorates associated with the program:

- Financial Affairs Directorate
- Administrative Affairs Directorate
- Tenders and Procurement Directorate
- Warehouses Directorate

Services provided by the program :

- Improve the capacities of the Ministry of Environment in the institutional, administrative and technical aspects and expand the efficiency and scope of the Ministry's work through governorates directorates as this objective included enhancement of the institutional performance in the Ministry by two programs:
- Development of institutional and individual performance in the Ministry's center.
- Enhancement of the performance of the environment directorates in governorates.

Staff working in the program:

The program is implemented through a functional staff in 2018 estimated with (268) staff, including (189) males and (79) females .

Performance Measurement Indicators for Program											
Performance Measurement Indicator	Ва	ise Value	Actual value	Target Value	Preliminary Sel Evaluation	f	Target Va	llue			
	Ye	ar	2017	2018	2018	2019	2020	2021			
1 Degree of service recipients' satisfaction.	20	16 %90	%95	%95	%95	%95	%95	%97			
Appropriations Of Administr	ration and Suppor	rtive Service	s Program	as Per Ad	ctivities and	Projects.		(In JDs)			
	Actual	Estimated	Re-estim	nated Es	stimated		Indicative	9			

			Estimated	Re-estimated	Estimated	Indi	cative
Activities and Projects		2017	2018	2018	2019	2020	2021
Current I	Expenditures	1,954,079	2,430,000	2,164,000	2,399,000	2,438,000	2,472,000
601	Administrative and Support Services	1,954,079	2,430,000	2,164,000	2,399,000	2,438,000	2,472,000
Capital E	xpenditures	253,300	280,000	250,000	330,000	285,000	285,000
001	Environmental services	253,300	280,000	250,000	330,000	285,000	285,000
	Program / Treasury	253,300	280,000	250,000	330,000	285,000	285,000
	Total Program	2,207,379	2,710,000	2,414,000	2,729,000	2,723,000	2,757,000

4305 Environmental Education and Awareness Program

Objective of the program:

The environmental awareness directed to the targeted social categories and raise the environment awareness and education.

The strategic objective related to the program :

To raise public awareness and behaviour modification in the field of the environment protection.

<u>Directorates associated with the program:</u>

- Communication Directorate
- Media Office
- Technical Directorates

Services provided by the program :

- 1- Develop an integrated program for environmental awareness directed to the various social categories through all printed and audio means.
- 2- Integrate environmental concepts in school curricula in coordination with the Ministry of Education.
- 3- Coordinate with partners from civil society and private sector organizations to achieve the Ministry's objectives.

Staff working in the program:

The program is implemented through a functional staff in 2018 estimated with (8) staff, including (8) males and (0) females.

Performance M	easur	ement Ir	ndicators	for Progr	am			
Performance Measurement Indicator	Base	Value	Actual value	Target Value	Preliminary Self Evaluation		Γarget Va	alue
	Year		2017	2018	2018	2019	2020	2021
1 Number of implemented awareness programs	2016	8	8	8	8	9	10	10

Appropriations Of Environmental Education and Awareness Program as Per Activities and Projects. (In											
		Actual	Estimated	Re-estimated	Estimated	Indic	cative				
	Activities and Projects	2017	2018	2018	2019	2020	2021				
Current E	xpenditures	0	0	0	0	0	0				
Capital E	xpenditures	18,032	10,000	10,000	15,000	0	0				
001	Environmental Awareness Project	18,032	10,000	10,000	15,000	0	0				
	Program / Treasury	18,032	10,000	10,000	15,000	0	0				
	Total Program	18,032	10,000	10,000	15,000	0	0				

4310 Management of chemical substances and wastes Program

Objective of the program:

Set up the policies related to hazardous materials management, protection of the environment components and disposal of hazardous and solid wastes.

The strategic objective related to the program:

Prevent and reduce the negative impacts on the environment resulted by pollution and climate change.

Directorates associated with the program:

- 1- Chemical Materials and Wastes Department
- 2- Environment Directorates in the governorates
- 3- Ministry's Directorates (Inspection, Monitoring and Assessment).

Services provided by the program:

- 1- Achieve hazardous wastes treatment center project/ Swaqa in cooperation with the private sector(BOT).
- 2- Collect, store and transport hazardous wastes generated in the public sectors in an environmentally safe manner.
- 3- Improve solid wastes management and maximize benefit through reusing and separation and others.
- 4- Activate legislation related to hazardous wastes and materials management including international agreements.
- 5- Build an integrated information system on hazardous materials and wastes management in terms of quantities, types and sources.

Staff working in the program:

The program is implemented through a functional staff in 2018 estimated with (15) staff, including (15) males and (0) females.

	Performance Measurement Indicators for Program											
	Performance Measurement Indicator		Value	Actual value	Target Value	Preliminary Self Evaluation	•	Target Va	lue			
		Year		2017	2018	2018	2019	2020	2021			
1	Percentage of total industrial wastes which are collected and transported for treatment in an environmentally safe manner		%35	%35	%40	%35	%40	%40	%45			
2	Percentage of total medical wastes which are collected and transported for treatment in an environmentally safe manner	2016	%60	%60	%65	%60	%60	%65	%70			

	Appropriations Of Management	of chemical s	ubstances and v	vastes Program	as Per Activiti	es and Projec	ts. (In JDs
	Activities and Projects	Actual 2017	Estimated 2018	Re-estimated 2018	Estimated 2019	2020	dicative 2021
_							
Current	Expenditures	0	0	0	0	0	0
Capital I	Expenditures	1,271,989	620,000	600,000	375,000	255,000	255,000
002	Chemical Materials Management	36,610	40,000	40,000	40,000	40,000	40,000
003	Studying the impact of pesticides on the environment	49,785	40,000	40,000	70,000	40,000	40,000
004	Developing Waste Dumping/Akaider Project	' '	100,000	100,000	0	0	0
005	Central Station for Treating Industrial Wastewater	8,925	0	0	0	0	0
006	Increasing the efficiency of recycling solid wastes	9,550	0	0	0	0	0
007	Dealing with emergency cases of hazardous materials and wastes system project	9,975	5,000	5,000	0	0	0
009	Hazardous Wastes Treatment Center Project/ Swaqa	150,019	175,000	155,000	235,000	175,000	175,000
011	Developing the collection and management system of PCs and electrical and electronic wastes	7,125	0	0	0	0	0
701	Solid waste sorting / Irbid governorate	0	130,000	130,000	15,000	0	0
702	Establishing school nurseries / Irbid governorate	0	60,000	60,000	15,000	0	0
703	Maintaining and developing the evaporative unit in Al-Hamra waste dump for treatment of Al-Zibar water Balqa' governorate	0	70,000	70,000	0	0	0
	Program / Treasury	1,271,989	620,000	600,000	375,000	255,000	255,000
	Total Program	1,271,989	620,000	600,000	375,000	255,000	255,000

4315 Maintaining biodiversity, combating desertification and qualifying sites Program

Objective of the program:

Achieve the sustainable development through developing programs and plans to rehabilitate the deteriorating environmental locations and systems.

The strategic objective related to the program :

Prevent and reduce the negative impacts on the environment resulted by pollution and climate change.

Directorates associated with the program:

- 1- Environment Directorates in the governorates
- 2- Environmental Inspection and Control Directorate
- 3- Policies Directorate

Services provided by the program:

- 1- Develop plans and programs to rehabilitate the deteriorating environment sites.
- 2- Make national scheme for lands uses/ Ajloun
- 3- Document local knowledge on combating desertification.
- 4- Complete the national network of reserves areas.
- 5- Establish a database for biological diversity, reserves, and natural legacy site.
- 6- Conduct economic and social surveys in areas vulnerable to draught.
- 7-Rehabilitate Zarqa stream.
- 8-Establish a forest for the Ministry of Environment.

Staff working in the program:

The program is implemented through a functional staff in 2018 estimated with (12) staff, including (12) males and (0) females.

	Performance Measurement Indicators for Program											
	Performance Measurement Indicator		Base Year		Target Value	Preliminary Self Evaluation	•	Target Value				
				2017	2018	2018	2019	2020	2021			
1	Number of established reserves	2016	11	11	14	11	12	12	13			
2	Number of qualified sites environmentally	2016	5	3	5	3	4	4	4			
3	Percentage of ecosystems representation in nature reserves networks	2016	%6.7	%6.7	%6.8	%6.7	%6.8	%6.9	%6.9			

Appropriations Of Maintaining biodiversity, combating desertification and gualifying sites Program as Per Activities and P₁ (In JDs)

		Actual	Estimated	Re-estimated	Estimated	In	dicative
	Activities and Projects	2017	2018	2018	2019	2020	2021
Current	Expenditures	0	0	0	0	0	0
Capital E	Expenditures	10,500	1,525,000	1,275,000	2,250,000	2,292,000	1,400,000
005	Completing the National Net for Protected Areas	7,000	5,000	5,000	0	0	0
012	Integrated Administration for rehabilitation of deteriorated environmentally areas	3,500	5,000	5,000	0	0	0
013	Irrigation pumps working with solar energy	0	600,000	600,000	400,000	600,000	0
701	Rehabilitating (30%) of the land areas that were exposed to fire in Dibbin Reserve / Jerash governorate	0	30,000	30,000	30,000	30,000	0
702	Rehabilitating lbbin forest and establishing an environmental park / Ajloun governorate	0	160,000	160,000	300,000	140,000	0
703	Executing the first phase of the second package of the environmenta park project in Russayfah district / Zarga governorate	0	550,000	300,000	0	550,000	500,000
704	Rehabilitating Zarqa River in a number of locations / Zarqa governorate	0	0	0	0	0	250,000
705	Rehabilitating the Environment Directorate building / Zarqa governorate	0	25,000	25,000	0	0	0
706	Establishing an environmental park / Karak governorate		150,000	150,000	50,000	50,000	50,000
709	Establishing environmental forest in Sbeahi area / Balqa' governorate	0	0	0	10,000	150,000	150,000
710	Environment street starting from Umm Al N'aj intersection towards Ein AL Azrag / Balga' governorate	0	0	0	35,000	135,000	0
712	Irrigation pumps working in solar energy in Azraq/ Zarqa' governorate	0	0	0	775,000	0	0
713		0	0	0	500,000	87,000	0

4315	Maintaining biodiversity, cor	mbating dese	rtification and	l qualifying si	tes Program							
Appropri	Appropriations Of Maintaining biodiversity, combating desertification and qualifying sites Program as Per Activities and Pi (In JDs)											
		Actual	Estimated	Re-estimated	Estimated	Indic	cative					
	Activities and Projects	2017	2018	2018	2019	2020	2021					
Capital E	xpenditures	10,500	1,525,000	1,275,000	2,250,000	2,292,000	1,400,000					
714	Establish environmental gardents in Al-Karak governorate	0	0	0	50,000	250,000	350,000					
715	Tafila environmental park in Abel area in Tafila governorate	0	0	0	100,000	300,000	100,000					
	Program / Treasury	10,500	1,525,000	1,275,000	2,250,000	2,292,000	1,400,000					
	Total Program	10,500	1,525,000	1,275,000	2,250,000	2,292,000	1,400,000					

4320 Monitoring and protecting environment components Program

Objective of the program:

Apply the laws, policies, control and inspection through enhancing the environmental monitoring and evaluation in the industrial areas and purification plants, study air quality and prepare a report on environment situation.

The strategic objective related to the program:

To protect and conserve the environmental and bio systems.

Directorates associated with the program:

- 1- Monitoring and Assessment Directorate
- 2- Inspection and Environment Control Directorate
- 3- Licenses and Guidance Directorate
- 4-Directorates in the governorates

Services provided by the program:

- 1- Study concentrations of pollutants in the air caused by factories in the industrial zones.
- 2- Study water quality in Jordan and purification stations of household and industrial wastewater, storm water, valleys and dams water.
- 3- Prepare reports on environment condition and environment indicators.
- 4-Establish an e-system to monitor the concentrations of air pollutants through establishing monitoring stations distributed at the main areas in the Kingdom.

Staff working in the program:

The program is implemented through a functional staff in 2018 estimated with (8) staff, including (8) males and (0) females.

	Performance Measurement Indicators for Program											
	Performance Measurement Indicator		Value	Actual value	Target Value	Preliminary Self Evaluation	f Target Val		alue			
		Year		2017	2018	2018	2019	2020	2021			
1	Percentage of citizens whose areas are monitored for air pollutants	2016	%70	%75	%75	%75	%75	%85	%85			
2	Number of projects funded by the Environment Protection Fund	2016	5	5	12	8	9	10	10			

(In JDs) Appropriations Of Monitoring and protecting environment components Program as Per Activities and Projects. Actual **Estimated** Re-estimated **Estimated** Indicative **Activities and Projects** 2017 2018 2018 2020 2021 2019 Current Expenditures n 0 0 0 0 n Capital Expenditures 717,793 703,000 703,000 683,000 693,000 693,000 Project of Studying Concentrations 233,793 255,000 255,000 235,000 245,000 245,000 of Pollutants Resulting from Factories in the Air 003 Studying and Monitoring Water 175,000 175,000 175,000 175,000 175,000 175,000 Quality Project 005 210,000 210,000 210,000 210,000 210,000 236,000 Establishing electronic system project to monitor pollution concentrations 006 Preparing Environmental Status and 10,000 Environmental Indicators Report 007 National Project for Water Remote 63,000 63,000 63,000 63,000 63,000 63,000 Control/ High Council for Sciences Program / Treasury 717,793 703,000 703,000 683,000 693,000 693,000 **Total Program** 717,793 703,000 703,000 683,000 693,000 693,000

4325 Activating Environmental Legislation Program

Objective of the program:

Enhance the control and inspection, apply laws and policies and apply and develop the environmental laws.

The strategic objective related to the program:

To prevent and reduce the negative impacts on the environment resulted by pollution and climate change.

Directorates associated with the program:

- 1- Inspection and Law Enforcement Directorate
- 2- Monitoring and Evaluation Directorate
- 3- Licenses and Guidance Directorate
- 4- Environment Protection (Environment Police).

Services provided by the program:

- 1- Establish Environment Protection Department (Environmental Police) through dissemination of environmental awareness and implementation of the decisions related to conditions imposing risks and removing environmental violations.
- 2- Grant environmental approvals to industrial and investment facilities and assess the environmental impact.
- 3- Environment Protection Fund to spend from it on protecting environment and preserving its components within the framework of realizing the goals and objectives stipulated in environment protection law.

Staff working in the program:

The program is implemented through a functional staff in 2018 estimated with (7) staff, including (7) males and (0) females.

	Performance Measurement Indicators for Program										
	Performance Measurement Actual Target Preliminary Self Target Value Indicator Base Value Value Value Preliminary Self Evaluation Evaluation										
		Year		2017	2018	2018	2019	2020	2021		
1	Percentage of development activities covered by environment inspection operations 2016 %50 %50 %60 %60 %65 %70 %75										

	Appropriations Of Activation	ng Environmen	tal Legislation	Program as Pe	r Activities and	Projects.	(In JDs)
	Activities and Projects	Actual 2017	Estimated 2018	Re-estimated 2018	Estimated 2019	India 2020	2021
Current	Expenditures	0	0	0	0	0	0
Capital E	Expenditures	937,773	930,000	930,000	940,000	930,000	930,000
001	Environmental Police	800,000	800,000	800,000	800,000	800,000	800,000
002	Development and implementation of programs and control and inspection of hot sites and environmental surveillance		30,000	30,000	40,000	30,000	30,000
003	Assessment and Licensing Committees in the Field of Environmental Impact	110,683	100,000	100,000	100,000	100,000	100,000
	Program / Treasury	937,773	930,000	930,000	940,000	930,000	930,000
	Total Program	937,773	930,000	930,000	940,000	930,000	930,000

Capital Expenditures Distributed According to Governorates

Chapter: 2401 Ministry of Environment

		Estimated	Indicative	Indicative
	Governorate	2019	2020	2021
21	Irbid Governorate	30,000	0	0
22	Mafraq Governorate	0	0	0
23	Jerash Governorate	30,000	30,000	0
24	Ajloun Governorate	300,000	140,000	0
31	The Capital Governorate	0	0	0
32	Balqa' Governorate	45,000	285,000	150,000
33	Zarqa Governorate	775,000	550,000	750,000
34	Ma'daba Governorate	0	0	0
41	Karak Governorate	600,000	387,000	400,000
42	Ma'an Governorate	0	0	0
43	Tafileh Governorate	100,000	300,000	100,000
44	Aqaba Governorate	0	0	0
	Total	1,880,000	1,692,000	1,400,000

Chapter: 2401 Ministry of Environment

Curre	nt Act	ivities Appropriations According to Pro	gram								
	Actual Estimated Re-estimated Estimated Indicative Indica										
Prog.		Activites	2017	2018	2018	2019	2020	2021			
4301	601	Administrative and Support Services	1954079	2430000	2164000	2399000	2438000	2472000			
		Total of Program		2430000	2164000	2399000	2438000	2472000			
		Total	1954079	2430000	2164000	2399000	2438000	2472000			

			Actual	Estimated	Re-estimated	Estimated	Indicative	Indicative
Drag		Duningto						
Prog.		Projects	2017	2018	2018	2019	2020	2021
4301	001		253300	280000	250000	330000	285000	285000
		Total of Program		280000	250000	330000	285000	285000
4305	001	Environmental Awareness Project	18032	10000	10000	15000	0	0
		Total of Program		10000	10000	15000	0	0
4310	002	Chemical Materials Management	36610	40000	40000	40000	40000	40000
	003	Studying the impact of pesticides on the environment	49785	40000	40000	70000	40000	40000
	004	Developing Waste Dumping/Akaider Project	1000000	100000	100000	0	0	0
	005	Central Station for Treating Industrial Wastewater	8925	0	0	0	0	0
	006	Increasing the efficiency of recycling solid wastes	9550	0	0	0	0	0
	007	Dealing with emergency cases of hazardous materials and wastes system project	9975	5000	5000	0	0	0
	009	Hazardous Wastes Treatment Center Project/ Swaqa	150019	175000	155000	235000	175000	175000
_	011	of PCs and electrical and electronic wastes	7125	0	0	0	0	0
	701	Solid waste sorting / Irbid governorate	0	130000	130000	15000	0	0
	702	Establishing school nurseries / Irbid governorate	0	60000	60000	15000	0	0
	703	Maintaining and developing the evaporative unit in Al-Hamra waste dump for treatment of Al-Zibar water / Balqa' governorate	0	70000	70000	0	0	0
		Total of Program	1271989	620000	600000	375000	255000	255000
4320	001	Project of Studying Concentrations of Pollutants Resulting from Factories in the Air	233793	255000		235000	245000	245000
	003	Studying and Monitoring Water Quality Project	175000	175000	175000	175000	175000	175000
	005	Establishing electronic system project to monitor pollution concentrations	236000	210000		210000	210000	210000
	006	Indicators Report	10000	0	0	0	0	0
	007	National Project for Water Remote Control/ High Council for Sciences	63000	63000	63000	63000	63000	63000
		Total of Program		703000	703000	683000	693000	693000
4325	001	Environmental Police	800000	800000	800000	800000	800000	800000
	002	Development and implementation of programs and control and inspection of hot sites and environmental surveillance	27090	30000	30000	40000	30000	30000
	003	Assessment and Licensing Committees in the Field of Environmental Impact	110683	100000	100000	100000	100000	100000
		Total of Program	937773	930000	930000	940000	930000	930000

			Actual	Estimated	Re-estimated	Estimated	Indicative	Indicative
Prog.		Projects	2017	2018	2018	2019	2020	2021
4315	005	Completing the National Net for Protected Areas	7000	5000	5000	0	0	0
•	012	Integrated Administration for rehabilitation of deteriorated environmentally areas	3500	5000	5000	0	0	0
	013	Irrigation pumps working with solar energy	0	600000	600000	400000	600000	0
•	701	Rehabilitating (30%) of the land areas that were exposed to fire in Dibbin Reserve / Jerash governorate	0	30000	30000	30000	30000	0
•	702	Rehabilitating lbbin forest and establishing an environmental park / Ajloun governorate	0	160000	160000	300000	140000	0
-	703	Executing the first phase of the second package of the environmental park project in Russayfah district / Zarqa governorate		550000	300000	0	550000	500000
	704	Rehabilitating Zarqa River in a number of locations / Zarqa governorate	0	0	0	0	0	250000
	705	Rehabilitating the Environment Directorate building / Zarqa governorate	0	25000	25000	0	0	0
•	706	Establishing an environmental park / Karak governorate	0	150000	150000	50000	50000	50000
•	709	Establishing environmental forest in Sbeahi area / Balga' governorate	0	0	0	10000	150000	150000
•	710	Environment street starting from Umm Al N'aj intersection towards Ein AL Azraq / Balqa' governorate	0	0	0	35000	135000	0
•	712	Irrigation pumps working in solar energy in Azraq/ Zarqa' governorate	0	0	0	775000	0	0
-	713	Replacing water pumps working with fuel with pumps working with solar energy / Southern Ghours / Al-Karak governorate	0	0	0	500000	87000	0
	714	Establish environmental gardents in Al-Karak governorate	0	0	0	50000	250000	350000
	715	Tafila environmental park in Abel area in Tafila governorate	0	0	0	100000	300000	100000
ļ		Total of Program	10500	1525000	1275000	2250000	2292000	1400000
		Total	3209387	4068000	3768000	4593000	4455000	3563000

Overall Summary of Current Expenditures for the Years 2017 - 2021

Chapter: 2401 Ministry of Environment

	Item	2401 Ministry of Environmen Description	Actual	Estimated	Re-estimated	Estimated	Indicative	Indicativ
		Bescription	2017	2018	2018	2019	2020	2021
21		Compensations of Employees						
2111		Salaries, Wages and Allowances						
	101	Classified Employees	68780	60000	50000	45000	46000	47000
	102	Unclassified Employees	384295	450000	389000	365000	370000	375000
	103	Comprehensive Contract Employees	14886	38000	38000	42000	44000	46000
	105	Personal Cost of Living Allowance	355947	445000	370000	430000	435000	440000
	106	Family Cost of Living Allowance	41332	56000	56000	58000	60000	62000
	111	Additional Allowance	417530	476000	401000	470000	475000	480000
	112	Other Allowances	28973	55000	55000	56000	57000	58000
	113	Transportation Allowance	48975	65000	63000	70000	72000	74000
	114	Transport Allowance	28486	56000	46000	58000	60000	62000
	115	Field Visit Allowance	0	10000	10000	10000	10000	10000
	116	Employees' Bonuses	79711	80000	80000	80000	80000	80000
	120	Contract Employees	106068	190000	180000	260000	269000	273000
		Total	1574983	1981000	1738000	1944000	1978000	2007000
121	1	Social Security Contributions						
	301	Social Security	163635	195000	195000	230000	235000	240000
	301	· · · · · · · · · · · · · · · · · · ·						
			163635	195000	195000	230000	235000	240000
22		Use of Goods and Services						
211		Use of Goods and Services						
	201	Rents	42035	45000	45000	45000	45000	45000
	202	Telecommunications Services	10949	10000	10000	10000	10000	10000
	203	Water	2982	5000	5000	5000	5000	5000
	204	Electricity	23998	30000	30000	30000	30000	30000
	205	Fuels	18728	21000	21000	21000	21000	21000
	206	Maintenance of Machines, furniture and	2953	4000	3000	2000	3000	3000
	207	accessories Maintenance of vehicles, equipment and accessories	7108	13000	12000	9000	7000	7000
	208	Repair and maintenance of buildings and	2913	4000	2500	1500	2500	2500
	200	accessories Stationery, Publications and Office Supplies	2004	7000	2500	3500	3500	3500
	209	Substances and raw materials (medicines,	2977			2000	2000	2000
	210	clothes, food, films, etc)	2977	3000	2000	2000	2000	2000
	211	Cleaning services and supplies including cleaning contracts	42910	50000	42000	43000	43000	43000
	212	Insurance	9705	10000	10000	10000	10000	10000
	213	Official Travel Missions	6950	4000	3600	4000	4000	4000
	214	Goods and services expenses	3855	4000	3400	4000	4000	4000
	-	Total	182044	210000	193000	190000	190000	190000
28		Other Expenditures						
821		Other Current Expenditures						
	302	Contributions	25925	30000	25000	25000	25000	25000
		Scientific scholarships and training courses						
	303	Non-Employees' Bonuses				2000	2000	2000
	305		5835			8000	8000	8000
		Total	33417	44000	38000	35000	35000	35000
		Total of Chapter	1954079	2430000	2164000	2399000	2438000	2472000

Chapter : 2401 - Ministry of Environment

Activi		4301 - Administration and Suppor 601 - Administrative and Supp						
Group	Item	Description	Actual 2017	Estimated 2018	Re-estimated 2018	Estimated 2019	Indicative 2020	Indicative 2021
21		Compensations of Employees						
2111		Salaries, Wages and Allowances						
	101	Classified Employees	68780	60000	50000	45000	46000	47000
	102	Unclassified Employees	384295	450000	389000	365000	370000	375000
	103	Comprehensive Contract Employees	14886	38000		42000	44000	46000
	105	Personal Cost of Living Allowance	355947	445000	370000	430000	435000	440000
	106	Family Cost of Living Allowance	41332	56000	56000	58000	60000	62000
	111	Additional Allowance	417530	476000	401000	470000	475000	480000
	112	Other Allowances	28973	55000	55000	56000	57000	58000
	113	Transportation Allowance	48975		63000		72000	74000
	114	Transport Allowance	28486	56000	46000	58000	60000	62000
	115	Field Visit Allowance	0	10000	10000	10000	10000	10000
	116	Employees' Bonuses	79711		80000	80000	80000	80000
	120	Contract Employees	106068	190000	180000		269000	273000
		Total	1574983	1981000	1738000	1944000	1978000	2007000
2121	201	Social Security Contributions Social Security	40000=	107000	405000		20522	0.40000
	301	<u> </u>	163635	195000			235000	240000
		Total	163635	195000	195000	230000	235000	240000
22		Use of Goods and Services						
211		Use of Goods and Services						
	201	Rents	42035	45000	45000	45000	45000	45000
	202	Telecommunications Services	10949	10000	10000	10000	10000	10000
	203	Water	2982	5000	5000	5000	5000	5000
	204	Electricity Fuels	23998		30000	30000	30000	30000
	205	001 Heating	18728	_		21000 8000	21000	21000 8000
		002 Saloon vehicles	8000 3499	8000 7000	8000 7000	7000	8000 7000	7000
		003 Transport vehicles and heavy equipment	1					I .
		, , , , , , , , , , , , , , , , , , , ,	7229	6000	6000	6000	6000	6000
	206	Maintenance of Machines, furniture and accessories	2953	4000	3000	2000	3000	3000
	207	Maintenance of vehicles, equipment and accessories	7108	13000	12000	9000	7000	7000
	208	Repair and maintenance of buildings and accessories	2913		2500	1500	2500	2500
	209	Stationery, Publications and Office Supplie	\$3981		3500	3500	3500	3500
	210	clothes, food, films, etc)			2000	2000	2000	2000
	211	Cleaning services and supplies including cleaning contracts	42910	50000	42000	43000	43000	43000
	212		9705	10000		10000	10000	10000
	213	Official Travel Missions	6950		3600	4000	4000	4000
	214	Goods and services expenses	3855	4000	3400	4000	4000	4000
		000 Goods and services expenses	3855	4000	3400	0	0	0
		121 Administrative expenses	0	0	0	4000	4000	4000
		Total	182044	210000	193000	190000	190000	190000
28		Other Expenditures						
2821		Other Current Expenditures						
	302	Contributions	25925		25000		25000	25000
	303	Scientific scholarships and training course			2000	2000	2000	2000
	305	Non-Employees' Bonuses	5835			8000	8000	8000
		Total	33417	44000		35000	35000	35000
		Total of Activity	1954079	2430000	2164000	2399000	2438000	2472000
		Total of Program	1954079	2430000	2164000	2399000	2438000	2472000
		Total of Chapter	1954079	2430000	2164000	2399000	2438000	2472000

Overall Summary of Capital Expenditures for the Years 2017 - 2021

Chapter: 2401 Ministry of Environment (In JDs)

Chapte	er:	2401 Ministry of Environmen	nt					(In JDs
Group	Item	Description	Actual 2017	Estimated 2018	Re-estimated 2018	Estimated 2019	Indicative 2020	Indicative 2021
		Expenditures						
22		Use of Goods and Services						
2211		Use of Goods and Services						
	512	Operating and Sustaining Expenditures	1271722	1513000	1463000	1559000	1439000	1439000
		Total	1271722	1513000	1463000	1559000	1439000	1439000
25		Subsidies						
2511		Subsidies to Public Corporations						
	520	Subsidies to non-financial public corporations/capital	63000	63000	63000	63000	63000	63000
		Total	63000	63000	63000	63000	63000	63000
28		Other Expenditures						
2822		Other Capital Expenditures						
	504	Studies, Research and Consultations	801928	1400000	1400000	1095000	1250000	650000
		Total	801928	1400000	1400000	1095000	1250000	650000
		Fixed Assets						
31		Non-financial Assets						
3111		Buildings and Constructions						
	508	Works and Constructions	1016093	1020000	770000	575000	1605000	1400000
		Total	1016093	1020000	770000	575000	1605000	1400000
3112		Devices, Machinery and Equipment						
	505	Equipment, Machines and Devices	16644	12000	12000	1286000	98000	11000
	506	Vehicles and Equipment	40000	0	0	0	0	0
		Total	56644	12000	12000	1286000	98000	11000
3122		Inventories						
	503	Materials and supplies	0	60000	60000	15000	0	0
		Total	0	60000	60000	15000	0	0
		Total of Chapter	3209387	4068000	3768000	4593000	4455000	3563000

Chapter: 2401 Ministry of Environment

Pro	gram	4301 Administration and Support	ive Servic	es				
Pr	oject	001 Environmental services						
Fund	Sourc	e 102001 Capital (Treasury)						
Group	item	Description	Actual 2017	Estimated 2018	Re-estimated 2018	Estimated 2019	Indicative 2020	Indicative 2021
22		Use of Goods and Services						
2211		Use of Goods and Services						
	512	Operating and Sustaining Expenditures						
	011	Capacity building expenses	185447	203000	173000	204000	209000	209000
	012	Subscriptions, insurances	21278	50000	50000	50000	50000	50000
	015	Operating systems and software	29931	15000	15000	15000	15000	15000
	035	Technical and administrative support	0	0	0	50000	0	0
		Total of Item	236656	268000	238000	319000	274000	274000
31		Non-financial Assets						
3112		Devices, Machinery and Equipment						
	505	Equipment, Machines and Devices						
	001	Computers and accessories	7152	3000	3000	3000	3000	3000
	003	Office supplies and equipment	4986	5000	5000	4000	4000	4000
	006	Public safety devices and equipment	4506	4000	4000	4000	4000	4000
		Total of Item	16644	12000	12000	11000	11000	11000
		Total of Project / Treasury	253300	280000	250000	330000	285000	285000
		Total of Program	253300	280000	250000	330000	285000	285000

Chapter: 2401 Ministry of Environment

Program 4305 Environmental Education and Awareness									
Project 001									
Fund Source 102001 Capital (Treasury)									
Group	item							Indicative 2021	
22		Use of Goods and Services							
2211		Use of Goods and Services							
	512	Operating and Sustaining Expenditures							
	017	Promotion, advertising and awareness	18032	10000	10000	15000	0	0	
	Total of Item			10000	10000	15000	0	0	
		Total of Project / Treasury	18032	10000	10000	15000	0	0	
		Total of Program	18032	10000	10000	15000	0	0	

Chapter: 2401 Ministry of Environment (In JDs) Program 4310 Management of chemical substances and wastes 002 **Chemical Materials Management Proiect** Fund Source 102001 Capital (Treasury) Estimated Re-estimated Estimated Indicative Indicative Description Actual Group item 2017 2018 2018 2019 2020 2021 Other Expenditures 28 2822 Other Capital Expenditures 504 Studies, Research and Consultations 011 **Environmental studies** 40000 40000 40000 40000 40000 36610 Total of Item 36610 40000 40000 40000 40000 40000 36610 40000 40000 40000 40000 40000 Total of Project / Treasury Studying the impact of pesticides on the environment 003 **Project** Fund Source 102001 Capital (Treasury) Estimated Re-estimated Estimated Indicative Indicative Description Actual Group item 2017 2018 2018 2019 2020 2021 28 Other Expenditures 2822 Other Capital Expenditures 504 Studies, Research and Consultations 011 **Environmental studies** 70000 40000 40000 40000 49785 40000 49785 40000 40000 70000 40000 40000 Total of Item 40000 70000 40000 40000 40000 Total of Project / Treasury 49785 004 **Developing Waste Dumping/Akaider Project Project** Fund Source 102001 Capital (Treasury) Estimated Re-estimated Estimated Indicative Indicative Description **Actual** Group item 2017 2018 2018 2019 2020 2021 31 Non-financial Assets 3111 **Buildings and Constructions** 508 Works and Constructions 017 **Purification stations construction** 1000000 100000 100000 0 0 Total of Item 1000000 100000 100000 0 1000000 100000 100000 0 0 Total of Project / Treasury **Central Station for Treating Industrial Wastewater** 005 **Project** Fund Source 102001 Capital (Treasury) Estimated Re-estimated Estimated Indicative Description Actual Indicative Group item 2018 2019 2020 2021 2017 31 **Non-financial Assets Buildings and Constructions** 3111 508 Works and Constructions 017 **Purification stations construction** 8925 b 0 0 0 Total of Item 8925 n n n 8925 **Total of Project / Treasury** 006 Increasing the efficiency of recycling solid wastes **Project** Fund Source 102001 Capital (Treasury) Description Estimated Re-estimated Estimated Indicative Indicative Actual Group item 2017 2018 2019 2020 2021 Other Expenditures 28 2822 Other Capital Expenditures 504 Studies, Research and Consultations 011 **Environmental studies** 9550 Total of Item 9550 0 0 **Total of Project / Treasury** 9550

Chapter: 2401 Ministry of Environment (In JDs) Program 4310 Management of chemical substances and wastes Dealing with emergency cases of hazardous materials and wastes system project **Proiect** Fund Source 102001 Capital (Treasury) Estimated Re-estimated Estimated Indicative Indicative Description Actual Group item Other Expenditures Other Capital Expenditures Studies, Research and Consultations **Environmental studies** Total of Item Total of Project / Treasury Hazardous Wastes Treatment Center Project/ Swaga **Project** Fund Source 102001 Capital (Treasury) Estimated Re-estimated Estimated Indicative Indicative Description Actual Group item Use of Goods and Services Use of Goods and Services **Operating and Sustaining Expenditures** Telephone, fax and post n Water Electricity Fuels Vehicles and equipment maintenance n n Qualifying and training expenses Services contracts Promotion, advertising and awareness Technical and administrative support Re-payment of due claims Total of Item Non-financial Assets Buildings and Constructions Works and Constructions **Buildings construction** Restoration, qualification and development of h Sites **Total of Item** Devices, Machinery and Equipment Vehicles and Equipment Cranes Total of Item Total of Project / Treasury Developing the collection and management system of PCs and electrical and electronic wastes **Project** Fund Source 102001 Capital (Treasury) Estimated Re-estimated Estimated Indicative Description Actual Indicative Group item Other Expenditures Other Capital Expenditures Studies, Research and Consultations Environmental studies n n Total of Item n

Total of Project / Treasury

Chapter: 2401 Ministry of Environment (In JDs)

Pro	gram	4310 Mar	nagement of chemical su	bstances	and waste	s			
Pr	oject	701 Solid	l waste sorting / Irbid governor	rate					
		e102001	Capital (Treasury)						
Group	item		Description	Actual 2017	Estimated 2018	Re-estimated 2018	Estimated 2019	Indicative 2020	Indicative 2021
28		Other Expend	litures						
2822		Other Capital	Expenditures						
	504	Studies, Rese	arch and Consultations						
	011	Environmenta	l studies	0	130000	130000	15000	0	0
			Total of Item	0	130000	130000	15000	0	0
		•	Total of Project / Treasury	0	130000	130000	15000	0	0
Pr	oject	702 Esta	blishing school nurseries / Irbi	d governora	te				
		e102001	Capital (Treasury)						
Group	item		Description	Actual 2017	Estimated 2018	Re-estimated 2018	Estimated 2019	Indicative 2020	Indicative 2021
31		Non-financial	Assets						
3122		Inventories							
	503	Materials and	supplies						
	003	Agricultural s	upplies	0	60000	60000	15000	0	0
			Total of Item	0	60000	60000	15000	0	0
		•	Total of Project / Treasury	0	60000	60000	15000	0	0
Pr	oject	703 Main Balqa' gove	taining and developing the eva	aporative un	it in Al-Hamra	a waste dum	p for treatme	nt of Al-Ziba	r water /
Fund 9	Sourc	e102001	Capital (Treasury)						
Group	item		Description	Actual 2017	Estimated 2018	Re-estimated 2018	Estimated 2019	Indicative 2020	Indicative 2021
22		Use of Goods	and Services						
2211		Use of Goods	and Services						
	512	Operating and	Sustaining Expenditures						
	006	Devices, tools	and equipment maintenance	0	70000	70000	0	0	0
			Total of Item	0	70000	70000	0	0	0
			Total of Project / Treasury	0	70000	70000	0	0	0
			Total of Program	1271989	620000	600000	375000	255000	255000

Chapter: 2401 Ministry of Environment (In JDs) Program 4315 Maintaining biodiversity, combating desertification and qualifying sites 005 **Completing the National Net for Protected Areas Proiect** Fund Source 102001 Capital (Treasury) Estimated Re-estimated Estimated Indicative Indicative Description Actual Group item 2017 2018 2018 2019 2020 2021 Other Expenditures 28 2822 Other Capital Expenditures 504 Studies, Research and Consultations 011 **Environmental studies** 5000 7000 5000 Total of Item 7000 5000 5000 0 0 7000 5000 5000 Total of Project / Treasury 0 012 Integrated Administration for rehabilitation of deteriorated environmentally areas **Project** Fund Source 102001 Capital (Treasury) Estimated Re-estimated Estimated Indicative Indicative Description Actual Group item 2017 2018 2018 2019 2020 2021 31 Non-financial Assets 3111 **Buildings and Constructions** 508 **Works and Constructions** 015 Restoration, qualification and development of 5000 3500 5000 0 0 **Total of Item** 3500 5000 5000 5000 5000 Total of Project / Treasury 3500 0 0 Irrigation pumps working with solar energy 013 **Proiect** Fund Source 102001 Capital (Treasury) Estimated Re-estimated Estimated Indicative Indicative Description Actual Group item 2017 2018 2018 2019 2020 2021 Other Expenditures 28 Other Capital Expenditures 2822 504 Studies, Research and Consultations 011 Environmental studies 600000 400000 600000 600000 Total of Item 600000 600000 400000 600000 600000 600000 400000 600000 Total of Project / Treasury Rehabilitating (30%) of the land areas that were exposed to fire in Dibbin Reserve / Jerash governorate 701 **Proiect** Fund Source 102001 Capital (Treasury) Estimated Re-estimated Estimated Indicative Indicative Description Actual Group item 2017 2018 2018 2019 2020 2021 31 Non-financial Assets 3111 **Buildings and Constructions Works and Constructions** 508 015 Restoration, qualification and development of 30000 30000 30000 30000 30000 30000 30000 **Total of Item** 30000 30000 30000 30000 30000 Total of Project / Treasury 0 702 Rehabilitating Ibbin forest and establishing an environmental park / Ajloun governorate **Project** Fund Source 102001 Capital (Treasury) Description Estimated Re-estimated Estimated Indicative Indicative Actual Group item 2018 2017 2018 2019 2020 2021 31 Non-financial Assets **Buildings and Constructions** 3111 508 Works and Constructions 015 Restoration, qualification and development of 160000 160000 300000 140000 160000 160000 300000 140000 Total of Item 160000 160000 300000 140000 Total of Project / Treasury

Chapter: 2401 Ministry of Environment (In JDs) Program 4315 Maintaining biodiversity, combating desertification and qualifying sites 703 Executing to Zarqa governorate Executing the first phase of the second package of the environmental park project in Russayfah district / **Project** Fund Source 102001 Capital (Treasury) Estimated Re-estimated Estimated Indicative Description Indicative Actual Group item 2018 2019 2020 2021 Non-financial Assets 31 **Buildings and Constructions** 3111 508 Works and Constructions Restoration, qualification and development of 500000 015 550000 300000 550000 Sites 550000 300000 550000 500000 Total of Item 550000 500000 300000 550000 Total of Project / Treasury Rehabilitating Zarqa River in a number of locations / Zarqa governorate **Project** Fund Source 102001 Capital (Treasury) Estimated Re-estimated Estimated Indicative Description **Actual** Indicative item Group 2017 2018 2018 2019 2020 2021 31 Non-financial Assets 3111 **Buildings and Constructions** Works and Constructions 015 Restoration, qualification and development of 0 0 250000 0 0 250000 Total of Item 250000 0 Total of Project / Treasury 705 Rehabilitating the Environment Directorate building / Zarqa governorate **Proiect** Capital (Treasury) Fund Source 102001 Estimated Re-estimated Estimated Indicative Indicative Description Actual Group item 2018 2017 2018 2019 2020 2021 31 Non-financial Assets 3111 **Buildings and Constructions** 508 **Works and Constructions** 013 **Buildings construction** 25000 25000 0 **Total of Item** 25000 25000 0 0 25000 25000 **Total of Project / Treasury** n n 0 Establishing an environmental park / Karak governorate **Project** Fund Source 102001 Capital (Treasury) Estimated Re-estimated Estimated Indicative Indicative Description Actual 2020 2021 Group item 2017 2018 2018 2019 Non-financial Assets 31 3111 **Buildings and Constructions** 508 **Works and Constructions** 50000 015 Restoration, qualification and development of 150000 150000 50000 50000 Sites 50000 150000 150000 50000 50000 Total of Item 50000 50000 50000 150000 150000 **Total of Project / Treasury** 709 Establishing environmental forest in Sbeahi area / Balqa' governorate **Project** Fund Source 102001 Capital (Treasury) Estimated Re-estimated Estimated Description Indicative Indicative Actual Group item 2017 2018 2018 2019 2020 2021 Non-financial Assets 31 3111 **Buildings and Constructions** 508 Works and Constructions 015 Restoration, qualification and development of 10000 150000 150000 Sites 10000 150000 150000 Total of Item 10000 150000 150000 Total of Project / Treasury

Chapter: 2401 Ministry of Environment Program 4315 Maintaining biodiversity, combating desertification and qualifying sites Environment street starting from Umm Al N'aj intersection towards Ein AL Azraq / Balga' governorate 710 **Proiect** Fund Source 102001 Capital (Treasury) Estimated Re-estimated Estimated Indicative Indicative Description Actual Group item 2017 2018 2018 2019 2020 2021 Non-financial Assets 31 **Buildings and Constructions** 3111 508 Works and Constructions Restoration, qualification and development of 35000 135000 015 35000 135000 Total of Item 35000 135000 Total of Project / Treasury 0 712 Irrigation pumps working in solar energy in Azraq/ Zarqa' governorate **Project** Fund Source 102001 Capital (Treasury) Estimated Re-estimated Estimated Indicative Indicative Description Actual Group item 2017 2018 2018 2019 2020 2021 Non-financial Assets 31 Devices, Machinery and Equipment 3112 **Equipment, Machines and Devices** 505 062 Solar cells systems and equipment 775000 0 Total of Item 775000 775000 Total of Project / Treasury 0 0 713 Replacing water pumps working with fuel with pumps working with solar energy / Southern Ghours / Al-**Project** Karak governorate Fund Source 102001 Capital (Treasury) Description Actual Estimated Re-estimated Estimated Indicative Indicative Group item 2017 2018 2020 2021 31 **Non-financial Assets** 3112 Devices, Machinery and Equipment 505 **Equipment. Machines and Devices** 062 Solar cells systems and equipment 500000 87000 0 Total of Item 0 500000 87000 Total of Project / Treasury 500000 87000 0 Establish environmental gardents in Al-Karak governorate **Project** Fund Source 102001 Capital (Treasury) Estimated Re-estimated Estimated Indicative Indicative Description Actual Group item 2017 2018 2018 2019 2020 2021 Non-financial Assets 31 3111 **Buildings and Constructions** 508 **Works and Constructions** 015 Restoration, qualification and development of 50000 250000 350000 50000 Total of Item 0 250000 350000 Total of Project / Treasury 0 50000 250000 350000 Tafila environmental park in Abel area in Tafila governorate 715 **Project** Fund Source 102001 Capital (Treasury) Estimated Re-estimated Estimated Indicative Description **Actual** Indicative Group item 2017 2018 2018 2019 2020 2021 Non-financial Assets 31 **Buildings and Constructions** 3111 508 Works and Constructions 015 Restoration, qualification and development of 100000 300000 100000 Sites 100000 300000 100000 Total of Item Total of Project / Treasury 100000 300000 100000

1525000

1275000

2250000

2292000

1400000

10500

Total of Program

Chapter: 2401 Ministry of Environment (In JDs)

Cha	ipter :	2401 Ministry of Environment						(In JDs
Pro	gram	4320 Monitoring and protecting e	nvironme	nt compon	ents			
Pr	oject	001 Project of Studying Concentrations	of Pollutan	ts Resulting f	rom Factorie	es in the Air		
Fund	Sourc	e102001 Capital (Treasury)						
Group	item	Description	Actual 2017	Estimated 2018	Re-estimated 2018	Estimated 2019	Indicative 2020	Indicative 2021
28		Other Expenditures						
2822		Other Capital Expenditures						
	504	Studies, Research and Consultations						
	011	Environmental studies	233793			235000	245000	245000
		Total of Item	233793		255000	235000	245000	245000
		Total of Project / Treasury	233793	255000	255000	235000	245000	245000
Pr	oject	003 Studying and Monitoring Water Qu	ality Project				1	
Fund 9	Sourc	e102001 Capital (Treasury)						
Group	item	Description	Actual 2017	Estimated 2018	Re-estimated 2018	Estimated 2019	Indicative 2020	Indicative 2021
28		Other Expenditures						
2822		Other Capital Expenditures						
	504	Studies, Research and Consultations						
	011	Environmental studies	175000	175000	175000	175000	175000	175000
		Total of Item	175000	175000	175000	175000	175000	175000
		Total of Project / Treasury	175000	175000	175000	175000	175000	175000
Pr	oject	005 Establishing electronic system pro	ject to moni	tor pollution (concentratio	ns		
		e102001 Capital (Treasury)						
Group	item	Description	Actual 2017	Estimated 2018	Re-estimated	Estimated 2019	Indicative 2020	Indicative 2021
22		Use of Goods and Services						
2211		Use of Goods and Services						
	512	Operating and Sustaining Expenditures						
	035	Technical and administrative support	0	90000	90000	90000	90000	90000
		Total of Item	0	90000	90000	90000	90000	90000
28		Other Expenditures						
2822		Other Capital Expenditures						
	504	Studies, Research and Consultations						
	011	Environmental studies	236000	120000	120000	120000	120000	120000
		Total of Item	236000	120000	120000	120000	120000	120000
		Total of Project / Treasury	236000	210000	210000	210000	210000	210000
Dr	oject	006 Preparing Environmental Status an	d Environm	ental Indicato	rs Report			
	•	e102001 Capital (Treasury)						
Group	item	Description	Actual 2017	Estimated 2018	Re-estimated 2018	Estimated 2019	Indicative 2020	Indicative 2021
28		Other Expenditures						
2822		Other Capital Expenditures						
	504	Studies, Research and Consultations						
	014	Studies, research and design	10000	0		-	0	0
		Total of Item	10000	0			0	0
		Total of Project / Treasury	10000	0	0	0	0	0

Chapter: 2401 Ministry of Environment

Program 4320 Monitoring and protecting environment components									
Project 007 National Project for Water Remote Control/ High Council for Sciences									
Fund Source 102001 Capital (Treasury)									
Group	item		Description	Actual 2017	Estimated 2018	Re-estimated 2018	Estimated 2019	Indicative 2020	Indicative 2021
25		Subsidies							
2511		Subsidies to Public Corporations							
	520	Subsidies to non-financial public corporations/capital							
	003	Higher Counci	I for Science and Technology	63000	63000	63000	63000	63000	63000
	Total of Item			63000	63000	63000	63000	63000	63000
			Total of Project / Treasury	63000	63000	63000	63000	63000	63000
Total of Program				717793	703000	703000	683000	693000	693000

Chapter: 2401 Ministry of Environment

Pro	gram	4325 Act	ivating Environmental Le	egislation					
Pr	oject	001 Envi	ronmental Police						
Fund	Sourc	e102001	Capital (Treasury)						
Group	item		Description	Actual 2017	Estimated 2018	Re-estimated 2018	Estimated 2019	Indicative 2020	Indicative 2021
22		Use of Goods	and Services						
2211		Use of Goods	and Services						
	512	Operating and	Sustaining Expenditures						
	112	Supporting th	e Environment Police	800000	800000	800000	800000	800000	800000
			Total of Item	800000	800000	800000	800000	800000	800000
			Total of Project / Treasury	800000	800000	800000	800000	800000	800000
Pr	oject		elopment and implementation of	of programs	and control a	and inspection	on of hot site	s and enviro	nmental
Fund :	Sourc	surveillance e102001	Capital (Treasury)						
i dila		102001	• • •	Actual	Estimated	Re-estimated	Estimated	Indicative	Indicative
Group	item		Description	Actual 2017	2018	2018	2019	2020	2021
28		Other Expend	litures						
2822		Other Capital I	Expenditures						
	504	Studies, Rese	arch and Consultations						
	011	Environmental studies		27090	30000	30000	40000	30000	30000
			Total of Item	27090	30000	30000	40000	30000	30000
		•	Total of Project / Treasury	27090	30000	30000	40000	30000	30000
Pr	oject	003 Asse	essment and Licensing Commi	ttees in the l	Field of Envir	onmental Im	pact		
Fund	Sourc	e102001	Capital (Treasury)						
Group	item		Description	Actual 2017	Estimated 2018	Re-estimated 2018	Estimated 2019	Indicative 2020	Indicative 2021
22		Use of Goods	and Services						
2211		Use of Goods	and Services						
	512	Operating and	Sustaining Expenditures						
	035	Technical and	administrative support	110683	100000	100000	100000	100000	100000
	Total of Item			110683	100000	100000	100000	100000	100000
			Total of Project / Treasury	110683	100000	100000	100000	100000	100000
			Total of Program	937773	930000	930000	940000	930000	930000
			Total of Chapter	3209387	4068000	3768000	4593000	4455000	3563000