Chapter : 0304 Prime Ministry /Jordan News Agency

- Creation: The Royal Decree to establish Jordan News Agency as an independent department from the Ministry of Information departments was issued on 16/07/1969. The Agency operates under Bylaw No. (94) for the year 2004 (Jordan News Agency Bylaw). On 16/03/2009, Law No. (11) of 2009 (Jordan News Agency Law) was issued under which Jordan News Agency became an institution called (Jordan News Agency) and symbolized with the word "Petra" enjoying a legal personality with financial and administrative independence.
 Vision : Pioneering in media coverage locally and on the level of Arab News Agencies.
- Mission: Providing media services in accordance with the best professional practices using the newest technical and technological means

Legal Framework : Jordan News Agency Bylaws No. (94) for the year 2004

Tasks of the Ministry / Department:

- Present news services and press handlings and materials that collected and prepared from various sources inside and outside the Kingdom and to broadcast and distribution.
- Exchange professional services and facilities and technology with Arab and international news agencies.
- _ Qualifying and training the Agency's staff.
- _ Improving and enhancing the financial resources.
- Present training services for individuals and institutions.

Ministry/Department Contribution to the Achievement of the National Objectives:

- _ Equal opportunities to participate in political, economic and social activities.
- _ To have the media facilities and infrastructures with high efficiency and return.
- _ Dissemination of tolerance and the fight against terrorism.

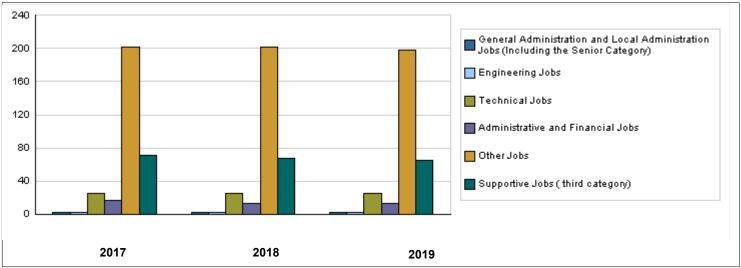
Major Issues and Challenges which face the Ministry / Department:

- _ Insufficient of Agency's financial allocations.
- _ An attractive external environment for staff competencies in the Agency leading to their drop-out.
- _ Penetrate the systems of Agency electronically
- _ Keep up with widespread of the modern media means.
- _ Challenge of loss and damage of the stored data and information.
- The repeated interruptions of news and communication system for long periods.

CHAPTER : 0304 Prime Ministry /Jordan News Agency

| Strate | gic Objectives and Performa | ance Ir | ndicato | rs of th | e Minis | stry / De | partme | nt | |
|---|--|---------|---------|-----------------|-----------------|-----------------------------------|--------|--------------|-------|
| Otrata via Obia stina | | | Base | Actual Value | Target Value | Preliminary Self Evaluation | | Target Value | |
| Strategic Objective | Performance Indicator | year | , and a | 2017 | 2018 | 2018 | 2019 | 2020 | 2021 |
| 1 - To upgrade the efficiency of Media | 1 Number of the daily news issued by the Agency | 2014 | 115 | 152 | 167 | 167 | 184 | 202 | 220 |
| product | 2 Percentage of news published in the local newspapers | 2014 | %16 | %19 | %21 | %21 | %23 | %25 | %27 |
| | 3 Number of website's visitors / daily | 2015 | 7214 | 7935 | 8729 | 8729 | 9602 | 10562 | 11620 |
| 2 - Better investment of human capital | 1 Productivity of Journalist / annually | 2015 | 417 | 459 | 505 | 505 | 555 | 611 | 640 |
| | 2 Number of trainees / annually | 2015 | 562 | 590 | 620 | 620 | 651 | 683 | 717 |

| | Number of Staff | of the | Ministr | y / Dep | oartme | nt | | | | |
|--|--|---------|---------|---------|---------|--------|---------|---------------------|--------|---------|
| Group | Job | 2017 | | | | 2018 | | Preliminary 2019 | | |
| | | Male | Female | Total | Male | Female | Total | Male | Female | Total |
| General Administration and Local Administration Jobs (Including the Senior Category) | Leadership jobs | 3 | 0 | 3 | 2 | 1 | 3 | 2 | 1 | 3 |
| Engineering Jobs | Engineers | 2 | 1 | 3 | 2 | 1 | 3 | 2 | 1 | 3 |
| Technical Jobs | Other technical jobs | 12 | 6 | 18 | 12 | 6 | 18 | 12 | 6 | 18 |
| | Programmers | 6 | 1 | 7 | 6 | 1 | 7 | 6 | 1 | 7 |
| Administrative and Financial Jobs | Administrative and financial jobs | 14 | 3 | 17 | 12 | 1 | 13 | 12 | 1 | 13 |
| Other Jobs | Directors and heads of sections | 30 | 12 | 42 | 30 | 12 | 42 | 28 | 10 | 38 |
| | Editor/ Correspondent/ Photographer | 128 | 20 | 148 | 128 | 20 | 148 | 128 | 20 | 148 |
| | Editorial Secretary | 9 | 3 | 12 | 9 | 3 | 12 | 9 | 3 | 12 |
| Supportive Jobs (third category) | Supportive jobs | 62 | 9 | 71 | 58 | 9 | 67 | 57 | 8 | 65 |
| | Total | 266 | 55 | 321 | 259 | 54 | 313 | 256 | 51 | 307 |
| | Total Cost of Salaries | 2011526 | 415917 | 2427443 | 1997527 | 416473 | 2414000 | 2076352 | 413648 | 2490000 |



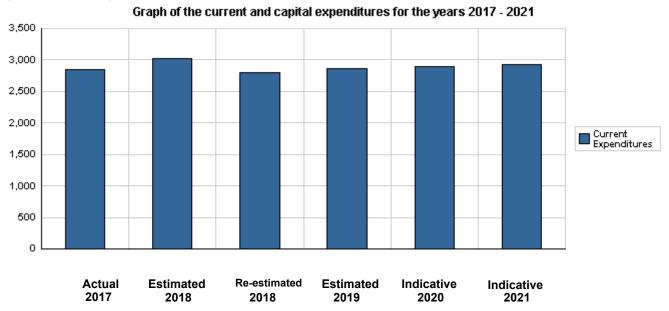
| | Key Information of the Ministry / Department |
|-----|--|
| No. | Description |
| 1 | The Agency provides daily news release in Arabic Language at rate 125 items of news per day. |
| 2 | The Agency provides daily news release in English Language at rate of 20 news items per day. |
| 3 | The Agency provides the news archive service which contains more than one million items of news. |
| 4 | The Agency provides digital photograph archive service which includes 190 thousand photos. |
| 5 | Photographs at a rate of 25 images per day |
| 6 | Television unit services |
| 7 | (Info-graphic) service |
| 8 | Daily press report to top government staff and distributed electronically. |
| 9 | Broadcasting the news of the Agency through the social media |

Overall Summary of Expenditures for Chapter 0304- Prime Ministry /Jordan News Agency

for the Years 2017 - 2021

| | | | | | | | (11303) |
|-------|--|-----------|-------------|--------------|-----------|-----------|-----------|
| | | Actual | Estimated | Re-estimated | Estimated | Indi | cative |
| | Description | 2017 | 2018 | 2018 | 2019 | 2020 | 2021 |
| Group | | Current E | xpenditures | | | | |
| 2111 | Salaries, Wages and Allowances | 2,255,162 | 2,403,000 | 2,239,000 | 2,310,000 | 2,343,000 | 2,376,000 |
| 2121 | Social Security Contributions | 172,281 | 175,000 | 175,000 | 180,000 | 185,000 | 188,000 |
| 2211 | Use of Goods and Services | 256,021 | 270,000 | 212,000 | 209,000 | 209,000 | 209,000 |
| 2821 | Other Current Expenditures | 115,324 | 132,000 | 131,000 | 130,000 | 130,000 | 130,000 |
| 3112 | Devices, Machinery and Equipment | 53,104 | 50,000 | 40,000 | 27,000 | 27,000 | 27,000 |
| | Total current expenditures | 2,851,892 | 3,030,000 | 2,797,000 | 2,856,000 | 2,894,000 | 2,930,000 |
| | Treasury | 0 | 0 | 0 | 0 | 0 | 0 |
| | Total current and capital expenditures | 2,851,892 | 3,030,000 | 2,797,000 | 2,856,000 | 2,894,000 | 2,930,000 |

(Thousands of JDs)

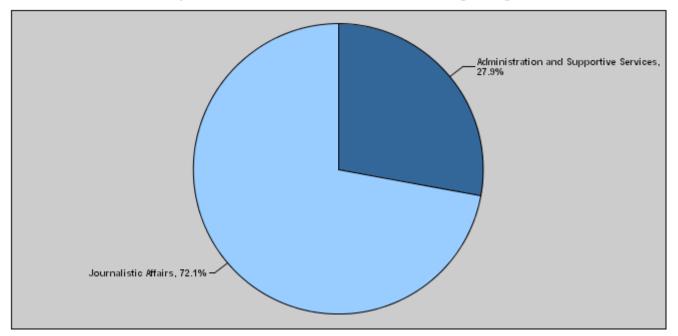


Budget of Chapter 0304 - Prime Ministry /Jordan News Agency

For the Year 2019 Distributed According to Program

| | | | | (In JDs) |
|-------|--|----------------------|----------------------|--------------------|
| Prog. | Description | Current Expenditures | Capital Expenditures | Total Expenditures |
| 0601 | Administration and Supportive Services | 796,500 | 0 | 796,500 |
| 0605 | Journalistic Affairs | 2,059,500 | 0 | 2,059,500 |
| | Total | 2,856,000 | 0 | 2,856,000 |

Total Expenditures for the Year 2019 Distributed According to Programs



Estimated Allocations for Females distributed according to Programs for the Years 2017 - 2021

| | Program | 2017 | 2018 | 2019 | 2020 | 2021 |
|------|--|--------|--------|--------|--------|--------|
| 0601 | Administration and Supportive Services | 132000 | 134000 | 133000 | 136000 | 139000 |
| 0605 | Journalistic Affairs | 353000 | 342000 | 350000 | 353000 | 357000 |
| | Total | 485000 | 476000 | 483000 | 489000 | 496000 |

0601 Administration and Supportive Services Program

Objective of the program :

This program aims to maintain the continuity of work through the optimal usage of the Department's competences, this program faces several challenges; namely:-

- 1- Lack of developed computer software
- 2- Shortage of human competences
- 3- Limited financial resources

The strategic objective related to the program :

Better investment of human capital.

Directorates associated with the program :

- 1- Financial Affairs Directorate
- 2- Administrative Affairs Directorate
- 3- Technical Affairs Directorate

Services provided by the program :

- 1- Financial affairs services
- 2- Administrative affairs services
- 3- Technical affairs services

Staff working in the program :

The program is implemented through a functional staff in 2018 estimated with (120) staff, including (107) males and (13) females .

| | Pe | rformance M | easur | ement In | dicators f | or Pr | rogra | m | | | |
|-------|---|----------------|---------|-----------------|------------------|-------|-------------------------|------------|-------------|------------|-----------|
| | Performance Measurement Indicator | t | Base | Value | Actual value | | alue Preliminary Sector | | | | lue |
| | | | Year | | 2017 | 201 | 18 | 2018 | 2019 | 2020 | 2021 |
| 1 | Percentage of qualified employees | | 2014 | %90 | %95 | %96 | | %96 | %97 | %97 | %97 |
| 2 | Percentage of satisfaction of the Agency | clients | 2014 | %70 | %74 | %7 | 77 | %77 | %81 | %85 | %87 |
| | Appropriations Of Administ | ration and Su | pportiv | e Service | s Program | as Pe | er Act | ivities an | d Projects. | | (In JDs) |
| | Activities and Projects | Actual 2017 | | timated 2018 | Re-estim 2018 | | | imated | 2020 | Indicative | 9 2021 |
| Curre | ent Expenditures | 778,219 | 841,0 | 000 | 786,000 | | 796,5 | 00 | 816,500 | 830 | ,500 |
| 6 | 01 Administrative and Support Services | 778,219 | 841,0 | 000 | 786,000 | | 796,5 | 00 | 816,500 | 830 | ,500 |
| Capit | tal Expenditures | 0 | 0 | | 0 | | 0 | | 0 | 0 | |
| | Program / Treasury | 0 | 0 | | 0 | | 0 | | 0 | 0 | |
| | Total Program | 778,219 | 841,0 | 000 | 786,000 | | 796,5 | 00 | 816,500 | 830 | ,500 |

0605 Journalistic Affairs Program

Objective of the program :

This program aims through its direct connection with the Department's strategic objective to improve the press product and provide news, bulletins, researches and opinion polls.

The strategic objective related to the program :

To upgrade the efficiency of Media product

Directorates associated with the program :

- 1- News Directorate
- 2- Editing Directorate
- 3- Reportages Directorate
- 4- Economic Affairs Directorate
- 5- Information and Studies Directorate
- 6- Development and Training Directorate

Services provided by the program :

- 1- Editing and news in English and Arabic language services.
- 2- Economic affairs news services
- 3- Journalism investigations services

Staff working in the program :

The program is implemented through a functional staff in 2018 estimated with (193) staff, including (152) males and (41) females .

| | Per | formance Me | easure | ement In | dicators | for Pr | ogra | am | | | |
|-------|--------------------------------------|----------------|--------|----------|--------------|-----------------|-----------|-----------------------------|-----------|-----------|----------|
| | Performance Measurement Indicator | | Base | Value | Actual value | Target Value | | Preliminary S Evaluation | | | alue |
| | | | Year | | 2017 | 201 | 8 | 2018 | 2019 | 2020 | 2021 |
| 1 | Number of breaking news / Monthly | | 2015 | 20 | 22 | 24 | | 24 | 27 | 29 | 30 |
| 2 | Number of press symposiums / Monthly | | 2015 | 3 | 3 | 4 | | 4 | 4 | 4 | 4 |
| 3 | Number of website visitors / Daily | | 2015 | 7214 | 7935 | 872 | 9 | 8729 | 9602 | 10562 | 11620 |
| | Appropriations Of | Journalistic A | ffairs | Program | as Per Ac | tivities | and | Projects. | | | (In JDs) |
| | | Actual | Es | timated | Re-estin | nated | Es | timated | | Indicativ | e |
| | Activities and Projects | 2017 | 2018 | | 2018 | 3 | : | 2019 | 2020 | | 2021 |
| Curre | ent Expenditures | 2,073,673 | 2,189 | 9,000 | 2,011,000 | | 2,059,500 | | 2,077,500 | 2,099,500 | |
| 60 | 01 News Services | 2,073,673 | 2,189 | 9,000 | 2,011,000 |) 2 | 2,059 | 9,500 | 2,077,500 | 2,09 | 99,500 |
| Capit | tal Expenditures | 0 | 0 | | 0 | (|) | | 0 | 0 | |
| | Program / Treasury | 0 | 0 | | 0 | (|) | | 0 | 0 | |
| | Total Program | 2,073,673 | 2,189 | 9,000 | 2,011,000 |) 2 | 2,059 | 9,500 | 2,077,500 | 2,09 | 99,500 |

Chapter: 0304 Prime Ministry /Jordan News Agency

(In JDs)

| Curre | nt Act | ivities Appropriations According to Pro | gram | | | | | |
|-------|--------|---|---------|-----------|--------------|-----------|------------|------------|
| | | | Actual | Estimated | Re-estimated | Estimated | Indicative | Indicative |
| Prog. | | Activites | 2017 | 2018 | 2018 | 2019 | 2020 | 2021 |
| 0605 | 601 | News Services | 2073673 | 2189000 | 2011000 | 2059500 | 2077500 | 2099500 |
| | | Total of Program | 2073673 | 2189000 | 2011000 | 2059500 | 2077500 | 2099500 |
| 0601 | 601 | Administrative and Support Services | 778219 | 841000 | 786000 | 796500 | 816500 | 830500 |
| | | Total of Program | 778219 | 841000 | 786000 | 796500 | 816500 | 830500 |
| | | Total | 2851892 | 3030000 | 2797000 | 2856000 | 2894000 | 2930000 |

| Group | Item | 0304 Prime Ministry /Jordan Description | Actual | Estimated | Re-estimated | Estimated | Indicative | Indicativ |
|-------|------|--|---------|-----------|--------------|-----------|------------|-----------|
| | | - | 2017 | 2018 | 2018 | 2019 | 2020 | 2021 |
| 21 | | Compensations of Employees | | | | | | |
| 2111 | | Salaries, Wages and Allowances | | | | | | |
| | 101 | Classified Employees | 222415 | 227000 | 211000 | 207000 | 191000 | 178000 |
| | 102 | Unclassified Employees | 381709 | 410000 | 379000 | 397000 | 401000 | 405000 |
| | 103 | Comprehensive Contract Employees | 49689 | 62000 | 49000 | 27500 | 27500 | 27500 |
| | 105 | Personal Cost of Living Allowance | 396068 | 407000 | 375000 | 400000 | 411000 | 419000 |
| | 106 | Family Cost of Living Allowance | 42099 | 46000 | 42000 | 46000 | 48000 | 50000 |
| | 111 | Additional Allowance | 712742 | 756000 | 714000 | 745000 | 753000 | 760000 |
| | 112 | Other Allowances | 157914 | 161000 | 150000 | 148000 | 152000 | 157000 |
| | 113 | Transportation Allowance | 84975 | 96000 | 91000 | 96000 | 101000 | 106000 |
| | 114 | | 21720 | 25000 | 22000 | 21000 | 26000 | 30000 |
| | 116 | Employees' Bonuses | 109650 | 115000 | 115000 | 140000 | 140000 | 140000 |
| | 120 | Contract Employees | 76181 | 98000 | 91000 | 82500 | 92500 | 103500 |
| | | Total | 2255162 | 2403000 | 2239000 | 2310000 | 2343000 | 2376000 |
| 2121 | | Social Security Contributions | | | | | | |
| | 301 | Social Security | 172281 | 175000 | 175000 | 180000 | 185000 | 188000 |
| | | Total | 172281 | 175000 | 175000 | 180000 | 185000 | 188000 |
| 22 | | Use of Goods and Services | | | | | | |
| | | | | | | | | |
| 211 | | Use of Goods and Services | | | | | | |
| | 201 | | 14235 | 17000 | 15000 | 15000 | 15000 | 15000 |
| | 202 | | 28952 | 35000 | 30000 | | 25000 | 25000 |
| | 203 | | 3827 | 6000 | 4000 | | 4000 | 4000 |
| | 204 | | 92000 | 82000 | 75000 | 75000 | 70000 | 70000 |
| | 205 | | 5731 | 9000 | 7000 | | 7000 | 7000 |
| | 206 | Maintenance of Machines, furniture and accessories | 2882 | 13000 | 5000 | 6500 | 6500 | 6500 |
| | 207 | | 3944 | 7000 | 5000 | 7000 | 8500 | 8500 |
| | 208 | | 53683 | 29000 | 15000 | 6000 | 7000 | 7000 |
| | 209 | accessories Stationery, Publications and Office Supplies | 6950 | 11000 | 6000 | 6000 | 7500 | 7500 |
| | 210 | Substances and raw materials (medicines, | 4182 | 8000 | 3000 | 0 | 0 | 0 |
| | - | clothes, food, films, etc) | | | | | | - |
| | 211 | Cleaning services and supplies including cleaning contracts | 18000 | 19000 | 18000 | 18000 | 18000 | 18000 |
| | 212 | | 3485 | 5000 | 4000 | 5000 | 6000 | 6000 |
| | 213 | Official Travel Missions | 2846 | 5000 | 5000 | 7000 | 7000 | 7000 |
| | 214 | Goods and services expenses | 15304 | 24000 | 20000 | 27500 | 27500 | 27500 |
| | | Total | 256021 | 270000 | 212000 | 209000 | 209000 | 209000 |
| 28 | | Other Expenditures | | | | | | |
| 2821 | | Other Current Expenditures | | | | | | |
| | 302 | Contributions | 0 | 3000 | 3000 | 5000 | 5000 | 5000 |
| | 302 | Scientific scholarships and training courses | 0 | 4000 | 3000 | 5000 | | 5000 |
| | | - | | | | | 5000 | |
| | 305 | | 113919 | 125000 | 125000 | 120000 | 120000 | 120000 |
| | | | 115324 | 132000 | 131000 | 130000 | 130000 | 130000 |
| 31 | | Non-financial Assets | | | | | | |
| 112 | | Devices, Machinery and Equipment | | | | | | |
| | 402 | Devices, Machinery and Equipment | 53104 | 50000 | 40000 | 27000 | 27000 | 27000 |
| | | Total | 53104 | 50000 | 40000 | 27000 | 27000 | 27000 |
| | | | | | | | | |

Overall Summary of Current Expenditures for the Years 2017 - 2021

Current Expenditures According to Program and Activities for the Years 2017 - 2021

Chapter : 0304 - Prime Ministry /Jordan News Agency

(In JDs)

| Activi | ty : | 601 - Administrative and Sup | port Servic | es | | | | |
|--------|----------|-----------------------------------|----------------|----------------|-------------------|----------------|--------------------|--------------------|
| Group | ltem | Description | Actual 2017 | Estimated 2018 | Re-estimated 2018 | Estimated 2019 | Indicative 2020 | Indicative 2021 |
| 21 | | Compensations of Employees | | | | | | |
| 2111 | | Salaries, Wages and Allowances | | | | | | |
| | 101 | Classified Employees | 50734 | 47000 | 44000 | 44000 | 38000 | 34000 |
| | 102 | Unclassified Employees | 156128 | 160000 | 152000 | 135000 | 138000 | 141000 |
| | 103 | Comprehensive Contract Employees | 15047 | 17000 | 16000 | 17500 | 17500 | 17500 |
| | 105 | Personal Cost of Living Allowance | 154991 | 169000 | 153000 | 160000 | 166000 | 169000 |
| | 106 | Family Cost of Living Allowance | 17932 | 21000 | 19000 | 20000 | 21000 | 22000 |
| | 111 | Additional Allowance | 137865 | 150000 | 133000 | 125000 | 128000 | 130000 |
| | 112 | Other Allowances | 10547 | 11000 | 10000 | 11000 | 11000 | 11000 |
| | 113 | Transportation Allowance | 29275 | 33000 | 30000 | 33000 | 35000 | 37000 |
| | 114 | Transport Allowance | 13060 | 15000 | 13000 | 11000 | 15000 | 17000 |
| | 116 | Employees' Bonuses | 109650 | 115000 | 115000 | 140000 | 140000 | 140000 |
| | 120 | Contract Employees | 32990 | 48000 | 46000 | 45000 | 51000 | 55000 |
| | | Total | 728219 | 786000 | 731000 | 741500 | 760500 | 773500 |
| 2121 | | Social Security Contributions | | | | | | |
| | 301 | Social Security | 50000 | 55000 | 55000 | 55000 | 56000 | 57000 |
| | <u> </u> | Total | 50000 | 55000 | 55000 | 55000 | 56000 | 57000 |
| | | Total of Activity | 778219 | 841000 | 786000 | 796500 | 816500 | 830500 |
| | | Total of Program | 778219 | 841000 | 786000 | 796500 | 816500 | 830500 |

Current Expenditures According to Program and Activities for the Years 2017 - 2021

Chapter : 0304 - Prime Ministry /Jordan News Agency

(In JDs)

| Progra | am : | 0605 - Journalistic Affairs | | | | | | • |
|--------|------------|---|------------------|------------------|-------------------|------------------|--------------------|--------------------|
| Activi | ty : | 601 - News Services | | | | | | |
| Group | Item | Description | Actual 2017 | Estimated 2018 | Re-estimated 2018 | Estimated 2019 | Indicative 2020 | Indicative 2021 |
| 21 | | Compensations of Employees | | | | | | |
| 2111 | | Salaries, Wages and Allowances | | | | | | |
| | 101 | Classified Employees | 171681 | 180000 | 167000 | 163000 | 153000 | 144000 |
| | 102 | Unclassified Employees | 225581 | 250000 | 227000 | 262000 | | 264000 |
| | 103 | Comprehensive Contract Employees | 34642 | 45000 | 33000 | 10000 | 10000 | 10000 |
| | 105 | Personal Cost of Living Allowance | 241077 | 238000 | 222000 | | | 250000 |
| | 106 | | 24167 | 25000 | | | | 28000 |
| | 111 | Additional Allowance Other Allowances | 574877 | 606000 | 581000 | | | 630000 |
| | 112 113 | Transportation Allowance | 147367 55700 | 150000 63000 | 140000 61000 | 137000 63000 | | 146000 69000 |
| | 113 | Transport Allowance | 8660 | 10000 | 9000 | 10000 | 11000 | 13000 |
| | 120 | Contract Employees | 43191 | 50000 | 45000 | 37500 | | 48500 |
| | 120 | Total | 1526943 | 1617000 | 1508000 | 1568500 | | 1602500 |
| 2121 | | Social Security Contributions | | | | | | |
| 2121 | 301 | Social Security | 122281 | 120000 | 120000 | 125000 | 120000 | 121000 |
| | 301 | - | 122281 | | 120000 | 125000 | 129000 129000 | 131000 131000 |
| 20 | | Total Use of Goods and Services | 122201 | 120000 | 120000 | 120000 | 123000 | 131000 |
| 22 | | | | | | | | |
| 2211 | | Use of Goods and Services | | | | | | |
| | 201 | Rents | 14235 | 17000 | 15000 | 15000 | 15000 | 15000 |
| | 202 | Telecommunications Services | 28952 | 35000 | 30000 | | | 25000 |
| | 203 | Water | 3827 | 6000 | 4000 | | | 4000 |
| | 204 | Electricity | 92000 | 82000 | 75000 | 75000 | 70000 | 70000 |
| | 205 | Fuels 002 Saloon vehicles | 5731 | 9000 | 7000 | 7000 | | 7000 |
| | 000 | | 5731 | 9000 | 7000 | 7000 | 7000 | 7000 |
| | 206 | Maintenance of Machines, furniture and accessories | 2882 | 13000 | 5000 | 6500 | 6500 | 6500 |
| | 207 | Maintenance of vehicles, equipment and | 3944 | 7000 | 5000 | 7000 | 8500 | 8500 |
| | | accessories | | | | | | |
| | 208 | Repair and maintenance of buildings and accessories | 53683 | 29000 | 15000 | 6000 | 7000 | 7000 |
| | 209 | Stationery, Publications and Office Supplier | 6950 | 11000 | 6000 | 6000 | 7500 | 7500 |
| | 210 | Substances and raw materials (medicines, | | 8000 | 3000 | 0 | | 0 |
| | | clothes, food, films, etc) | | | | | | - |
| | 211 | | 18000 | 19000 | 18000 | 18000 | 18000 | 18000 |
| | 212 | cleaning contracts Insurance | 3485 | 5000 | 4000 | 5000 | 6000 | 6000 |
| | 212 | Official Travel Missions | 2846 | 5000 | 5000 | 7000 | | 7000 |
| | 214 | Goods and services expenses | 15304 | 24000 | 20000 | | | 27500 |
| | | 001 Events and hospitality | 0 | 0 | 0 | 6000 | | 6000 |
| | | 013 Services, security and guarding contracts | 0 | 8160 | - | | | 8160 |
| | | 060 Conferences and lectures | 15304 | 15840 | 11840 | 6000 | | 6000 |
| | | 121 Administrative expenses | 0 | 0 | 0 | 7340 | | 7340 |
| | | Total | 256021 | 270000 | 212000 | 209000 | | 209000 |
| 28 | | Other Expenditures | | | | | | |
| | | Other Current Expenditures | | | | | | <u> </u> |
| 2821 | | - | | | | | | |
| | 302 | Contributions | 0 | 3000 | 3000 | 5000 | 5000 | 5000 |
| | 303 | Scientific scholarships and training course Non-Employees' Bonuses | | 4000 | | | | 5000 |
| | 305 | | 113919 115324 | 125000 132000 | 125000 131000 | 120000 130000 | 120000 130000 | 120000 130000 |
| 24 | | Total | 115524 | 132000 | 131000 | 130000 | 130000 | 130000 |
| 31 | | Non-financial Assets | | | | | | |
| 3112 | | Devices, Machinery and Equipment | | | | | | |
| | 402 | Devices, Machinery and Equipment | 53104 | 50000 | | | | 27000 |
| | | 001 Computers and accessories | 53104 | 50000 | 40000 | | | 27000 |
| | | Total | 53104 | 50000 | 40000 | 27000 | 27000 | 27000 |
| | | Total of Activity | 2073673 | 2189000 | 2011000 | 2059500 | 2077500 | 2099500 |
| | | Total of Program | 2073673 | 2189000 | 2011000 | 2059500 | 2077500 | 2099500 |
| | | | | 0000000 | | 00.0000 | | |
| | | Total of Chapter | 2851892 | 3030000 | 2797000 | 2856000 | 2894000 | 2930000 |